

Web-Based Subsidiary Files

To access the transmittal page click on the short reference.

For State and County Offices

SHORT REFERENCE

3-PL

UNITED STATES DEPARTMENT OF AGRICULTURE Farm Service Agency Washington, DC 20250

UNITED STATES DEPARTMENT OF AGRICULTURE

Farm Service Agency Washington, DC 20250

Web-Based Subsidiary Files	
3-PL	Amendment 18

Approved by: Deputy Administrator, Farm Programs

Amendment Transmittal

A Background

This amendment redacts changes made by Amendment 17. A new 3-PL revision will be issued for Web-Based Subsidiary Files for 2009 and Subsequent Years.

B Reasons for Amendment

Paragraph 3 has been amended to update CCC-770 Eligibility to CCC-770 ELIG 2002.

Subparagraph 21 B has been amended to remove reference to programs added in Amendment 17.

Subparagraph 22 D has been amended to remove eligibility values displayed for 2009.

Subparagraph 23 D has been amended to include an example of the screen tips found on the Subsidiary Eligibility Screen, Person Eligibility Section.

Subparagraph 23 F has been amended to clarify the shortcut key definitions on the Subsidiary Eligibility Screen.

Paragraph 25.5 has been amended to remove reference to "2008 and prior years".

Paragraph 25.6 has been removed.

Paragraph 26 has been amended to remove all reference to 2008 and 2009, Subsidiary Eligibility Screen, Actively Engaged Section.

Paragraph 28 has been amended to remove the availability of "permitted entity" determination information for 2008 and prior years.

Paragraph 31 has been amended to remove reference to "2008 and prior years".

6-16-09 Page 1

Amendment Transmittal (Continued)

B Reasons for Amendment (Continued)

Paragraph 31.5 has been removed.

Paragraph 33 has been amended to remove the availability of "gross revenue for NAP" determination information for 2008 and prior years.

Subparagraph 303 H has been amended to include a revised example of the Subsidiary Print Report.

Paragraph 305 has been amended to re-title and update the County Specific Combined Producer Report to the Combined Producer Report.

Paragraph 306 has been amended to:

- re-title and update Eligibility Report(s) to County Eligibility Report(s)
- remove the references to 2008 and prior years and 2009 and future years
- provide a revised list of the eligibility determinations/certifications that may be selected to generate a County Eligibility Report
- clarify what is available for prior and future years in web-based eligibility.

Subparagraph 351 D has been removed.

Exhibit 6 has been amended to revise downloading subsidiary eligibility data to System 36.

Amendment Transmittal (Continued)

	Page Control Chart	
TC	Text	Exhibit
1, 2	1-1 through 1-4	1, pages 1, 2
3	1-4.5, 1-4.6	6, pages 1, 2
	1-5 through 1-10	pages 5, 6
	3-1 through 3-8	
	3-15, 3-16	
	3-16.5, 3-16.8	
	3-17 through 3-20	
	3-20.5, 3-20.6	
	3-25 through 3-28	
	3-43 through 3-52	
	3-52.5 through 3-52.12 (remove)	
	3-53 through 3-56	
	7-7, 7-8	
	7-8.5, 7-8.6 (add)	
	7-11 through 7-41	
	7-42 (remove)	
	7-43 (remove)	
	8-1, 8-2 (remove)	
	8-3 (remove)	

Table of Contents

		Page No.
Part 1	General Information	
1	Purpose	1-1
2	Sources of Authority and Related Handbooks	1-2
3	CCC-770 ELIG 2002, Eligibility Checklist	1-4
4-10	(Reserved)	
Part 2	Web-Based Subsidiary System General Information	
11, 12	(WithdrawnAmend. 14)	
13	Get Change Alert Message System	2-1
14-20	(Reserved)	
Part 3	Producer Eligibility Information	
21	General Information	3-1
22	Web-Based System Eligibility Records	3-2
22.4	Recording County	3-4
22.5	Security	3-4.9
23	Accessing and Updating Eligibility File Records	3-4.12
24	Foreign Person Determination Information	3-8
25	Person Determination Information	3-12
25.5	Options to Populate Dates	3-16
25.6	(WithdrawnAmend.18)	
26	Actively Engaged Determination Information	3-16.7
27	Cash Rent Tenant Determination Information	3-21
28	Permitted Entity Determination Information	3-25
29	AD-1026 Certification Information	3-28
30	Conservation Compliance Determination Information	3-34
31	AGI Determination Information	3-43
31.5	(WithdrawnAmend. 18)	
32	Controlled Substance Determination Information	3-53
33	Gross Revenue for NAP Determination Information	3-55
34	Gross Revenue for Disaster Determination Information for 2004 and Prior Years	3-57
35	NAP Non-Compliance Determination Information	3-59
36	Delinquent Debt Determination Information	3-61
36.5	Socially Disadvantaged Farmer or Rancher	3-64
36.6	(Reserved)	
36.7	Beginning Farmer or Rancher	3-64.6
36.8	(Reserved)	
36.9	Limited Resource Farmer or Rancher	3-64.8
37	Information About "FCIC - including FCIC Fraud" Determination	3-64.11
38	FCI Determination Information	3-65
39-100	(Reserved)	

Part 4 (Reserved)

101-150 (Reserved)

Part 5 Web-Based Combined Producer System

Section 1	General Information	
151	Using the Web-Based Combined Producer System	5-1
152	Guidelines for Creating Combinations	5-2
153	Security Access to the Web-Based Combined Software	5-4
154-1	60 (Reserved)	
Section 2	Creating and Displaying Combined Producer Records	
161	Web-Based Combined System	5-11
162	Using the Web-Based Combined System	5-13
163	Creating Combinations	5-16
164	Combination Reasons	5-24
165-1	75 (Reserved)	
Section 3	Updating and Decombining Combined Producer Records	
176	Updating Combined Producer Records	5-37
176 177	Updating Combined Producer Records	5-37 5-38
177	Combined Producer Payment Limitation Allocation	5-38
177 178	Combined Producer Payment Limitation Allocation	5-38 5-39
177 178 179 180	Combined Producer Payment Limitation Allocation	5-38 5-39 5-49
177 178 179 180	Combined Producer Payment Limitation Allocation	5-38 5-39 5-49
177 178 179 180 181, 1	Combined Producer Payment Limitation Allocation	5-38 5-39 5-49 5-50
177 178 179 180 181, 1	Combined Producer Payment Limitation Allocation	5-38 5-39 5-49 5-50
177 178 179 180 181, 1 183 184	Combined Producer Payment Limitation Allocation	5-38 5-39 5-49 5-50 5-56 5-59
177 178 179 180 181, 1 183 184 185	Combined Producer Payment Limitation Allocation Updating the Combined Producer Payment Limitation Allocation Combined Producer Recording County Updating the Combined Producer Recording County 82 (Reserved) Direct Combination Detail Indirect Combination Detail Decombinations	5-38 5-39 5-49 5-50 5-50 5-59 5-62
177 178 179 180 181, 1 183 184 185 186	Combined Producer Payment Limitation Allocation Updating the Combined Producer Payment Limitation Allocation Combined Producer Recording County Updating the Combined Producer Recording County 82 (Reserved) Direct Combination Detail Indirect Combination Detail Decombinations Decombining Producers	5-38 5-39 5-49 5-50 5-56 5-59 5-62 5-63

Table of Contents (Continued)

		Page No
Part 6	(Reserved)	
201-3	00 (Reserved)	
Part 7	Reports	
301	Eligibility Report	7-1
302	(WithdrawnAmend. 3)	
303	Subsidiary Print Report	7-2
304	State Committee Eligibility Change Report	7-9
305	Combined Producer Report	7-1
306	County Eligibility Reports	7-14
307-3	• • • •	
Part 8	(WithdrawnAmend. 18)	
351	(WithdrawnAmend. 18)	
Exhibits		
1	Reports, Forms, Abbreviations, and Redelegations of Authority	
2	Definitions of Terms Used in This Handbook	
3	Menu and Screen Index	
4, 5	(Reserved)	
6	Downloading Subsidiary Eligibility Data to the System 36	

Part 1 General Information

1 Purpose

A Handbook Purpose

- *--This handbook provides instructions for Web-Based Subsidiary Applications for 2008 and prior years. Subsidiary files are used to assist State and County Offices in recording:--*
 - COC "person" determination information
 - information pertaining to producer payment eligibility
 - member information for joint operations and entities.

B Purpose of Subsidiary Files

Information recorded in the subsidiary files is used by various processes, especially automated payment processes, to determine whether applicants are eligible for program benefits and the amount of the program benefit that can be issued.

2 Sources of Authority and Related Handbooks

A Sources of Authority

See 1-PL, paragraph 3 for additional information on the legislative history of payment limitation and payment eligibility provisions.

B Authority for Payment Limitation and Eligibility Provisions

Authority for payment limitation and payment eligibility provisions is in Food Security Act of 1985, Sections 1001, 1001A, 1001B, and 1001C, as amended.

C Authority for HELC and WC Provisions

Authority for HELC and WC provisions is in the Food Security Act of 1985, as amended by:

- Pub. L. 101-28
- Food, Agriculture, Conservation, and Trade Act of 1990
- Federal Agriculture Improvement and Reform Act of 1996.

D Authority for Controlled Substance Violations

Authority for controlled substance violations is provided by Food Security Act of 1985, Section 1764, 99 Stat. 1354, 1652 (21 U.S.C. 881a), as amended.

2 Sources of Authority and Related Handbooks (Continued)

E FSA Handbooks

This table includes FSA handbooks related to subsidiary file applications.

Handbook	Purpose
1-PL	Provides:
	• instructions and uniform methods for State and County Offices to determine:
	• "persons" for payment limitation purposes
	payment eligibility for each producer
	•*combination policy*
2-PL	Provides instructions for accessing and updating subsidiary files on System 36. Subsidiary files are used to assist State and County Offices with:
	• recording "person" information for payment limitation purposes
	recording payment eligibility information
	enforcing eligibility and "person" determinations when issuing program payments through automated systems
	•*combining producers in 2005 and 2006*
1-CM	Information for:
	 recording and updating name and address information in SCIMS controlled substance violations FCI linkage requirements.
6-CP	Provides instructions and procedure for administering the highly erodible and wetland conservation provisions.
Applicable	Provides information on how data is used in the subsidiary files to determine
program handbooks	producer eligibility and the application of payment limitation provisions.

3 CCC-770 ELIG 2002, Eligibility Checklist

A Background

County Offices have come under close scrutiny because of audits and reviews:

- performed externally by Price-Waterhouse
- done internally by CORP checking improper payments.

The National Office was mandated to assemble a checklist to assist County Offices in entering determinations into the web-based Subsidiary System. This checklist is CCC-770 ELIG 2002.

B CCC-770 ELIG 2002 Information

CCC-770 ELIG 2002 does not supersede or replace procedure. County Offices should:

- use CCC-770 ELIG 2002 as a reminder of the most frequent errors in determinations and certifications when dataloading the web-based Subsidiary System
- recognize that the questions asked on CCC-770 ELIG 2002 are very general in nature and may not address every conceivable situation as it pertains to eligibility.

3 *--CCC-770 ELIG 2002, Eligibility Checklist (Continued)

C Completing CCC-770 ELIG 2002

CCC-770 ELIG 2002 must be completed for every producer who requests a payment or members of entities who are required to meet payment eligibility provisions. If the web-based Subsidiary System is updated, CCC-770 ELIG 2002 shall be on file for the identification number that was updated.

* * *

Notes: Members of joint operations or entities who have no other farming interest are not required to have a separate CCC-770 ELIG 2002. For joint operations or entities that have members that have no other farming interest, County Offices shall do either of the following:

- enter the name of **each** member of the joint operation or entity in CCC-770 ELIG 2002, item 15
- print the AGI Entity/Member Report:
 - and attach to CCC-770 ELIG 2002
 - from the Subsidiary Main Menu MAD000 by:
 - entering "11", "Adjusted Gross Income"
 - entering "2", "Print Entity/Member Report".

Beside each member that does not have any other farming interest, ENTER:

- "Yes" if:
 - CCC-526 has been completed in its entirety
 - CCC-526 has been signed by an authorized individual
 - the correct date/certification has been entered into the web-based Eligibility System, Adjusted Gross Income Section
- "No" if CCC-526 has:
 - **not** been completed in its entirety
 - been signed by an authorized individual
 - **not** had the correct date/certification entered into the web-based Eligibility System, Adjusted Gross Income Section.

If any member is an embedded entity or joint operation, each embedded member **must** be entered in CCC-770 ELIG 2002, item 15.--*

3 *--CCC-770 ELIG 2002, Eligibility Checklist (Continued)

C Completing CCC-770 ELIG 2002 (Continued)

CCC-770 ELIG 2002:--*

- shall be completed every time a new determination or certification is recorded for a producer in 1 of the following fields:
 - "Person/Actively Engaged"
 - "Cash Rent Tenant"
 - "AD-1026"
 - "Adjusted Gross Income"
 - "Gross Revenue for NAP"

Note: If only 1 of these fields has a determination or certification updated, then no entry *--is required in the other fields on CCC-770 ELIG 2002.--*

Example: A producer files documentation that requires a new person determination, actively engaged determination, and cash rent tenant rule determination. After the determinations are made and entered into the web-based Subsidiary System, an FSA employee is only required *--to complete CCC-770 ELIG 2002, items 7a, 7b, 8a, and 8b. All other items should be left blank. Enter any remarks in item 15 to clarify.

- shall be completed by the recording county
- shall be maintained in the recording county only
- is mandatory
- is **not** required for:
 - 2005 and 2006 counter-cyclical payments
 - producers who are NRCS customers only.

--Note: CCC-770 ELIG 2002, developed by the National Office, is the required checklist for eligibility. County Offices may supplement CCC-770 ELIG 2002 with additional checklists if approved by the STO.--

County Offices:

- are not required to enter the date in any eligibility certification/determination field for 2006 or prior years when the only reason to add this date is for spot-checking procedure
 --in this handbook and/or completing CCC-770 ELIG 2002--
- shall continue to update all fields for years 2007 and forward.

3 *--CCC-770 ELIG 2002, Eligibility Checklist (Continued)--*

D CED Spot Checks

CED or their designated representative:

- shall use the State Committee Eligibility Change Report to randomly select spot checks of the updated determination or certification changes
- shall spot check, at a minimum, the following every FY quarter in each Service Center:
- •*--five CCC-770 ELIG 2002's if 10 or less CCC-770 ELIG 2002's have been completed
 - ten CCC-770 ELIG 2002's if 11 through 1,000 CCC-770 ELIG 2002's have been completed
 - twenty CCC-770 ELIG 2002's if more than 1,000 CCC-770 ELIG 2002's have been completed
- shall spot check every STC's, COC's, and/or employee's CCC-770 ELIG 2002

Note: Spot checks of STC, COC, and/or employee are in addition to the 5, 10, or 20 selected in this subparagraph.

- shall check the "Concur" or "Do Not Concur" box, item 13A for the randomly selected determination or certification changes
- shall sign and date CCC-770 ELIG 2002, items 13B and 13C
- shall report to COC and the STC representative any CCC-770 ELIG 2002 that is checked "Do Not Concur"
- are not required to spot check every CCC-770 ELIG 2002 completed in their county.--*

3 *--CCC-770 ELIG 2002, Eligibility Checklist (Continued)--*

E STC or Designee Spot Checks

STC or their designee shall:

- •*--select a minimum of twenty CCC-770 ELIG 2002's to spot check per year
- select a combination of CCC-770 ELIG 2002's that were:
 - spot checked by CED
 - randomly selected, not previously reviewed by CED
- spot check all FSA employee CCC-770 ELIG 2002's

Note: These spot checks are in addition to the minimum of 20.

- check the "Concur" or "Do Not Concur" box, item 14A for the selected determination or certification changes
- sign and date CCC-770 ELIG 2002, items 14B and 14C
- submit the results of the spot checks to SED if there are apparent internal control deficiencies

Note: SED's may require additional spot check reviews at their discretion provided SED determines there are apparent internal control deficiencies.

spot check additional CCC-770 ELIG 2002 checklists, if required by SED.

F National Report

SED shall submit the National Report in the format provided by the National Office no later than October 31 each year. The report will be completed as a State summary of CCC-770 ELIG 2002's completed within the State.--*

3 *--CCC-770 ELIG 2002, Eligibility Checklist (Continued)

G CCC-770 ELIG 2002 Instructions

Use the following instructions to complete CCC-770 ELIG 2002.--*

Item	Instructions
1	Insert the name of the producer. If this producer is a joint operation that has members
	with no other farming interest or an entity that has members with no other farming
	interest, then the preparer shall list all members, including embedded, of the joint
	operation or entity in item 15. This will serve as CCC-770 ELIG 2002 for
	those members with no other farming interest.
2	Insert the last 4 digits of the producer's ID number.
3	Insert the applicable State name.
4	*Insert the County Office name that is completing CCC-770 ELIG 2002*
5	Insert the applicable subsidiary year (FY).
6	Answer question either "Yes" or "No". If "Yes", then items 7 through 11 must be
	completed and then signed by a preparer in item 12. If "No", then
	CCC-770 ELIG 2002 must be completed by the recording county. Requests for CCC-770 ELIG 2002 should be documented on CCC-527, Part C
7 a	Answer questions relating to person and actively engaged determinations. If "Yes"
/ a	cannot be answered, then "No" should be checked. * * *
7 b	Answer "Yes" or "No" relating to the completion of entries into the web-based
	Subsidiary System.
8	Answer questions relating to cash rent tenant. If "Yes" cannot be answered, then
	"No" should be checked. * * *
8 b	Answer "Yes" or "No" relating to the completion of entries into the web-based
	Subsidiary System.
9 a	Answer questions relating to AD-1026. If "Yes" cannot be answered to all
	3 questions, then "No" should be checked. * * *
9 b	Answer "Yes" or "No" relating to the completion of entries into the web-based
	Subsidiary System.
10a	Answer questions relating to Adjusted Gross Income. If "Yes" cannot be answered,
101	then "No" should be checked. * * *
10 b	Answer "Yes" or "No" relating to the completion of entries into the web-based
	Subsidiary System.

G CCC-770 ELIG 2002 Instructions (Continued)--*

Item	Instructions
11 a	Answer questions about Gross Revenue for NAP, if applicable. If "Yes" cannot
	be answered to both questions, then "No" should be checked. * * *
11 b	Answer "Yes" or "No", about completing entries into the web-based Subsidiary
	System.
12A	Any County Office employee who initials in items 7 through 11 shall sign as
	preparer. By signing as preparer, this does not indicate that an employee
	checked items 7 through 11; only that this employee completed an item. ***
12B	The County Office employee who signs in item 12A shall date this item with the
	current date.
13A	When applicable, CED or designated representative shall indicate whether or not
	they concur with how items 7 through 11 were completed. See subparagraph D
	for CED spot check procedure.
13B	CED or designated representative who completed item 13A shall sign in this item.
13C	CED or designated representative who signed item 13B shall date this item with
	the current date.
14A	When applicable, DD shall indicate whether or not they concur with how items
	7 through 11 were completed. See subparagraph E for STC spot check
	procedure.
14B	DD who completed item 14A shall sign in this item.
14C	DD who signed item 14B shall date this item with the current date.
15	For producers who are joint operations or entities and have members that do not
	have any other farming interest, enter the name of each member of the joint
	operation or entity. Beside each member with no other farming interest, ENTER
	"Yes" or "No" to the answers in items 10 a and 10 b. If the member with no other
	farming interest has a "Yes" beside their name, then consider that member's
	CCC-770 ELIG 2002 complete

Note: * * * A situation may arise when the preparer or the spot checker of

^{*--}CCC-770 ELIG 2002 deem that a question is not relevant to the particular program that needs the web-based Eligibility System to be updated. In those situations, an answer of "NA" would represent a "Not Applicable" response.--*

3 *--CCC-770 ELIG 2002, Eligibility Checklist (Continued)

H Example of CCC-770 ELIG 2002

The following is an example of CCC-770 ELIG 2002.

	RTMENT OF AGRICULTURE	1. Producer Name	2. ID	2. ID Number (Last 4 Digits)		
(06-18-09)	Commodity Credit Corporation					
ELIGIBILITY CHECKLIST - 2002 Farm Bill		3. State Name 4. Co		ounty Office Name		
		5. Subsidiary Year				
Office Staff Actions:		Applicable Handbooks	YES	NO	N/A	
6. Does this office serve as the recording cou	inty for this producer?					
If "YES", complete Items 7 through 11 and Item 12. If "NO", and determinations have the recording county using a CCC-527.		3-PL, paragraph 22.4 and 2-PL, paragraph 107				
7. Person/Actively Engaged Determination		1-PL,				
 Have the applicable CCC-502 (A, B, C and/or CCC-501B, and CCC-503A be and signed by an authorized individua 	en completed in their entirety I?	Part 2, Section 6, and Part 4				
b. Have the correct determinations been engaged and person determination see eligibility system?		3-PL, paragraphs 25 and 26				
 Cash Rent Tenant Rule Determination Has the County Committee determine rent tenant rule on the CCC-503A and cropland factor if necessary? 		1-PL, paragraph 172 and subparagraph 394D				
b. Has the correct information been load section of the web based eligibility sys		3-PL, paragraph 27				
9. AD-1026 Certification		6-CP.				
Have AD-1026s been completed in th applicant and all affiliates with farming been signed by an authorized individu has "None" been entered in Item 8?	interests? Have all AD-1026s al? If there are no affiliates,	paragraphs 401, 402 and subparagraph 429C				
 b. Has the correct certification been enter section of the web based subsidiary fit 		3-PL, paragraph 29				
10. Adjusted Gross Income Certification						
Has the CCC-526 been completed in authorized individual?	ts entirety and signed by an	1-PL, Part 6.5				
Notes: • For entities, a CCC-526 must be re	ceived to reach the individual	·				
level.						
 FSA-211s executed after March 18 "All Actions" or specifically allow executed as a second of the seco	ecution of "AGI Certification".					
 b. Has the correct certification been enter Gross Income section of the web base 		3-PL, paragraph 31				
 Gross Revenue for NAP Certification a. Has the CCC-441 Income been comp 	eted in its entirety and signed	1-NAP, paragraph 33				
by an authorized representative? b. Has the correct information been ente	red into the Gross Revenue for	3 DL may				
NAP section of the web based eligibili		3-PL, paragraph 33				
Certification 12A. Signature of Preparer(s)	12B. Date (MM-DD-YYYY)	12A. Signature of Preparer(s)		12B Date /	MM-DD-YYYY)	
12A. Signature or Freparer(s)	12B. Date (WWI-DD-1111)	12A. Signature or Freparer(s)		12B. Date (N	(IVI-DD-TTTT)	
13A. I concur/do not concur the abov	e items have been verified	and updated. Cond	our	Do Not	Concur	
13B. CED Signature for Spotcheck				13C. Date (MM		
- ,				•	,	
14A. I concur/do not concur the abov	e items have been verified	and updated.	our	Do Not	Concur	
14B. DD Signature for Spotcheck				14C. Date (MM	I-DD-YYYY)	
e U.S. Department of Agriculture (USDA) prohibits discrimination in all its	programs and activities on the basis of race, color,	national origin, age, disability, and where applicable, sex, blic assistance program. (Not all prohibited bases apply to at (202) 720-2600 (voice and TDD). To file a complaint of	marital status, fam	ilial status, parental status	, religion, sexual	

3 *--CCC-770 ELIG 2002, Eligibility Checklist (Continued)

H Example of CCC-770 ELIG 2002 (Continued)

CCC-770 ELIG 2002 (06-18-09) Page 2	
15. Remarks:	

4-10 (Reserved)

Part 2 Web-Based Subsidiary System General Information

11, 12 (Withdrawn--Amend. 14)

13 Get Change Alert Message System

A Change Alert Messages

A change alert message is generated by the web-based system to notify affected County Offices of changes for a producer. A change alert message can be viewed by clicking the "Get Change Alert" button appearing on the left side in the blue portion of the main screen.

At this time, change alert messages only notify County Offices of recording county changes. When new processes are added to the subsidiary system, then it is anticipated that more change alert messages will be added.

B Viewing Change Alert Messages

A message will be generated and sent to affected County Offices when a change to a recording county is made. An icon will be displayed when a new message is received. The icon will continue to be displayed until the message is read by the County Office.

Each county to which the producer is linked in SCIMS will receive this change alert message, to notify all users of this recording county change. The only county that can change a recording county is the recording county. If the change is not correct, then the new recording county must make the correction.

After a change alert message is read it will remain in the lists of alerts for 30 calendar days. During the 30 calendar day period the message can be accessed and read as many times as necessary. After the 30 calendar day period the message will automatically disappear.

C Change Alert Report

At this time there is no change alert report, however users can print the report by accessing the "Print" option from the "File" menu option at the top of the web page.

D Deletion of Change Alert

Users do not have the capability to delete change alert messages. Messages will automatically be removed 30 calendar days after the message was generated.

14–20 (**Reserved**)

		·

Part 3 Producer Eligibility Information

21 General Information

A Introduction

This part provides information and procedure for accessing and updating the web-based Eligibility System.

B Purpose of the Data in the Eligibility System

The eligibility system is designed to record information needed to ensure that only producers who comply with applicable program provisions receive USDA program benefits. Therefore, it is critical that information in the eligibility system be updated properly. Data in the eligibility system is used to determine producer program benefit eligibility for, but not limited to, the following programs:

- ad-hoc disaster programs
- ***
- CRP
- DCP
- ***
- NAP
- price support loans and LDP's
- ***
- •*--farm loans.--*

A Introduction

In the web-based system, an eligibility record is created for each customer recorded in SCIMS that is also linked to at least 1 FSA County Office. Like SCIMS, only 1 eligibility record will exist for each customer in the new web-based environment.

B Migrating Current Eligibility Records to the Web-Based System

Current eligibility data from the legacy system will be migrated to the new system for each eligibility determination. When the new web-based Eligibility System is deployed, eligibility records will be created and updated according to this table.

Note: See each applicable paragraph for information on how the existing eligibility values are migrated to the web-based system.

IF the SCIMS customer	THEN
has an eligibility record in only	data from that county will be migrated to the new web-based
1 county	system for:
	• current year (2005)
	• 6 previous years.
has an eligibility record in more	data from all counties will be compared to determine what values
than 1 county	should be migrated to the new web-based system for:
	• current year (2005)
	• 6 previous years.
does not have an existing	an eligibility record will be created for the customer with default
eligibility record but the	values applicable for each determination for:
customer is linked to at least	
1 FSA County Office	• current year (2005)
	6 previous years.

C Creating Eligibility Records for New FSA Customers After Migration

Eligibility records will be created with default values for new FSA customers when the required name and address information is updated in SCIMS. This process occurs automatically when "Submit" is clicked and the record information is updated in SCIMS.

Note: An eligibility record will not be created unless the customer is linked to at least 1 FSA County Office.

See each applicable paragraph for information on the default values for each eligibility determination.

Web-Based System Eligibility Records (Continued)

D Availability of Subsidiary Eligibility Data

Under System 36, space and storage were a major problem and allowed for 5 years to be displayed but only 3 years to be accessible. This factor was a problem in the past, because new programs, which started 3 or 4 years after the current year, needed to access and update records.

In the new system, space and storage are not a problem. As many years as necessary can be saved.

The following table is a guide to show the eligibility value and the years to be displayed. As new programs are announced, they will be added to the system.
*--

Description	2008	2007	2006	2005	2004	2003	2002	2001	2000	1999
Foreign Person	X	X	X	X	X	X	X	X	X	X
Person Eligibility	X	X	X	X	X	X	X	X	X	X
Actively Engaged	X	X	X	X	X	X	X	X	X	X
Suspended Producer	X	X	X	X	X	X	X	X	X	X
Cash Rent Tenant and Cropland Factor	X	X	X	X	X	X	X	X	X	X
Permitted Entity	X	X	X	X	X	X	X	X	X	X
AD-1026	X	X	X	X	X	X	X	X	X	X
Conservation Compliance	X	X	X	X	X	X	X	X	X	X
Adjusted Gross Income	X	X	X	X	X	X				
Controlled Substance	X	X	X	X	X	X	X	X	X	X
Gross Revenue for NAP	X	X	X	X	X	X	X	X		
Gross Revenue for Disaster					X	X	X	X	X	X
NAP Non-Compliance	X	X	X	X	X	X	X	X		
Delinquent Debt	X	X	X	X	X	X	X	X	X	X
Socially Disadvantaged Farmer or										
Rancher:										
• includes Ethnic, Racial and Gender	X									
• includes Ethnic and Racial but not	37									
Gender.	X									
Beginning Farmer or Rancher	X									
Limited Resource Farmer or Rancher	X									
Fraud – Including FCIC Fraud					X	X				
FCI	X	X	X	X	X	X	X	X	X	X

E BIA ID Number 52-1176810

An eligibility record will not be created for BIA ID number 52-1176810. Indians represented by BIA are the producers requesting program benefits, and as such, eligibility records should be created and updated for the Indian represented by BIA, not BIA. BIA does not actually own land or participate in FSA programs. Therefore, there is no reason to create and update eligibility data for BIA.

F Downloading Eligibility Data to System 36

Eligibility data must be downloaded to System 36 to process program benefits. See Exhibit 6 for information on how data is downloaded from the web-based application.

*--22.4 Recording County

A Introduction

Every producer recorded in SCIMS will have an eligibility record and recording county. This is important because only the recording county will have the ability to update subsidiary customer records. However, there will be an option that will allow the recording county to be changed. When the recording county gives up their responsibility they will lose the right to update that producer record.

Regardless of how the recording county is established, once it is established, only the existing recording county can request a change to assign another county as the recording county.

B Migrating the Recording County

During migration eligibility information is being created from SCIMS for every customer who has a link to an FSA county. After the eligibility information is created a recording county will be determined using the following.

IF an FSA customer has	AND	AND legacy eligibility	THEN
multiple FSA county links in SCIMS	legacy multi-county file contains control county that is 1 of the FSA counties SCIMS has a link with	has the FSA county that legacy multi- county file shows as control-county does not have the same FSA county that legacy multi-county file shows as control- county	control county from legacy multi-county file is the recording county for eligibility. the ZIP code process will be used to determine recording county.
	legacy multi-county file control county is not one SCIMS has a link with	has same FSA counties that SCIMS has links with	
one FSA county link in SCIMS	does not need to look at legacy multi-county file	has same FSA county as SCIMS link	recording county is the FSA county link.
		does not have same FSA county as SCIMS link	

--*

C Recording County for New FSA Customers

When a new FSA customer is entered in SCIMS, the system must establish a recording county. A new FSA customer is someone added to SCIMS for the 1st time, and linked to a county at that time. The linked county will be the recording county. If a new FSA customer is linked to 2 counties at the same time, the system will use the ZIP Code process to assign the recording county.

IF	AND is linked to	THEN
a new FSA	a county in SCIMS	that county is assigned as the recording
customer is added		county.
to SCIMS	2 or more counties at the	the ZIP code process is used to assign
	same time in SCIMS	the recording county.

Note: If, after migration, a subsidiary customer has a recording county, then adds links or attaches to other counties, the existing recording county will remain the recording county.

D Changing Recording County

Change a recording county according to the following.

Step	Action		Result
1	Recording county calls up the Recording	A list of all the counties the producer is	
	County Screen, which lists all the counties		to will be displayed with the
	the producer is currently "linked to".	recordi	ing county highlighted.
2	Click on the new recording county to change	The ne	w recording county will be
	the recording county.	highlig	thted.
3	Select the update function.		llowing message will be displayed, "Is e new recording county? Yes or No".
4	Answer either "Yes" or "No".	IF THEN the system will	
		yes	automatically update the new county as the recording county.
		no	return to start and wait for action. Go to step 1.
5	Whenever a recording county change is completed, the system will generate a message to be sent out to all the producer's	The following message will be displayed to all counties on the County Message Log.	
	counties on the County Message Log. The notification of an existing message will be displayed on each county's system the message is read.	Message: "Producer's name, SS# and type, Recording County has changed from ST CTYA to ST CTYB ondate"	

Note: Only the recording county can make a change. Only 1 county can be selected as the new recording county. A CMA county is ineligible to be the recording county.--*

E ZIP Code Process

When all other methods fail, the system will use the ZIP code process to assign an FSA customer a recording county according to the following.

Step	Action	Results
1	From the FSA producer's home address ZIP	Arrange the results in ascending
	code subtract individually each County Office	order.
	ZIP code with a link to the FSA customer.	
2	Find the result with the smallest difference	This County Office is the
	between ZIP codes.	recording county.
3	If 2 County Offices have the same result, then	
	find the County Office ZIP code with the lowest	
	numerical ZIP code.	

Only 1 county can be assigned as the recording county. A CMA county is ineligible to be the recording county.

F Error Messages

The following error messages will be displayed if the user does not enter a valid recording county data.

IF the user is	THEN the following message will be displayed
making a change and is the current	"This is the current recording county."
recording county	
trying to highlight 2 or more	"Only 1 county can be recording county."
counties	
a nonrecording county trying to	"Only the recording county can make this change."
make a change	

__*

22.5 Security

A Overview

- *--In the new system, security is a major issue. Only very limited access to the system is granted because the data in the FSA subsidiary file is very sensitive. This is an attempt to--* prevent the release or reading of this sensitive data. Security will determine who:
 - can make updates to records
 - has view-only authority
 - has no access at all.

B Security Set Up

All levels within the FSA organization are required to set up security accounts for employees who are to have access to FSA records on the new system. When establishing these security accounts, the level of authority to access data must be considered. The following are the levels of security in the new system:

- full access to update records
- view-only authority
- no access at all.

C System Security

In the new system, the security level is verified at the time of signing on the system.

--When a user signs on the new system, security checks the authenticity of the user. When authenticity has been verified, then the security process sends back a code as to the controlled membership group that particular user has been assigned. That code then controls the user's access only to their level of security until they sign off.--

The security application process provides service access by user group. Currently, the following groups have been identified for access control:

- those not allowed any access
- those allowed view-only access
- those that are allowed general update access, if they are the recording county
- those that are allowed general update access, if their State contains the recording county
- those with special update access privilege
- system administrator
- persons with authority to initiate rollover and data migrations.

The system is capable of handling more groups as the need arises.

22.5 Security (Continued)

D Determining User Update Capability

* * * Only FSA personnel who are in the recording county for that producer can change and modify the data. In other words, recording county FSA users have full "update" capability. All non-recording county FSA personnel will have "view-only" capability.

At the State Office level, selected personnel will have update capability only for those producers whose recording county is in that State. National Office level personnel will have restricted update capability of the Fraud – Including FCIC Fraud records.

E Determining View-Only Update Capability

All FSA and NRCS personnel will have view-only capability. The system will have to authenticate the user as FSA or NRCS personnel.

F Denied Access

At this time, all other persons will be denied both "update" and "view-only" capability. The security system built in the new system is flexible, because other groups may be added to the list of users in the future.

G User Update Restriction by Level

For control purposes, each level of users will be restricted in their update capability. At the:

- County Office level, their authority will be to update records for all producers for whom they are the recording county
- •*--State Office level, select personnel will have the authority to update any producer--* whose recording county is in their State
- National Office level, select personnel will have the authority to update any producer record for Fraud – Including FCIC Fraud and all personnel will have "view-only" capability.

22.5 Security (Continued)

H Security Accessibility Table

The following is a summary of the approved users that security will check before allowing access.

Group	User	Access Capability		
FSA	Recording county personnel.	Update		
	Nonrecording county personnel.	View-Only		
	State Office personnel.	*View-Only		
		Note: Select employees may be granted permissions to update any producer whose recording county is in the State.		
	National Office personnel.	View-Only		
		Note: Select employees may be granted permissions to update any producer nationwide and have the capability to update Fraud – Including FCIC Fraud flag*		
	Kansas City computer personnel.	View-Only		
NRCS	All personnel.	View-Only		
Others	CMA employees.	View-Only (future)		
All	All non-FSA and nongovernment.	Denied		

23 Accessing and Updating Eligibility File Records

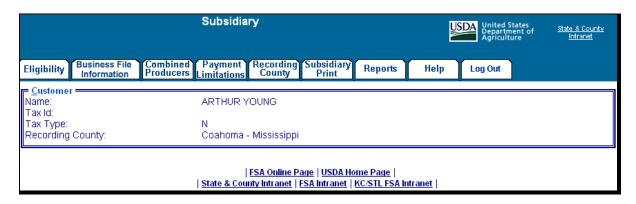
A Accessing the Subsidiary Eligibility System

Access producer's eligibility records according to the following.

Step	Action
1	Access the subsidiary web-based application by either of the following methods:
	• ENTER " https://indianocean.sc.egov.usda.gov/Subsidiary ", PRESS "Enter"
	• from the FSA Intranet, FSA Applications Screen, CLICK "Subsidiary".
2	CLICK "Customer Search" to access the SCIMS search page.
3	Select a SCIMS customer by entering either of the following and clicking
	"Search":
	tax ID number and ID type
	• customer name.
4	At the top of the Subsidiary Screen, CLICK "Eligibility".

B Example of Subsidiary Screen

The following is an example of the Subsidiary Screen.



23 Accessing and Updating Eligibility File Records (Continued)

C Viewing and/or Updating Eligibility

Any FSA employee can view data in the subsidiary eligibility system. However, only the following designated users have the authority to update subsidiary eligibility data:

- FSA County Office employees associated with the producer's recording county
- FSA State Office employees in which the producer's recording county is associated with a County Office in their State
- •*--National Office employees have update responsibility for Fraud Including FCIC--* Fraud determinations.

The following describes the process for updating data in the subsidiary eligibility system.

Note: See paragraphs 24 through 38 for additional information pertaining to each type of eligibility determination.

Step		Action				
1	Update the applicable eligibility	ty information and CLICK "Submit" at the bottom of the screen.				
	If the updated data:	If the updated data:				
	• passes the applicable valid	dations for the eligibility information being updated, proceed to step 2				
		le validations, then an informational message will be displayed at the paragraphs 24 through 38 for additional information on applicable				
2	1 0	displayed that summarizes the changes that have been submitted for on is displayed along with the new information so a comparison can ta being updated is correct.				
	IF the user wants to	THEN CLICK				
	accept the changes and continue with the update	"Accept".				
	process	The data will be updated to the eligibility database and the message; "This Customer was successfully updated." will be displayed at the top of the Producer's Eligibility Screen.				
	make additional changes for	"Revise".				
	the selected producer or	The Fligibility Course will be undisaloued for the calcuted and duran				
	revise the changes that have been made	The Eligibility Screen will be redisplayed for the selected producer with the changes that were previously selected so additional modifications can be recorded.				
	Note: Changes are not updated to the eligibility database until the "Accept" button is clicked on the Confirmation Screen.					
	cancel the process and exit without saving the changes	"Cancel".				
		The modified data will not be written to the eligibility database and the Eligibility Screen will be redisplayed for the selected producer.				

D Screen Tips

The Subsidiary Eligibility Screen uses short definitions for each applicable determination. For example, "Actively Engaged" designates the producer has been determined to be "actively engaged in farming".

Each field on the Subsidiary Eligibility Screen includes "screen tip" information that further defines the applicable option and/or information that should be recorded in the field. The screen tip:

- can be accessed by placing the mouse over the applicable option
- will be displayed for approximately 5 seconds.

*--The following are examples of screen tips used on the Subsidiary Eligibility Screen, "Person Eligibility" Section.

Option/Field	Screen Tip
COC Determination	Producer has filed all documentation and COC has completed applicable
Completed	determinations.
Not Filed	Producer has not filed the required documentation for a person
	determination.
Awaiting	Producer has filed all the documentation required for a person
Determination	determination; however, the COC determination has not been
	completed.
Awaiting Revision	Producer has filed all the documentation required for a revised person
	determination, however, the COC determination has not been
	completed.

___*

E Date Format

All of the following formats will be acceptable date entries in the web-based Eligibility System for all years:

• "mmddyyyy"

Example: "02012008" where" 02" represents the month, "01" represents the day of the month, and "2008" represents the year.

"mm/dd/yyyy"

Example: "02/01/2008" where "02" represents the month, "0"1 represents the day of the month, and "2008" represents the year.

• "mmddyy"

Example: "020108" where "02" represents the month, "01" represents the day of the month, and "08" represents the year.

23 Accessing and Updating Eligibility File Records (Continued)

E Date Format (Continued)

If data is not entered in 1 of these 3 formats or an invalid date is entered, a validation message will be displayed. After a valid date is entered, the field will automatically update to the "mm/dd/yyyy" format.

Note: Users may also click the arrow beside the date field to display a drop-down calendar for date selection.

Important: Future payment processes will use the dates entered in eligibility to process payments and calculate prompt payment interest, if applicable. Therefore it is **imperative** the correct date is entered in the date fields.

F Quick Access or Shortcut Keys

Quick access or shortcut keys have been created for those users that prefer to move through the Eligibility Screen using the keyboard instead of the mouse. These keys allow the user to "jump" directly to a specific section of the Subsidiary Eligibility Screen by pressing the "Alt" key plus another designated key.

The following defines the shortcut keys available on Subsidiary Eligibility Screen.

Section	Quick Access/Shortcut Key
Actively Engaged	Alt – A
AD-1026	Alt – 1
Adjusted Gross Income	Alt – J
Cash Rent Tenant and Cropland Factor	Alt – H
Conservation Compliance	Alt – V
Controlled Substance	Alt – B
Customer	Alt – C
Delinquent Debt	Alt – Q
FCI	Alt – I
Fraud - Including FCIC Fraud	Alt – U
Foreign Person	Alt - M
Gross Revenue for Disaster	Alt – O
Gross Revenue for NAP	Alt – G
NAP Non-Compliance	Alt - N
Permitted Entity	Alt – E
Person Eligibility	Alt – P
Socially Disadvantaged Farmer or Rancher	Alt – D
Limited Resource Farmer or Rancher	Alt – L
Beginning Farmer or Rancher	Alt – F
Reset	Alt – R
Submit	Alt – S

___>

Permitted Entity

Person Bigibility

24 Foreign Person Determination Information

Adjusted Gross Income

Conservation Compliance

Cash Rent Tenant

A Introduction

Data in the Subsidiary Eligibility Screen, Foreign Person Section is used to determine producer eligibility based on the foreign person provisions. See 1-PL, subparagraph 16 B for a list of program benefits covered by foreign person provisions.

B Example of Subsidiary Eligibility, Screen Foreign Person Section

Following is an example of the Foreign Person Section.



Federal Crop Insurance

Federal Crop Insurance Corporation Fraud

24 Foreign Person Determination Information (Continued)

C Fields Applicable to Foreign Person Determinations

Foreign person provisions do not apply to producers that meet the following conditions:

- individuals that are United States citizens
- individuals that are legal resident aliens
- businesses that originate in the United States.

As a result, the foreign person section will only be displayed on the eligibility determination web page if both of the following conditions are met:

- citizenship or originating country in SCIMS is anything other than "United States"
- resident alien indicator in SCIMS is "No" or "Unknown".

Based on the data in SCIMS, the foreign person section will be displayed for applicable producers. If the foreign person section is not displayed for the applicable producer, then it is assumed that the foreign person provisions have been met. Therefore, it is imperative that County Offices shall ensure the citizenship country, originating country, and resident alien data is recorded accurately in SCIMS.

This table lists the options applicable to the "COC Determination" field applicable to foreign person determinations.

Option	Explanation
Yes	Producer has filed the required documentation and COC has determined that the producer meets the foreign person provisions by providing land, capital, and active personal labor.
No	COC has determined the producer does not meet the foreign person provisions because the producer is not providing land, capital, and active personal labor.
Pending	COC has not made a foreign person determination for either of the following reasons. • Producer has not filed the documentation necessary for a foreign person determination.
	Producer has filed the required documentation however COC has not completed their determination.

24 Foreign Person Determination Information (Continued)

D Error Messages

Users are required to select 1 of the displayed options as the "COC Determination". However, the "COC Determination" will initially be set either through the migration process or as a default value and users cannot de-select those options without selecting another option. Therefore, since an option is always selected, there are no error messages applicable to the foreign person determination information.

E Field Default Values

When new eligibility records are created, the foreign person "COC Determination" is defaulted according to this table.

IF the SCIMS customer's	AND the SCIMS customer's "Resident Alien" flag is	THEN
"Citizenship Country" is "United States" or "Unknown"		foreign person provisions do not apply to the producer.
"Citizenship Country" is anything other than "United	"Yes"	foreign person provisions do not apply to the producer.
States" or "Unknown"	"No" "Unknown or N/A"	the COC determination is defaulted to "Pending" indicating that COC has not made a foreign person determination.
"Originating Country" is "United States" or "Unknown"		foreign person provisions do not apply to the producer.
"Originating Country" is anything other than "United States" or "Unknown"		the COC determination is defaulted to "Pending" indicating that COC has not made a foreign person determination.

24 Foreign Person Determination Information (Continued)

F Migrating Eligibility Data From the Legacy System

Foreign person "COC Determination" will be migrated:

- from the actively engaged data residing on the KC-ADC mainframe
- from the producer's control county record only for the applicable year
- for the current year and previous 6 years
- only for producers that are defined as foreign persons based on the data recorded in SCIMS.

The following describes how the data is migrated to the foreign person "COC Determination" in the web-based system.

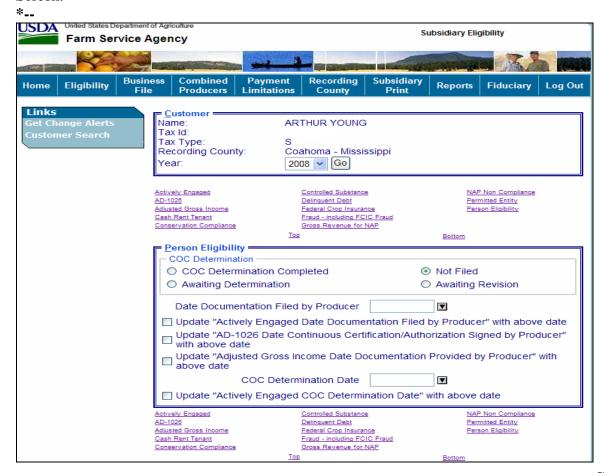
IF the "actively engaged" flag in the producer's control county record is	THEN the "COC Determination" field in the web-based system will be set to
"Blank", "M", or "S"	"Pending", indicating COC has not made a foreign person determination.
"B" or "Y"	"Yes", indicating COC has determined that the producer is providing land, capital, and active personal labor.
"N"	"No", indicating COC has determined that the producer is not providing land, capital, and active personal labor.

A Introduction

Data in the "Person Eligibility" section of the Subsidiary Eligibility Screen is used to determine whether a person determination has been completed for the producer. See 1-PL, subparagraph 16 B for a list of program benefits covered by "person" provisions.

B Example of "Person Eligibility" Section of the Subsidiary Eligibility Screen

The following is an example of the "Person Eligibility" section of the Subsidiary Eligibility Screen.



25 Person Determination Information (Continued)

C Fields Applicable to Person Determinations

The following lists the fields applicable to "person" determinations.

Field	Option	Explanation
COC	COC Determination	Producer has filed all required documentation and
Determination	Completed	COC has completed applicable determinations.
	Not Filed	Producer has not filed the required documentation for
		a person determination.
	Awaiting Determination	Producer has filed all documentation required for a
		person determination; however the COC
		determination has not been completed.
	Awaiting Revision	Producer has filed all documentation required for a
		revised person determination; however the COC
		determination has not been completed.
Date	*See subparagraph	Date the producer provided all documentation
Documentation	25.5 A for options to	required for a "person" determination. An entry is
Filed by	populate date for:	required if any of the following options are selected as
Producer		the COC determination:
	 actively engaged 	
	• AD-1026	COC Determination Completed
	• AGI.	Awaiting Determination
		Awaiting Revision.
		Enter acceptable date format according to
		subparagraph 23 E.
COC	See	Date the "person" determination is completed by
Determination	subparagraph 25.5 B for	COC. An entry is required if "COC Determination
Date	options to populate date	Completed" is selected as the COC determination.
	for actively engaged.	_
		Enter acceptable date format according to
		subparagraph 23 E*

D Error Messages

The following provides error messages that may be displayed when updating "person" eligibility data.

Message	Reason for Message	Corrective Action
Must enter the date the producer filed the documentation for a person determination *for years after 2004* Date not allowed based on "COC	User selected any of the following as the "COC Determination" but did not enter a date in the "Date Documentation Filed by Producer" field. • COC Determination Completed • Awaiting Determination • Awaiting Revision. User selected "Not Filed" as the "COC Determination" and entered a date in the "Date	 Take either of the following actions. Enter the date the producer filed the documentation required for a "person" determination. Select another option as the "COC Determination". Take either of the following actions.
Determination" option. * * *	Documentation Filed by Producer" field.	 Remove the date from the "Date Documentation Filed by Producer" field. Select another option as the "COC Determination".
*date is required based on the determination selected for years after 2004.	User selected "COC Determination Completed" as the "COC Determination" but did not enter a date in the "COC Determination Date" field.	 Take either of the following actions. Enter the "COC Determination Date". Select another option as the "COC Determination".
COC determination has not been completed so a COC determination date is not applicable for years after 2004*	User selected "Not Filed" as the "COC Determination" and entered a date in the "COC Determination Date" field.	 Take either of the following actions. Remove the date from the "COC Determination Date" field. Select another option as the "COC Determination".
Date cannot be later than today's date.	Date entered or selected in either of the following fields is later than the current date: • "Date Documentation Filed by Producer" • "COC Determination Date".	Date entered or selected cannot be later than the current date. Re-enter a valid date or select a date using the calendar icon.
Invalid date.	Date entered or selected in either of the following fields is not a valid date: • "Date Documentation Filed by Producer" • "COC Determination Date".	Date entered or selected is not a valid date. Re-enter a valid date or select a date using the *calendar icon. See subparagraph 23 E for acceptable date formats.
Date entry not formatted correctly. mm/dd/yyyy, mmddyyyy, or mmddyy.	Date entered in either of the following fields is not in an acceptable date format: • "Date Documentation Filed by Producer" • "COC Determination Date".	Re-enter date in an acceptable date format according to subparagraph 23 E*

E Field Default Values

When new eligibility records are created, "person" field values are defaulted according to the following.

Field	Default Value
COC Determination	"Not Filed" indicating the producer has not filed all
	documentation required for a "person" determination.
Date Documentation Filed by	"Blank".
Producer	
COC Determination Date	"Blank".

F Migrating Eligibility Data From the Legacy System

"Person" values will be migrated:

- from the data residing on the KC-ADC mainframe
- from the producer's control county record only for the applicable year
- for the current year and previous 6 years
- for the "COC Determination" field only.

Note: The "Date Documentation Filed by Producer" and "COC Determination Date" fields will be set to "blank" during the migration process. However, users are required to update these fields when the producer's person eligibility information is updated.

This table describes how the data is migrated to the "person" determination fields in the web-based system.

IF the "person" flag in			
the producer's control	THEN the "COC Determination" field in the web-based		
county record is	system will be set to		
"blank" or "N"	"Not Filed", indicating the producer has not filed the required		
	documentation for a person determination.		
"P"	"Awaiting Determination", indicating the producer has filed all		
	documentation required for a person determination; however		
	the COC determination has not been completed.		
"Y"	"COC Determination Completed", indicating the producer has		
	filed all required documentation and COC has completed		
	applicable determinations.		

A Dates for Producer Documentation

Options are available to populate data entered in the Subsidiary Eligibility Screen, Person Eligibility Section, "Date Documentation Filed by Producer" field.

B Available Fields

"Date Documentation Field by Producer" field data can be populated to the following fields:

- Update "Actively Engaged Date Documentation Filed by Producer" with above date
- Update "AD-1026 Date Continuous Certification/Authorization Signed by Producer" with above date
- Update "Adjusted Gross Income Date Documentation Provided by Producer" with above date.

An option is also available to populate data entered in the Person Eligibility Section, "COC Determination Date" field to the Actively Engaged Section, "COC Determination Date" field.

Dates for Producer Documentation			
Option	IF the	THEN	
Update	producer filed actively engaged	select this option to have the date loaded in	
"Actively	documentation the same date	the Person Eligibility Section automatically	
Engaged Date	documentation was filed for	populated to the Actively Engaged Section.	
Documentation	person eligibility	The Actively Engaged Section, COC	
Filed by		Determination field must be manually	
Producer" with		updated with 1 of the following:	
above date			
		"Actively Engaged"	
		"Awaiting Determination"	
		"Awaiting Revision"	
		"Not Actively Engaged".	
	actively engaged documentation	do not select this option. Update the	
	was not filed the same date as	Actively Engaged Section according to	
	the documentation for person	paragraph 26.	
	eligibility		

25.5 Options to Populate Dates * * * (Continued)

B Available Fields (Continued)

Dates for Producer Documentation (Continued)			
Option	IF	THEN	
Update "AD-1026 Date Continuous Certification/ Authorization Signed by Producer" with above date	producer signed AD-1026 continuous certification/authorization on the same date documentation was filed for person eligibility	select this option to have the date loaded in the Person Eligibility Section automatically populated to the AD-1026 Section. The "COC Determination for Adjusted Gross Income" field must be manually updated with either of the following: • "Certified"	
	AD-1026 continuous certification/authorization was not signed on the same date documentation was filed for person eligibility	"Awaiting Affiliate Certification". do not select this option. Update the AD-1026 Section according to paragraph 29.	
Update "Adjusted Gross Income Date Documentation Provided by Producer" with above date	producer provided documentation for AGI on the same date documentation was filed for person eligibility	select this option to have the date loaded in the Person Eligibility Section automatically populated to the Adjusted Gross Income Section. The "COC Determination for Adjusted Gross Income" field must be manually updated with 1 of the following: • "Compliant – CCC-526" • "Compliant – Agent" • "Not Met – COC" • "Not Met – Producer".	
	AGI documentation was not provided on the same date documentation was	do not select this option. Update the Adjusted Gross Income Section	
	filed for person eligibility	according to paragraph 31.	
	Dates for COC Determ		
Update "Actively Engaged COC Determination Date" with above date.	COC determination date for actively engaged is the same as the COC determination date for person eligibility	select this option to have the date loaded in the Person Eligibility Section automatically populated to the Actively Engaged Section. The "COC Determination for Actively Engaged" field must be manually updated with either of the following: • "Actively Engaged" • "Not Actively Engaged".	
	actively engaged COC determination date is not the same as the person eligibility COC determination date	do not select this option. Update the Actively Engaged Section according to paragraph 26.	

25.6 (Withdrawn—Amend. 18)

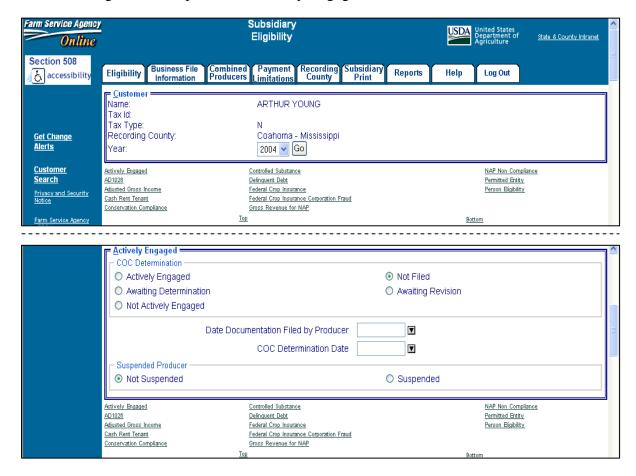
26 Actively Engaged Determination Information

A Introduction

Data in the Subsidiary Eligibility Screen, Actively Engaged Section is used to determine producer eligibility based on the actively engaged in farming provisions. See 1-PL, subparagraph 16 B for a list of program benefits covered by actively engaged in farming provisions.

B Example of Subsidiary Eligibility Screen, Actively Engaged Section

The following is an example of the Actively Engaged Section * * *.



C Fields Applicable to Actively Engaged Determinations

The following lists the fields applicable to "actively engaged in farming" determinations.

E: ald	Ontion	Employation
Field	Option	Explanation
"COC	Actively	Producer has filed the required documentation and COC has determined
Determination"	Engaged	the producer meets the "actively engaged in farming" provisions.
	Not Filed	Producer has not filed the documentation necessary for an "actively
		engaged in farming" determination.
	Awaiting	Producer has filed all documentation required for an actively engaged in
	Determinatio	farming determination, however the COC determination has not been
	n	completed.
	Awaiting	Producer has revised the documentation required for an "actively
	Revision	engaged in farming" determination, however COC has not completed the
	3T . A .: 1	new "actively engaged in farming" determination.
	Not Actively	COC has determined the producer does not meet the "actively engaged
"D	Engaged	in farming" provisions.
"Date		Date the producer provided all required documentation required to
Documentation		determine whether the producer is "actively engaged in farming". An
Filed by Producer"		entry is required if any of the following options are selected as the COC determination.
Producer		determination.
		- "A ." 1 T
		"Actively Engaged"
		"Awaiting Determination"
		"Awaiting Revision"
		"Not Actively Engaged".
		, , ,
		Enter date according to acceptable formats in subparagraph 23 E. ***
		The date will automatically populate if the Person Eligibility Section,
		"Update Actively Engaged Date Documentation Filed by Producer with
		above date" field was selected. Verify the date entered is the date the
		producer filed actively engaged documentation. If the date was
		populated by selecting the option in the Person Eligibility Section, verify
		the date populated is the date the producer filed actively engaged
		documentation.
"GOG		***
"COC		Date the "actively engaged in farming" determination is made by COC.
Determination		An entry is required if either of the following options are selected as the
Date"		COC determination.
		- "
		"Actively Engaged"
		"Not Actively Engaged".
		Enter date according to acceptable formats in subparagraph 23 E. ***
		The date will automatically populate if the Person Eligibility Section,
		"Update Actively Engaged COC Determination Date with above date"
		field was selected. Verify the date entered is the date COC made the
		actively engaged determination. If the date was populated by selecting the option in the Person Eligibility Section, verify the date populated is
		the date COC made the actively engaged determination.
		and date coe made the activery engaged determination.
		* * *

C Fields Applicable to Actively Engaged Determinations (Continued)

Field	Option	Explanation
"Suspended Producer"	Not	Producer/member has not
	Suspended	designated more than 3 entities
Notes: See subparagraph G for additional information.		for payment.
	Suspended	Producer/member has designated
* * *		more than 3 entities for payment.

Note: For members of a joint operation that do not have an interest outside of the joint operation, update the members eligibility records based on the information filed on CCC-502B for each member of the joint operation, and the determination for the members from the corresponding CCC-503A for the joint operation.

D Error Messages

The following provides a list of error messages that may be displayed when updating actively engaged eligibility data.

Message	Reason for Message	Corrective Action
Must enter the date the producer filed	User selected any of the following as the "COC Determination" but did not enter a date	Take either of the following actions.
the documentation for an actively engaged determination for years after 2004.	in the "Date Documentation Filed by Producer" field. • "Actively Engaged" • "Awaiting Determination"	Enter the date the producer filed the documentation required for an "actively engaged in farming" determination.
	 "Awaiting Revision" "Not Actively Engaged".	Select another option as the "COC Determination".
Date not allowed based on "COC	User indicated the producer has not filed the required documentation for an "actively	Take either of the following actions.
Determination" option selected.	engaged in farming" determination; however, a date was entered in the "Date Documentation Filed by Producer" field.	Remove the date from the "Date Documentation Filed by Producer" field.
		Select a different option as the "COC Determination".
Date cannot be later than today's date.	Date entered or selected in either of the following fields is later than the current date. • "Date Documentation Filed by Producer" • "COC Determination Date".	Date entered or selected cannot be later than the current date. Re-enter a valid date or select a date using the calendar icon.
Invalid date.	Date entered or selected in either of the following fields is not a valid date.	Date entered or selected is not a valid date. Re-enter a valid date or select a date using the calendar icon.
	 "Date Documentation Filed by Producer" "COC Determination Date".	See subparagraph 23 E for acceptable date formats.

D Error Messages (Continued)

Message	Reason for Message	Corrective Action
Date entry not	Date entered in either of the following fields is	Re-enter date in an
formatted correctly.	not in an acceptable format:	acceptable date format
mm/dd/yyyy,		according to
mmddyyyy, or	"Date Documentation Filed by Producer"	subparagraph 23 E.
mmddyy.	"COC Determination Date".	

E Field Default Values

When new eligibility records are created, actively engaged field values are defaulted according to the following.

Field	Default Value
"COC Determination"	"Not Filed" indicating the producer has not filed all
	documentation required for an actively engaged in
	farming determination.
"Date Documentation Filed by Producer"	"Blank".
"COC Determination Date"	"Blank".
"Suspended Producer"	"Not Suspended" indicating the producer/member
	has not designated more than 3 entities for payment.
* * *	

26 Actively Engaged Determination Information (Continued)

F Migrating Eligibility Data From the Legacy System

Actively engaged values will be migrated:

- from the data residing on the KC-ADC mainframe
- from the producer's control county record only for the applicable year
- for the current year and previous 6 years
- for the "COC Determination" and "Suspended Producer" fields only.

Note: The "Date Documentation Filed by Producer" and "COC Determination Date" fields will be set to "blank" during the migration process. However, users are required to update these fields when the producer's actively engaged eligibility information is updated.

The following describes how the data is migrated to the actively engaged determination fields in the web-based system.

IF the "actively engaged" flag in the producer's control county	THEN the "COC Determination" field in the web-based system will be	AND the "Suspended Producer" field in the web-based system will be
record is	set to	set to
"Blank" or "M"	"Not Filed", indicating the producer has not filed all documentation required for an actively engaged in farming determination	"Not Suspended", indicating producer or member has not designated more than three
"B"	"Actively Engaged", indicating the	entities for payment.
"Y"	producer has been determined to be actively engaged in farming	
"N"	"Not Actively Engaged", indicating the producer is not actively engaged in farming on the entire farming operation	
"S"	"Not Filed", indicating the producer has not filed all documentation required for an actively engaged in farming determination	"Suspended", indicating producer or member has designated more than three entities for payment.

26 Actively Engaged Determination Information (Continued)

G Correcting Suspended Producer Situations * * *

The KC-ADC mainframe sets the "Suspended Producer" option based on the number of permitted entities counted on the mainframe. To correct a suspended producer situation, the recording county shall compare the data recorded in the system to CCC-501B filed by the producer to ensure that the designations are recorded properly.

After the review and any applicable updates and/or deletions are completed, the recording county shall:

• contact all counties in which the producer is active to ensure that each county has recorded the information correctly in the permitted entity files

Note: Corrected data will be uploaded to the KC-ADC mainframe and the permitted entity count process will run again. However, the updates will not be immediate because the upload/download process for the permitted entity file will continue to occur bi-weekly.

• update the "Suspended Producer" option to "Not Suspended" in the web-based subsidiary application.

Warning: If the permitted entity count on the mainframe continues to exceed 3, the eligibility application will be automatically updated back to "Suspended" and any payments issued to the producer will be listed on applicable overpayment registers.

27 Cash Rent Tenant Determination Information

A Introduction

The legacy system eligibility file does not include a separate field for recording cash rent determinations. Instead the cash rent determination was included in the flag values used to update the actively engaged flag. In the web-based system, data has been added to record the cash rent determination information.

Data in the cash rent determination section of the eligibility web page is used to determine producer eligibility based on the cash rent provisions. See 1-PL, subparagraph 16 B for a list of program benefits covered by cash rent provisions.

B Example of Cash Rent Determination Section of Eligibility Web-Page

Following is an example of the Cash Rent Determination Section of the Eligibility Web Page.



27 Cash Rent Tenant Determination Information (Continued)

C Fields Applicable to Cash Rent Determinations

This table lists the fields applicable to cash rent tenant determinations.

Field	Option	Explanat	tion	
COC	Eligible	COC has determined that the producer fully meets the cash rent tenant provisions on all		
Determination		acreage in the farming operation.		
	Partially	COC has determined that the producer does not		
	Eligible	however the producer is eligible on land that is	owned.	
	Ineligible	COC has determined that the producer does not any acreage in the farming operation.	meet the cash rent tenant provisions on	
	Not Applicable	• •	and the COC has determined the each	
	Not Applicable	Producer has filed the required documentation a rent provisions do not apply because the produc		
	Awaiting	Producer has filed the required documentation,	however a COC determination has not	
	Determination	been completed.		
Cropland Factor		Initially the cropland factor will be established during the migration process based on data in the legacy system. Once set, the cropland factor may need to be changed based on the "COC Determination" option selected. Note: See 1-PL, paragraph 134 for additional information about computing cropland factors.		
		IF the "COC Determination"	THEN the cropland factor	
		selected is	must be	
		"Eligible"	1.0000.	
		"Partially Eligible"	• greater than 0.0000	
			• less than 1.0000.	
		"Ineligible"	0.0000.	
		"Not Applicable"	1.0000.	
		"Awaiting Determination"	0.0000.	

D Error Messages

This table provides a list of error messages that may be displayed when updating cash rent tenant eligibility data.

Message	Reason for Message	Corrective Action
Cropland factor cannot be overridden based on the	User attempted to change the cropland factor from 1.0000 or 0.0000 but did not select	Take either of the following actions.
COC determination selected.	"Partially Eligible" as the "COC Determination".	Enter a cropland factor of 1.0000 or 0.0000 based on the provisions of
Cropland factor not applicable for the COC	User selected an option other than "Partially Eligible" as the "COC Determination" but the	subparagraph C.
determination selected.	cropland factor is:	Select "Partially Eligible" as the "COC Determination".
	greater than zeroless than 1.0000.	
Cropland factor must be manually computed and entered based on the COC determination selected.	User selected "Partially Eligible" as the "COC Determination" but did not change the cropland factor from 1.0000 or 0.0000.	 Take either of the following actions. Compute the cropland factor according to 1-PL and enter the result in the "cropland factor" field.
		• Select an option other than "Partially Eligible" as the "COC Determination".
Cropland factor cannot be greater than 1.0000 or less	User entered a cropland factor that is:	Enter the correct cropland factor based on the provisions of subparagraph C.
than zero	greater than 1.0000less than 0.0000.	

E Field Default Values

When new eligibility records are created, cash rent tenant field values are defaulted according to this table.

Field	Default Value	
COC Determination	"Awaiting Determination" indicating the COC	
	determination has not been completed.	
Cropland Factor	"0.0000".	

27 Cash Rent Tenant Determination Information (Continued)

F Migrating Eligibility Data from the Legacy System

Cash rent tenant values will be migrated:

- from the legacy system's actively engaged flag
- from the data residing on the KC-ITSD mainframe
- from the producer's control county record only for the applicable year
- for the current year and previous 6 years
- for both the "COC Determination" and "Cropland Factor" fields.

This table describes how the data is migrated to the cash rent tenant determination fields in the web-based system.

IF the "actively engaged" flag in the	THEN the following option will be set as for the cash rent tenant "COC	
producer's control	Determination" field in the web-based	AND the cropland factor will
county record is	system.	be set to
"Blank", "M", "N", or "S"	"Awaiting Determination" indicating the COC determination has not been completed.	"0.0000".
"B"	"Partially Eligible" indicating the COC has determined that the producer does not meet the cash rent tenant provisions on all acreage that is cash rented.	the value of the cropland factor determined from the control county office's eligibility record.
"Y"	"Eligible" indicating the COC has determined that the producer fully meets the cash rent tenant provisions on all acreage that is cash rented.	"1.0000".

A Introduction

The legacy system eligibility file does not include a separate field for recording permitted entity determinations. Instead the permitted entity designation was included in the flag values used to update the actively engaged flag. In the legacy system, an "M" value for actively engaged:

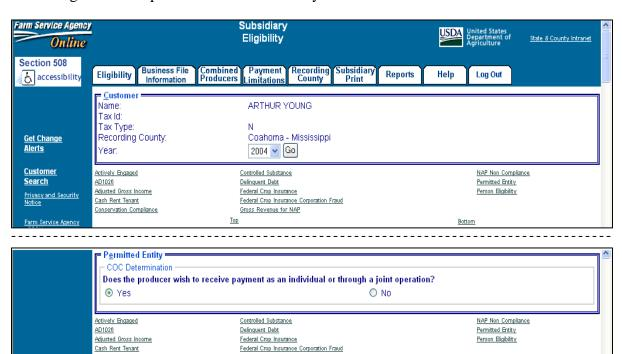
- indicates the producer does not wish to receive payment as an individual
- ensures that the individual designation is not included in the permitted entity count on the mainframe.

Data in the Subsidiary Eligibility Screen, Permitted Entity Section is used to specify whether the producer wants to receive payment as an individual. See 1-PL, subparagraph 16 B for a list of program benefits covered by permitted entity provisions.

B Example of Subsidiary Eligibility Screen, Permitted Entity Section

Following is an example of the Permitted Entity Section.

Conservation Compliance



Bottom

Gross Revenue for NAP

C Fields Applicable to Permitted Entity Designations

Question, "Does the producer wish to receive payment as an individual or through a joint operation?", is the only field applicable to the Subsidiary Eligibility Screen, Permitted Entity Section.

This table lists the available options for designating whether or **not** the producer wants to receive payment as an individual.

Option	Explanation
Yes	The producer is receiving payment through an individual interest or as a
	member of a joint operation. Selecting this option allows the producer to
	designate 2 other entities for payment.
	Note: This option should always be selected for joint operations and entities.
No	The producer:
	• is a member of a joint operation, but is not receiving payment as an individual in any county
	has a CRP contract that is under 5-CM rules and does not own land in any county for which an actively engaged determination is required
	• is a member of 3 entities and is not receiving payment as an individual or member of a joint operation in any county.
	Selecting this option allows the producer to designate 3 entities for payment.

D Field Default Value

When new eligibility records are created, the permitted entity field is defaulted to "Yes" indicating the producer wishes to receive payment as an individual farming interest or as a member of a joint operation.

28 Permitted Entity Determination Information * * * (Continued)

E Migrating Eligibility Data From the Legacy System

Permitted entity data will be migrated:

- from the legacy system's actively engaged flag
- from the data residing on the KC-ADC mainframe
- from the producer's control county record only for the applicable year
- for the current year and previous 6 years.

This table describes how the data is migrated for the permitted entity designation in the web-based system.

IF the "actively engaged" flag in the producer's control county record is	THEN the permitted entity designation in the web-based system will be set to
"Blank", "B", "N", "S", or "Y"	"Yes", indicating the producer has elected to receive payment as an individual and/or as a member of a joint operation.
"M"	"No", indicating the producer does not wish to receive payment as an individual or as a member of a joint operation.

AD-1026 Determination Information

A Introduction

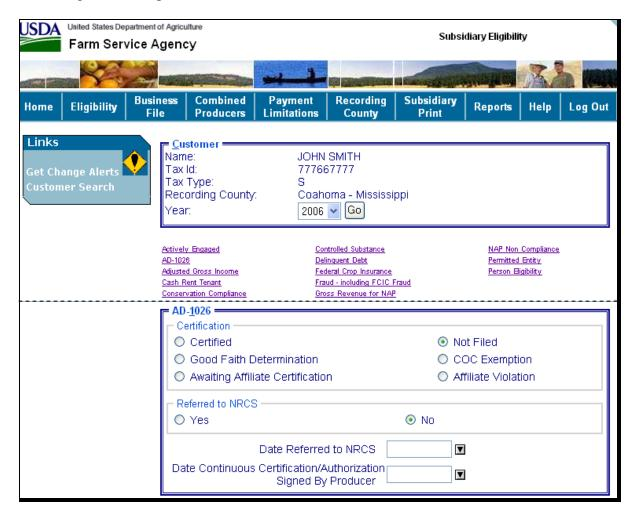
Data in the Subsidiary Eligibility Screen, AD-1026 Section:

- includes information concerning the AD-1026 certification for the producer and any affiliates
- is used to determine producer eligibility.

Producers are required to certify their compliance with HELC and WC provisions on AD-1026 for all programs in which conservation compliance provisions apply. See 6-CP, *--paragraph 3 for programs covered by HELC and WC provisions.--*

B Example of Subsidiary Eligibility Screen, AD-1026 Section

Following is an example of the AD-1026 Section.



C Fields Applicable to AD-1026 Certifications

The following lists the fields applicable to AD-1026 certifications.

Field	Option	Explanation
Certification	Certified	This option shall be selected when any of the following
		conditions exist:
		producer and all affiliates have certified AD-1026
		producer and an arrinates have coronica ris 1020
		producer has certified that they are not associated with an ineligible tract
		a member of a joint operation has certified on CCC-502B that they do not have any other farming interests and are not associated with any farms.
		Note: If a producer's only farming interest is an entire farm enrolled in CRP, a signed CRP-817U is considered the same as having certified AD-1026.
	Not Filed	This option indicates either of the following:
		1 1 1 1 1 ND 1006
		 producer has not filed AD-1026 producer did not certify compliance on AD-1026.
	Good Faith	Producer cannot certify compliance with HELC/WC
	Determination	provisions because of a violation but has received a good faith
		determination reinstating payment eligibility.
	COC	Producer cannot certify compliance with HELC/WC
	Exemption	provisions because of a violation but has received an
	A *.*	exemption reinstating payment eligibility.
	Awaiting Affiliate	This option indicates:
	Certification	producer has certified AD-1026
		• all affiliates have not certified to AD-1026 compliance.
	Affiliate	This option indicates the producer is an affiliate of a producer
	Violation	who has violated HELC/WC provisions.
		*Note: Tract HELC/WC determinations update the web-based Eligibility System without user
		intervention. If a producer has a HELC/WC violation and that producer has an affiliate that does
		not have farming interest on the "violated" tract,
		then the user of the web-based Subsidiary System must update the "Affiliate Violation" option. FRS
		will not update the affiliate's eligibility
		automatically*

C Fields Applicable to AD-1026 Certifications (Continued)

Field	Option	Explanation
Referred to	Yes	Used to indicate whether AD-1026 for the applicable
NRCS	No	producer has been referred to NRCS.
		An option must be selected if any of the following options are selected as the "certification": • "Certified"
		"Awaiting Affiliate Certification"
		"Affiliate Violation".
Date Referred to NRCS		Date the County Office referred the AD-1026 to NRCS for a technical determination.
		A date is required if "Yes" was selected for "Referred to *NRCS". Enter date according to acceptable formats according to subparagraph 23 E*
Date Continuous		The later of the following:
Certification/ Authorization Signed By Producer		 date the producer signed AD-1026, item 12 date AD-1026 is received in the County Office.
		An entry is required if either of the following options are selected as the "Certification":
		"Certified"
		"Awaiting Affiliate Certification".
		Note: For affiliates that are not required to file an AD-1026, County Offices shall enter the date from AD-1026 filed by the entity/joint operation requesting benefits. County Offices are not required to change information previously entered in the web-based subsidiary system.
		Enter date according to acceptable formats in subparagraph 23 E. The date will automatically populate if "Update AD-1026 Date Continuous Certification/Authorization Signed by Producer with above date" was selected in the "Person Eligibility" section. Verify the date entered is the date producer signed AD-1026. If the date was automatically populated, verify the date populated is the date the producer signed AD-1026

D Error Messages

The following provides a list of error messages that may be displayed when updating AD-1026 eligibility data.

Message	Reason for Message	Corrective Action
*Certification must specify the date the producer signed the certification for years after 2004.	User selected 1 of the following options as the "Certification" but did not enter a "Date AD-1026 Filed" and/or "Date Continuous Certification/Authorization Signed by Producer": • "Certified" • "Awaiting Affiliate Certification".	 Take either of the following options. Enter the date in the "Date AD-1026 Filed" and/or "Date Continuous Certification/Authorization Signed by Producer" fields. Select a different option as the "Certification".
Date not allowed based on COC determination or certification option* selected.	User selected 1 of the following options as the "Certification" and entered a date in the "Date Continuous Certification/Authorization Signed By Producer" field: • "Not Filed" • "Good Faith Determination" • "COC Exemption".	 Take either of the following actions. Remove the date from the "Date Continuous Certification/Authorization Signed By Producer" field. Select a different option as the "Certification".
Must specify whether AD-1026 is being referred to NRCS.	User did not specify whether AD-1026 is or is not being referred to NRCS.	Indicate whether or not AD-1026 is being referred to NCRS.
Must specify the date the AD-1026 was referred to *NRCS for years after 2004*	User indicated AD-1026 is being referred to NRCS, however the referral date was not entered.	 Take either of the following actions. Enter the date AD-1026 was referred to NRCS. Select "No" in the "Referred to NRCS" field.
Invalid date.	Date entered or selected in either of the following fields is not a valid date: • "Date Referred to NRCS" • "Date Continuous Certification/Authorization Signed By Producer".	Date entered or selected is not a valid date. Re-enter a valid date or select a date using the calendar icon.
Date cannot be later than today's date.	Date entered or selected in either of the following fields is later than the current date: • "Date Referred to NRCS" • "Date Continuous Certification/Authorization Signed By Producer".	Date entered or selected cannot be later than the current date. Re-enter a valid date or select a date using the calendar icon. *See subparagraph 23 E for acceptable date formats.
Date entry not formatted correctly. mm/dd/yyyy, mmddyyyy, or mmddyy.	Date entered in either of the following fields is not in an acceptable format: • "Date Documentation Filed by Producer" • "COC Determination Date".	Re-enter date in an acceptable format according to subparagraph 23 E*

E Field Default Values

When new eligibility records are created, AD-1026 field values are defaulted according to this table.

Field	Default Value
Certification	"Not Filed" indicating the producer has not certified compliance and agreement with HELC/WC provisions.
* * *	***
Referred to NRCS	"No".
Date Referred to NRCS	"Blank".
Date Continuous AD-1026	"Blank".
Certification/Authorization	
Signed by Producer	

* * *

30 Conservation Compliance Determination Information


A Introduction

Data in the conservation compliance section of the eligibility web page is used to determine producer eligibility based on compliance with the HELC and WC provisions. This section includes information from the farm and tract files to determine eligibility for HEL and wetland determinations provided by NRCS. The data for each type of violation is summarized into one overall eligibility determination for conservation compliance.

--See 6-CP, Part 5, for additional information on HELC and WC provisions.--

B Example of Conservation Compliance Section of Eligibility Web Page

Following is an example of the Conservation Compliance Section of the Eligibility Web Page.



30 Conservation Compliance Determination Information (Continued)

C Uploading Farm and Tract Data to the KC-ADC Mainframe

Conservation compliance eligibility is automatically updated in the eligibility system based *--on data recorded in the FRS for HEL, PCW, and CW.--*

To determine nationwide eligibility with HEL, PCW, and CW provisions, a process has been developed to upload farm and tract data to the mainframe in KC. The initial process ran to upload all farm and tract data nationwide. Subsequent changes to farm and tract data are uploaded immediately.

Note: During the initial subsidiary migration process, some records were not automatically uploaded to the KC-ADC mainframe. This problem primarily affects new producers. To trigger an update for these producers County Offices shall:

- •*--access the FRS according to 3-CM
- update the farm identifier on the Farm Data Screen.

This action should trigger the summarization process to the subsidiary eligibility system.

D Summarizing HELC Eligibility from Farm Records--*

The HELC subsection in the eligibility record reflects the producer's overall status for HEL compliance for all farms and tracts associated with the producer nationwide. HELC data is *--automatically determined and updated to the eligibility file based on the producer exceptions recorded for a farm that contains HEL but a conservation system is not being applied.

If the data in the eligibility system is not summarized correctly, County Offices:

- shall ensure that the data in the FRS application for the producer is updated properly
- do not have the ability to override the summarized eligibility data.--*

* * *

D Summarizing HELC Eligibility from Tract Data (Continued)

This table describes the process used to determine overall compliance with HEL provisions. \Box

		THEN the "Highly Erodible Land Conservation" field is
IF	AND	updated to
the producer is not associated with any farm or tract		"No Association".
no tracts to which the producer is associated have an HEL determination of "HEL: conservation system is not being applied"		"Compliant".
the producer is associated with one or more tracts with an HEL	any HEL producer exception for the producer is equal to "Has Appeal Rights" or "Appeals Exhausted"	"Not Compliant".
determination of "HEL: conservation system is not being applied"	there are no HEL producer exceptions equal to "Has Appeal Rights" or "Appeals Exhausted" and at least one HEL producer exception for the producer is equal to "Landlord/Tenant"	"Landlord/Tenant Exemption".
	all HEL producer exceptions for the producer are equal to anything other than "Has Appeal Rights" or "Appeals Exhausted"	"Compliant".

--*

30 Conservation Compliance Determination Information (Continued)

E Summarizing PCW Eligibility from Tract Data

The PCW subsection in the eligibility record determines whether the producer is associated with a tract with a planted converted wetland violation. PCW data is automatically

*--determined and updated to the eligibility file based on the producer exceptions recorded for a farm that contains a PCW.

If the data in the eligibility system is not summarized correctly, County Offices:

- shall ensure that the data in the FRS application for the producer is updated properly
- do not have the ability to override the summarized eligibility data.--*

This table describes the process used to determine overall compliance with PCW provisions.

* * *

*__

IF	AND	THEN the "Planted Converted Wetland" field is updated to
the producer is not		"No Association".
associated with any		
farm or tract		
no tracts to which the		"Compliant".
producer is associated		
have a planted		
converted wetland		
the producer is	any PCW producer exception	"Not Compliant".
associated with one or	for the producer is equal to	
more tracts with a	"Has Appeal Rights" or	
planted converted	"Appeals Exhausted"	
wetland	all PCW producer exceptions	"Compliant".
	for the producer are equal to	
	anything other than "Has	
	Appeal Rights" or "Appeals	
	Exhausted"	

--*

30 Conservation Compliance Determination Information (Continued)

*--F Summarizing CW Eligibility from Farm Records

The CW subsection in the eligibility record determines whether the producer is associated with a tract with a wetland that was converted after November 28, 1990.

* * *

This table describes the process used to determine initial compliance with CW provisions.

*_

IF	AND	THEN the "Converted Wetland" field is updated to
the producer is not associated with any farm or tract		"No Association"
no tracts to which the producer is associated have a converted wetland		"Compliant"
the producer is associated with one or more tracts with a	any CW producer exception for the producer is equal to "Has Appeal Rights" or "Appeals Exhausted"	"Not Compliant"
converted wetland	All CW producer exceptions for the producer are equal to anything other than "Has Appeal Rights" or "Appeals Exhausted"	"Compliant"

__*

Note: In some cases, the CW determination was set to "No Association" during the subsidiary migration process for producers that are active on one or more farms and/or tracts. This has caused the 6-CP flag on the System 36 to be set to "N", making the producer ineligible for payment. When attempting to correct invalid 6-CP flags, it is recommended that County Offices check the CW determination in the Web-based application **first** to determine if that option has been migrated properly. If CW option is:

- •*--set correctly, then the problem is probably the result of how the producer exceptions have been summarized from FRS and County Offices shall review producer exceptions to determine if they are set correctly
- not set correctly, then County Offices shall access the Farm Records Management System according to 3-CM
- update the farm identifier on the Farm Data Screen.

This action should trigger the summarization process to the subsidiary eligibility system.--*

G Summarizing HELC, PCW, and CW to Determine Overall Eligibility

After the HELC, PCW, and CW information is summarized for the producer, these determinations are used to determine the producer's overall conservation compliance eligibility. This determination is equivalent to the 6-CP flag on the System 36.

Data in the Farm/Tract Eligibility subsection reflects the producer's overall eligibility and is determined according to this table.

IF the highly erodible land conservation is	AND the planted converted wetland is	AND the converted wetland is	THEN the farm/tract eligibility is automatically updated to
"No Association"	"No Association"	"No Association"	"No Association", indicating the producer is not associated with a farm or tract.
"Compliant" * * *	"Compliant" * * *	"Compliant" * * *	"In Compliance", indicating the producer is associated with 1 or more farms and/or tracts and meets the conservation compliance provisions on all farms and tracts.
		"Not Compliant" * * *	"In Violation", indicating the producer is in violation of the conservation compliance provisions.
	* * *	* * *	* * *
"Not Compliant" * * *	any option	any option	"In Violation", indicating the producer is in violation of the conservation compliance provisions.
Landlord/Tenant Exemption	"Compliant" * * *	"Compliant" * * *	"Partial Compliance", indicating the producer is associated with 1 or more farms and/or tracts but does not meet the conservation compliance provisions on all farms and tracts.
		"Not Compliant" * * *	"In Violation", indicating the producer is in violation of the conservation compliance provisions.
	* * *	* * *	* * *

30 Conservation Compliance Determination Information (Continued)

H Fields Applicable to Conservation Compliance Determinations

This table lists the fields applicable to conservation compliance determinations.

Field	Option	Explanation	Update Options
Highly Erodible Land Conservation	No HEL	Producer is associated with 1 or more tracts, however none of the tracts are on highly erodible land.	Automatically set by the system based on data in the tract files. County Offices
	Compliant	Producer is associated with at least 1 tract on highly erodible land but is in compliance with conservation compliance provisions.	cannot select this option.
	Not Compliant	Producer is associated with at least 1 tract on highly erodible land and is not in compliance with conservation compliance provisions.	
	Pending Determination	Producer is associated with at least 1 tract on which NRCS has not completed a determination.	
	Landlord/Tenant Exemption	Producer is associated with a non-complying tract, but has been approved for a landlord or tenant exemption.	Can be selected but only if the option set by the system is "Not Compliant".
	Good Faith	Producer has received a good faith determination.	
	Appeal Rights Exhausted	Producer is associated with a non-complying tract and appeal rights have been exhausted.	
	No Association	Producer is not associated with a farm or tract.	Automatically set by the system for producers that are not associated with any tracts. County Offices cannot select this option.
Planted Converted Wetland	Compliant	Producer is associated with 1 or more tracts and an agricultural commodity has not been planted on a converted wetland.	Automatically set by the system based on data in the tract files. County Offices
	Planted Wetland	Producer is associated with 1 or more tracts and an agricultural commodity has been planted on a converted wetland.	cannot select this option.
	Good Faith	Producer has received a good faith determination.	Can be selected but only if the option set by the system is "Planted Wetland".
	No Association	Producer is not associated with a farm or tract.	Automatically set by the system for producers that are not associated with any tracts. County Offices cannot select this option.

H Fields Applicable to Conservation Compliance Determinations (Continued)

Field	Option	Explanation	Update Options
Converted Wetland	Compliant	Producer is not associated with any tracts that have a converted wetland.	Automatically set by the system during the migration process.
	Not Compliant	Producer is associated with a tract with a wetland converted after November 28, 1990, but FSA appeal rights have not been exhausted.	Since this data is not read directly from the tract files, users are
	Good Faith	Producer is associated with a tract with a wetland converted after November 28, 1990, but the producer has received a good faith determination.	required to manually update the eligibility option that reflects the producer's eligibility status.
	Restored Wetland	Producer is associated with a tract with a restored wetland and eligibility rights have been reinstated, however a good faith determination was not made by FSA.	
	Appeal Rights Exhausted	Producer is associated with a tract with a wetland converted after November 28, 1990, and FSA appeal rights have been exhausted.	
	No Association	Producer is not associated with a farm or tract.	Automatically set by the system for producers that are not associated with any tracts. County Offices cannot select this option.
Farm/Tract Eligibility	In Compliance	Producer is associated with 1 or more farms and/or tracts and meets the conservation compliance provisions on all farms and tracts.	Automatically set by the system based on the summarized HELC, PCW, and CW determinations.
	Partial Compliance	Producer is associated with 1 or more farms and/or tracts but does not meet the conservation compliance provisions on all farms and tracts.	County Offices cannot select this option.
	In Violation	Producer is in violation of the conservation compliance provisions.	
	No Association	Producer is not associated with a farm or tract.	
	Past Violation	Producer was associated with a farm with a conservation compliance violation and is no longer eligible for program benefits.	Can be selected but only if the current option set by the system is "Compliant".
	Reinstated	Producer was associated with a farm with a conservation compliance violation and program eligibility has been reinstated.	Can be selected but only if the current option is "Past Violation".
Year of		Year the converted wetland violation occurred.	An entry:
Violation			• is required if the current option is "Past Violation".
			cannot be later than the current subsidiary year.
State and County Where Violation		State and county code where the converted wetland violation occurred.	An entry: • is required if the current option is "Past Violation".
Occurred			must be a valid state and county code.

I Error Messages

This table provides a list of error messages that may be displayed when updating conservation compliance eligibility data.

Message	Reason for Message	Corrective Action
* * *	* * *	* * *
Year of violation must be entered.	User selected 1 of the following options as the "Farm/Tract Eligibility" option, but did not enter a valid year in the "Year of Violation" field. • "Past Violation" • "Reinstated".	 Take either of the following actions. Cancel the update process to reset the system to the previous option. Enter the year in which the converted wetland violation occurred.
State and county where violation occurred must be entered.	User selected 1 of the following options as the "Farm/Tract Eligibility" option, but did not enter a valid State and county code in the "State and County Where Violation Occurred" field. • "Past Violation" • "Reinstated".	 Take either of the following actions. Cancel the update process to reset the system to the previous option. Enter a valid State and county code where the converted wetland violation occurred.
Invalid year.	Year entered in the "Year of Violation" field is not a valid year.	Re-enter the year of the violation.
Year cannot be greater than the current year.	Year entered in the "Year of Violation" field is later than the current year. • "Date Documentation Filed by Producer" • "COC Determination Date".	Year entered cannot be later than the current subsidiary year. Re-enter the year of the violation.
Invalid State and county code.	State and county code entered in the "State and County Where Violation Occurred" field is not valid.	Re-enter the applicable state and county code. See 1-CM, Exhibit 101 for a current list of state and county codes.

I Error Messages (Continued)

Message	Reason for	Corrective Action
	Message	
Eligibility can	User selected	Eligibility cannot be reinstated unless a past violation
only be	"Reinstated" as the	occurred on a farm that the producer is no longer
reinstated if	"Farm/Tract	associated with.
the producer	Eligibility" option,	
was in	however "Past	Take the following action.
violation of	Violation" was not	
the	the previous option	Cancel the update process to reset the system to
conservation	selected.	the previous option.
compliance		
provisions on		•*Access FRS to update the tract data to*
a farm that		designate the violation that previously occurred.
they are no		
longer		Re-access the subsidiary web page and select
associated		"Past Violation" as the "Farm/Tract Eligibility"
with.		option and submit the change.
		Re-access the subsidiary web page and select
		"Reinstated" as the "Farm/Tract Eligibility"
		option.

J Field Default Values

All conservation compliance options will be updated based on the current data recorded in the farm tract files, with the exception of:

- Year of Violation
- State and County Where Violation Occurred.

These fields are defaulted to "blank".

K Migrating Eligibility Data from the Legacy System

See subparagraphs D, E, F, and G for additional information on how data in the farm tract files is summarized to determine conservation compliance eligibility.

A Introduction

Farm Security and Rural Investment Act of 2002, Section 1604 provides provisions for excluding individuals and entities from program payment eligibility if the average AGI for the 3 preceding tax years for the individual or entity exceeds \$2.5 million.

Data in the Subsidiary Eligibility Screen, Adjusted Gross Income Section is used to determine producer eligibility based on the AGI provisions. See 1-PL, Part 6.5 for additional information for determining producer eligibility with AGI provisions.

B Exempt Business Types

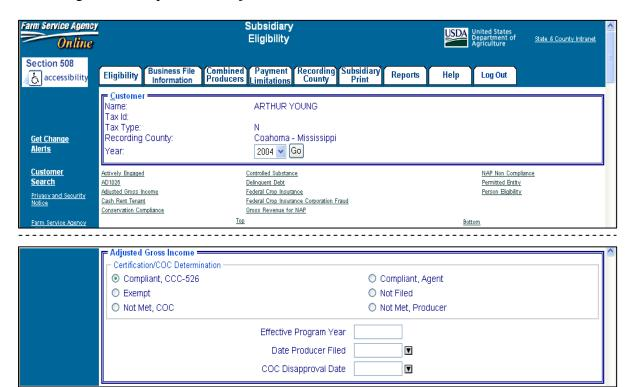
The AGI software is designed to prevent users from updating the AGI eligibility certification/determination for joint operations and entities that are exempt from the AGI provisions.

Entity	Entity Type
General Partnership	02
Joint Venture	03
Federally-owned	08
State-owned	09
County-owned	11
City-owned	12
Public School	13
BIA and Indian Tribal Venture	14
Indian Tribal Venture	20

31 AGI Determination Information * * * (Continued)

C Example of the Subsidiary Eligibility Screen, Adjusted Gross Income Section

Following is an example of the Adjusted Gross Income Section.



D Fields Applicable to AGI Determinations

This table lists the fields applicable to AGI determinations.

Field	Option	Explanation
"COC	Compliant -	Producer has filed CCC-526 and has certified compliance with
Determination"	CCC-526	AGI provisions.
	Compliant -	Producer has submitted a statement by CPA or an attorney
	Agent	certifying compliance with AGI provisions.
	Exempt	Producer is exempt from AGI provisions. See subparagraph B
		for additional information on exempt business types.
	Not Filed	Producer has not filed the required documentation to meet the
		AGI eligibility provisions.
	Not Met -	COC has determined that the producer does not meet the AGI
	COC	eligibility provisions.
	Not Met -	Producer has certified that AGI provisions cannot be met.
	Producer	
"Effective		Program year from CCC-526, item 3 or year applicable to the
Program Year"		certification filed by the producer. An entry is required if any
		of the following options are selected as the COC determination.
		//a 11 - agg 52 (1)
		• "Compliant - CCC-526"
		• "Compliant –Agent"
		• "Not Met – COC"
		• "Not Met – Producer".
"Date		Date the producer provided all required documentation required
Documentation		to determine whether the producer meets the AGI provisions.
Filed by		An entry is required if any of the following options are selected
Producer"		as the COC determination.
		"Compliant - CCC-526"
		"Compliant - CCC-526" "Compliant – Agent"
		"Not Met – COC"
		"Not Met – Coc "Not Met – Producer".
		Not Met – Producer .
		Enter date according to acceptable formats in
		subparagraph 23 E. The date will automatically populate if the
		"Update Adjusted Gross Income Date Documentation Provided
		by Producer with above date" field was selected in the Person
		Eligibility Section. Verify the date entered is the date the
		producer signed the CCC-526. If the date was automatically
		populated, verify the date populated is the date the producer
		signed CCC-526.
"COC		Date COC determined that the producer does not meet AGI
Disapproval		eligibility provisions. An entry is required if "Not Met – COC"
Date"		is entered as the "Certification/COC Determination".

E Error Messages

The following provides error messages that may be displayed when updating AGI eligibility data.

Message	Reason for Message	Corrective Action
Program year	User selected any of the following as	Take either of the following
must be	the "Certification/COC Determination"	actions.
selected.	but did not enter a date in the	
	"Effective Program Year" field.	• Enter the effective program year from CCC-526.
	• "Compliant - CCC-526"	
	• "Compliant –Agent"	Select another option as the
	• "Not Met – COC"	"Certification/COC
	• "Not Met – Producer".	Determination".
Must enter the	User selected any of the following as	Take either of the following
date the	the "Certification/COC Determination"	actions.
producer filed	but did not enter a date in the "Date	
the AGI	Documentation Filed by Producer"	Enter the date the producer
certification	field.	filed CCC-526 or
for years after		certification.
2004.	• "Compliant - CCC-526"	
	• "Compliant –Agent"	• Select another option as the
	• "Not Met – COC"	"Certification/COC
	• "Not Met – Producer".	Determination".
Program year	Effective program year was entered by	Take either of the following
not allowed	the user, but the "Certification/COC	actions.
based on	Determination" is either of the	
certification	following options.	Remove the effective
option		program year.
selected.	• "Exempt"	
	• "Not Filed".	• Select a different option as
		the "Certification/COC
Data ast	Henrindicated the gardeness to a con-	Determination".
Date not	User indicated the producer has not	Take either of the following
allowed based	filed the required documentation for an	actions.
on COC determination	AGI determination, however a date was entered in the "Date Documentation"	• Damova the data from the
or	Filed by Producer".	• Remove the date from the "Date Documentation Filed
certification	Thea by Hodden .	by Producer" field.
option		by I foducer field.
selected.		Select a different option as
		the "Certification/COC
		Determination".

E Error Messages (Continued)

Message	Reason for Message	Corrective Action
Must enter the	User indicated the producer does	Take either of the following
COC	not meet the AGI provisions by	actions.
disapproval	selecting "Not Met – COC" as	
date.	the "Certification/COC	• Enter the date the COC
	Determination" but did not enter	determined the producer was
	a date in the "COC Disapproval	ineligible due to AGI
	Date" field.	provisions.
		Select another option as the
		"Certification/COC
		Determination".
Year cannot be	Program year entered is later than	Year entered cannot be later than
later than the	the current subsidiary year.	the current subsidiary year. Re-
current		enter a valid year.
subsidiary year.	Data anti-mala manla stadion sidhan	Data automatica and account to
Date cannot be later than	Date entered or selected in either	Date entered or selected cannot be later than the current date. Re-enter
today's date.	of the following fields is later than the current date.	
loday state.	than the current date.	a valid date or select a date using the calendar icon.
	"Date Documentation Filed	the carendar reon.
	by Producer"	
	oy House	
	• "COC Disapproval Date".	
Invalid date.	Date entered or selected in either	Date entered or selected is not a
	of the following fields is not a	valid date. Re-enter a valid date or
	valid date.	select a date using the calendar
		icon. See subparagraph 23 E for
	"Date Documentation Filed	acceptable date formats.
	by Producer"	
	//GOG D: 15 **	
D	• "COC Disapproval Date".	D (1)
Date entry not	Date entered in either of the	Re-enter date in an acceptable
formatted	following fields is not in an	format according to
correctly; mm/dd/yyyy,	acceptable format.	subparagraph 23 E.
mmddyyyy,	"Date Documentation Filed by	
mmddyy,	Producer"	
Initiacy y.	Troducer	
	• "COC Determination Date".	

F Field Default Values

When new eligibility records are created, AGI field values are defaulted according to this table.

Field	Default Value
"Certification/COC Determination"	"Not Filed" indicating the producer has not filed all
	documentation required for an AGI determination.
"Effective Program Year"	"Blank".
"Date Documentation Filed by	"Blank".
Producer"	
"COC Disapproval Date"	"Blank".

G Migrating Eligibility Data From the Legacy System

AGI values will be migrated:

- from the data residing on the KC-ADC mainframe
- from the producer's control county record only for the applicable year
- for the current year and previous 6 years
- for the "Certification/COC Determination" field only.

Note: The "Effective Program Year", "Date Documentation Filed by Producer", and "COC Disapproval Date" fields will be set to "blank" during the migration process. However, users are required to update these fields when the producer's eligibility record is updated.

This table describes how the data is migrated to the AGI determination fields in the web-based system.

IF the AGI flag in the		
producer's control	THEN the "COC Determination" field in the web-based	
county record is	system will be set to	
"Y"	"Compliant - CCC-526", indicating the producer has filed	
	CCC-526.	
	Note: County Offices shall update eligibility records for	
	producers that filed certifications instead of CCC-526.	
"N"	"Not Met - COC", indicating the COC determined that the	
	producer does not meet the AGI eligibility provisions.	

Note: If the producer has a business type listed in subparagraph 31 B, "Exempt" will be set indicating the producer is exempt from AGI producers.

31 AGI Determination Information * * * (Continued)

H Determining Payment Share Based on AGI Eligibility

For programs affected by AGI provisions, the percentage of the payment that can be issued to an entity is determined by:

- checking AGI eligibility for the entity
- if the entity is eligible, determining the percentage of payment that can be issued based on member eligibility.

Since payments are reduced by the percentage of the interest of an ineligible member, the actual and permitted shares in the entity file are used to determine the amount that can be issued to the entity. This reduction is handled similarly to how the permitted share reduction is applied.

	THEN the percentage of payment that can be issued to
IF permitted entity rules	an entity is
apply to the program	determined by checking each member's AGI eligibility status
	determined by using each eligible member's permitted share in the entity
	• combined with the permitted share for the eligible members to compute the payment amount for the entity.
do not apply to the program	determined by checking each member's AGI eligibility
	status and actual share of the entity.

31 AGI Determination Information * * * (Continued)

H Determining Payment Share Based on AGI Eligibility (Continued)

This table describes the process to determine the payment share for entities and joint operations.

Step	Action						
1	Check the AGI eligibility flag for the entity.						
	Notes Notes will sold						
	Note: Not applicable IF the entity is	e for joint o	THEN				
	eligible		continue to s	ten ?			
	not eligible			share for the entity is zero			
	nov engrere		payment	share for the entity is zero			
			• member i	information is not checked because the			
				not eligible to receive payment.			
2				ntity or joint operation.			
	IF the member is		member is	THEN			
	an entity	eligible		repeat step 2 until the AGI eligibility			
				is checked for all embedded entities			
				and members of embedded entities down to the 5 th level.			
		not aligible					
		not eligible		the embedded entity and all members			
				of the embedded entity are ineligible for payment for the percentage			
				attributable to the embedded entity.			
	individual	eligible		the entity or joint operation is eligible			
	indi (iddai	ciigioic		to receive payment on the percentage			
				of the interest attributable to the			
				member.			
		not eligibl	e	the entity or joint operation is			
				ineligible to receive payment on the			
				percentage attributable to the			
				member.			

I Example 1

In this example, H & W Farming is a corporation and each member:

- has designated this entity for payment
- is eligible for payment based on AGI provisions.

Regardless of whether permitted entity rules apply, the payment share for H & W Farming is 1.0000 because all members have designated the entity for payment and meet the AGI eligibility requirements.

Entity/Member	Permitted Indicator	Actual Share	Permitted Share	AGI Indicator	Combined Permitted/AGI Share
H & W Farming		1.0000	1.0000	Y	1.0000
Mike Young	Y	0.5000	0.5000	Y	0.5000
Ronald Smith	Y	0.5000	0.5000	Y	0.5000

J Example 2

Same example as in subparagraph C, except Mike Young has not designated H & W Farming for payment.

When AGI is checked for a program where permitted entity rules apply, the combined permitted/AGI share is 0.5000 because:

- the permitted share for the entity is 50 percent
- member Ronald Smith has designated the entity for payment and is eligible based on AGI provisions.

If permitted entity rules do not apply for the program, the AGI payment share is 1.0000 because the entity and both members meet the AGI eligibility requirements.

					Combined
	Permitted	Actual	Permitted	AGI	Permitted/AGI
Entity/Member	Indicator	Share	Share	Indicator	Share
H & W Farming		1.0000	0.5000	Y	0.5000
Mike Young	N	0.5000	0.0000	Y	0.0000
Ronald Smith	Y	0.5000	0.5000	Y	0.5000

31 AGI Determination Information * * * (Continued)

K Example 3

In this example:

- Mike Young has not designated H & W Farming for payment
- Ronald Smith is not eligible for payment based on AGI provisions.

When AGI is checked for a program where permitted entity rules apply, the combined permitted/AGI share is 0.0000 because:

- 1 member has not designated the entity for payment
- the other member does not meet the AGI eligibility requirements.

If permitted entity rules do not apply for the program, the AGI payment share is 0.5000 because the entity and 1 member meet the AGI eligibility requirements.

Entity/Member	Permitted Indicator	Actual Share	Permitted Share	AGI Indicator	Combined Permitted/AGI Share
H & W Farming		1.0000	0.5000	Y	0.0000
Mike Young	N	0.5000	0.0000	Y	0.0000
Ronald Smith	Y	0.5000	0.5000	N	0.0000

L Example 4

In this example, both members:

- have designated H & W Farming for payment
- meet the AGI eligibility requirements.

However, H & W Farming does not meet the AGI eligibility requirements.

Regardless of whether permitted entity rules apply, when AGI is checked for H & W Farming, the payment share is 0.0000 because the entity does not meet the AGI eligibility requirements. In this example, the member information is not read because the entity is not eligible.

					Combined
	Permitted	Actual	Permitted	AGI	Permitted/AGI
Entity/Member	Indicator	Share	Share	Indicator	Share
H & W Farming		1.0000	1.0000	N	0.0000
Mike Young	Y	0.5000	0.5000	Y	0.5000
Ronald Smith	Y	0.5000	0.5000	Y	0.5000

31.5 (Withdrawn--Amend. 18)

A Overview

Controlled substance eligibility, which is the CON SUB FSA flag in System 36, is read by several programs for eligibility purposes. This is a year specific flag.

B Business Rule

The rule for controlled substance eligibility is any person who is convicted under Federal or State Law of a controlled substance violation, shall be ineligible for payments or benefits. The general term "growing", which includes planting, cultivating, growing, producing, harvesting, or storing, has a set violation period of the crop year of violation and 4 succeeding years. For trafficking and possession the violations are at the discretion of the court. The court may determine the conviction to be from 1 year to "permanent" ineligibility of all government program benefits.

See 1-CM, Part 30 for additional information on controlled substance provisions.

C Values

The following is a list of the options that are provided to update the controlled substance eligibility for producers in the system.

Option	Notification of Determination	Short Form Name	Legacy Flag Value
1	Producer has not been convicted of a controlled substance violation.	No Violation	Y
2	Producer has been convicted of planting, cultivating, growing, producing, harvesting, or storing of a controlled substance.	Growing	N
3	Producer was convicted of Federal or State offense consisting of the distribution (trafficking) of a controlled substance.	Trafficking	
4	Producer was convicted of Federal or State offense for the possession of a controlled substance.	Possession	
5	Producer had been convicted of a controlled substance violation. Additional information must be entered regarding this violation.	Action Required	

D Other Required Data

Data from the court records on the conviction of the producer is entered in the system. First, the year of conviction as set by the court is required. This year may be before the current system year; however, it cannot be later than the current system date. Second, the sentencing period set by the court is required. The length of the sentencing period can be from 1 year to "permanent" ineligibility of all government program benefits. This court record must be filed in the County Office as supporting documentation.

If Option 2, 3, or 4 is selected, then the starting year of the violation must be entered. This starting year is important for the system to track the violation period. The year entered cannot be greater then the current subsidiary year. The year must be entered or the system will not allow the user to continue.

D Other Required Data (Continued)

Also, if Option 3 or 4 is selected, then the number of years the court determined that the producer was ineligible for benefits must be entered. Because this ineligibility period is set by the court system, this is a required entry. The system will automatically calculate the ineligibility period and change the option at rollover when the ineligible period is over. This is a required entry.

Note: The system will automatically calculate the ineligibility period in Option 2, 3, and 4 based on the year and violation period entered.

E Error Messages

If invalid or no data is entered the following error messages are displayed.

IF this message is displayed	THEN the user enters
Invalid Year	an invalid year.
Year cannot be later than current year	a year that is later than the system year.
No more entry is needed.	option 1 for "not been convicted".
Only the year of conviction is required for	option 2 for "growing".
a growing conviction.	
Both the year of conviction and number	option 3 for "drug trafficking", but did not enter the year of
of years are required entries.	conviction or period of conviction.
Both the year of conviction and number	option 4 for "possession", but did not enter the year of
of years are required entries.	conviction or period of conviction.
A year between 1 and 5 must be selected.	anything except a number from 1 to 5 for the violation
	period.
A year between 1 and 10 must be	anything except a number from 1 to 10 for the violation
selected.	period.
Invalid Entry	anything except a valid entry.

F New Producer Default Value

When a new producer or a new eligibility record is created the system will use the default value to establish the record. Option 1, "No Violation", is the default value for controlled substance eligibility. Therefore, the year of conviction and sentencing period are blank, because these are not required entries for Option 1. After the record is created, then updates can be made at anytime.

G Migrating Data from System 36

In System 36, only 2 flags are used for controlled substance eligibility. "Y" flag will migrate as an Option 1, no violation. "N" flag will migrate as an Option 5, action required because data is missing. When Option 5 is used during this process, the system generates a message on the County Message Log to notify the user that the year of violation and violation period are required entries. This message shall remain on the system until the entries are completed. Once the migration is complete, the values can be updated on all producers.

A Overview

Gross Revenue for NAP Eligibility, which is the NAP Gross Income flag in System 36, is used to show eligibility for NAP. This started with the year 2000. This is a year specific flag.

B Business Rule

The rule for gross revenue for NAP eligibility is that any producer certifying on CCC-441 Income to more than \$2 million in gross revenue for the previous year is ineligible for NAP benefits. The County Office is required to keep the producer's signed eligibility certification on file.

C Values

The following is a list of the options that are provided to update the gross revenue for NAP eligibility producer certification in the system.

Option	Notification of Determination	Short Form Name	Legacy Flag Value
1	Producer has filed CCC-441 Income and has certified compliance with	Certified	Y
	NAP gross revenue provisions.		
2	Producer has not filed the required documentation to meet the NAP gross revenue eligibility provisions.	Not Filed	N
3	COC has determined that the producer does not meet the NAP gross revenue eligibility provisions.	Not Compliant - COC	
4	The producer certified over the NAP gross revenue amount.	Not Compliant - Producer	

D Other Required Data

The date the gross revenue for NAP eligibility certification was received in the County Office is entered in the system. This date can be before the current date; however, it cannot be later than the current system date. A date must be entered or the system will not allow the user to update. Enter date according to acceptable formats in subparagraph 23 E.

* * *

E Error Messages

If invalid or no data is entered the following error messages will be displayed.

IF this message is displayed	THEN the user entered
"Must enter the date	"1" or "4" as the "Certification/COC Determination";
documentation filed by	a date documentation filed by producer is required.
producer"	
"Date not allowed based on	"2" or "3"; no date is required.
certification option selected"	
"Invalid date"	an invalid date.
"Date cannot be later than	a date that is equal to or less than the system date.
today's date"	

F New Producer Default Value

When a new producer or a new eligibility record is created the system will use the default value to establish the record. Option 2 is the default value for gross revenue for NAP eligibility. As soon as the producer's certification is received, then the value and date must be updated. After the record is created, then updates can be made at anytime.

G Migrating Data from System 36

In System 36, only 2 flags are used for gross revenue for NAP eligibility, as follows:

- "Y" flag will migrate as an Option 1
- "N" flag will migrate as an Option 2.

Once the migration is complete, the values can be updated.

A Overview

Gross revenue for disaster program eligibility, which is the disaster gross income flag in System 36, is used to show eligibility for disaster programs. This started with the year 2000. This is a year specific flag.

B Business Rule

The rule for gross revenue for disaster program eligibility is that any producer certifying on CCC-565 to over \$2.5 million in gross revenue for the year before the disaster is ineligible for disaster program benefits. The County Office is required to keep the producer's signed eligibility certification on file.

C Values

The following is a list of the options that are provided to update the gross revenue for disaster program eligibility producer certification in the system.

Option	Notification of Determination	Short Form Name	Legacy Flag Value
1	Producer has certified compliance of disaster program gross revenue	Certified	Y
	provisions.		
2	Producer has not filed the required	Not Filed	N
	documentation to meet the disaster program gross revenue eligibility		
	provisions.		
3	COC has determined that the producer	Not Compliant - COC	
	does not meet the disaster program gross revenue eligibility provisions.		
4	Producer has certified that disaster	Not Compliant - Producer	
	program gross revenue provisions		
	cannot be met.		

D Other Required Data

The date the gross revenue for disaster program eligibility certification was received in the County Office is entered in the system. This date can be before the current date; however, it cannot be later than the current system date. A date must be entered or the system will not allow the user to update. Enter date according to acceptable formats in subparagraph 23 E.

*--Note: Gross revenue for disaster program determinations does **not** apply for 2005 and future years.--*

E Error Messages

If invalid or no data is entered the following error messages are displayed.

IF this message is displayed	THEN the user entered
"Must enter the date	"1" or "4" as the "Certification/COC Determination";
documentation filed by producer"	a date documentation filed by producer is required.
"Date not allowed based on	"2" or "3" no date is required.
certification option selected"	
"Invalid date"	an invalid date.
"Date cannot be later than today's	a date that is equal to or less than the system date.
date"	

F New Producer Default Value

When a new producer or a new eligibility record is created the system will use the default value to establish the record. Option 2 is the default value for gross revenue for disaster eligibility. As soon as the producer's certification is received, then the value and date must be updated. After the record is created, then updates can be made at anytime.

G Migrating Data from System 36

In System 36, only 2 flags are used for gross revenue for disaster eligibility as follows:

- "Y" flag will migrate as an Option 1
- "N" flag will migrate as an Option 2.

Once the migration is complete, the values can be updated.

A Overview

NAP non-compliance eligibility, which is the NAP non-compliance flag in the System/36, is used to show eligibility for NAP. This started with the year 2000. This is a year specific flag.

B Business Rule

The rule for NAP non-compliance eligibility is that any producer who is determined by FSA to not be in compliance with NAP procedures is ineligible for NAP benefits. The penalty period is the year of the violation plus 2 years for a total of 3 years.

C Values

The following is a list of the options that are provided to update the NAP non-compliance eligibility for producers in the system.

Option	Notification of Determination	Short Form Name	Legacy Flag Value
1	Producer is in compliance with NAP procedures.	Certified	Y
2	COC has determined that the producer violated NAP compliance provisions.	Not Compliant - COC	N

D Other Required Data

If Option 2 is selected, then the starting year of the violation must be entered. This starting year is important, for the system to track the violation period. The year entered cannot be greater then the current subsidiary year. A year must be entered or the system will not allow the user to continue.

E Error Messages

If invalid or no data is entered the following error messages are displayed.

IF this message is displayed	THEN the user
Must enter the COC disapproval year	selected option 2 and made no entry.
Invalid year	entered an invalid year.
Year cannot be later than current year	entered a year that is later than the system year.

F New Producer Default Value

When a new producer or a new eligibility record is created the system will use the default value to establish the record. Option 1 is the default value for NAP non-compliance eligibility. After the record is created, then updates can be made at anytime.

G Migrating Data from the System 36

During migration a "Y" flag in the system 36 will migrate as Option 1; an "N" flag in the System/36 will migrate as Option 2. Once the migration is complete, these values can be updated.

36 Delinquent Debt Determination Information

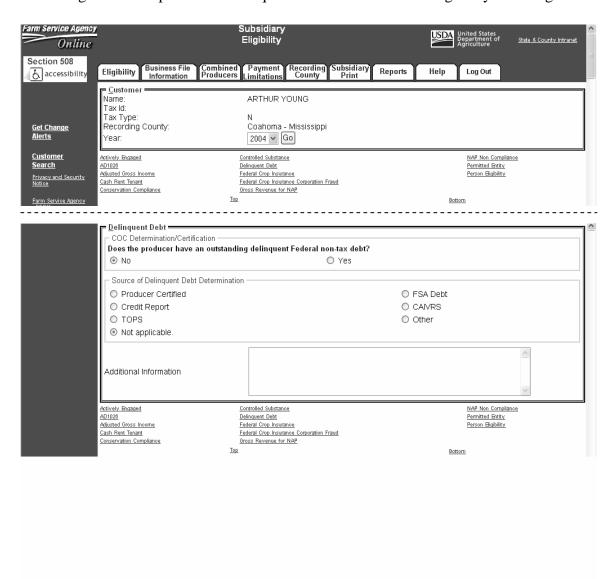
A Introduction

The Debt Collection Improvement Act of 1996 (DCIA) specifies that no person may obtain any Federal financial assistance in the form of a loan (other than a disaster loan) or a loan guarantee if such person has an outstanding Federal non-tax debt which is in a delinquent status. Further, any such person may obtain additional Federal financial assistance only after such delinquency is resolved.

Data in the delinquent debt section of the eligibility web page is used to determine producer eligibility based on the delinquent debt provisions.

B Example of Delinquent Debt Section of Eligibility Web Page

Following is an example of the Delinquent Debt Section of the Eligibility Web Page.



36 Delinquent Debt Determination Information (Continued)

C Fields Applicable to Delinquent Debt Determinations

This table lists the fields applicable to delinquent debt determinations.

Field	Option	Explanation
COC Determination/ Certification	No	Producer has not applied for a loan benefit or has certified compliance that they do not have an outstanding delinquent Federal non-tax debt.
	Yes	Producer has an outstanding delinquent Federal non-tax debt.
Source of Delinquent Debt Determination		If the producer has an outstanding delinquent Federal non-tax debt, users are required to specify the source where the debt information was found. If the source is not listed, "Other" should be selected.
Additional Information		Allows for additional information, up to 1,000 characters, to be recorded about the debt information. An entry is required if "Other" is selected as the source of the delinquent debt.

D Error Messages

This table provides a list of error messages that may be displayed when updating delinquent debt eligibility data.

Message	Reason for Message	Corrective Action
Must specify the source used to determine the producer has a delinquent debt.	User indicated the producer has a delinquent debt but did not specify the source where the debt information was found.	Take either of the following actions.Select the "Source of Delinquent Debt Determination".
		• Select "No" as the "COC Determination/Certification".
Additional information about the delinquent debt must be recorded.	User selected "Other" as the source of the delinquent debt determination, however information was not entered in the "Additional Information" field.	 Take either of the following actions. Enter information in the "Additional Information" field to document where the delinquent debt information was found. Select another option as the "Source of
		Delinquent Debt Determination".

36 Delinquent Debt Determination Information (Continued)

E Field Default Values

When new eligibility records are created, delinquent debt field values are defaulted according to this table.

Field	Default Value
COC Determination/Certification	"No" indicating the producer does not have a
	delinquent Federal non-tax debt.
Source of Delinquent Debt	"Not Applicable".
Determination	
Additional Information	"Blank".

F Migrating Eligibility Data from the Legacy System

Delinquent debt values will not be migrated because there is not any data in the existing System 36. As a result, default values will be set for all producers with existing eligibility records.

A Introduction

Data in the Subsidiary Eligibility Screen, Socially Disadvantaged Farmer or Rancher Section is used to determine whether a producer meets the requirements to be considered socially disadvantaged. Additional provisions for a socially disadvantaged farmer or rancher are applicable to 2008 and future years.

--Notes: See 1-CM for the definition of socially disadvantaged farmer or rancher.--

Producers will be required to indicate their socially disadvantaged farmer or rancher status on applicable program applications/contracts to be eligible for applicable program exceptions or waivers.

The Food, Conservation, and Energy Act of 2008 provides for socially disadvantaged farmers and ranchers to qualify for exemptions based on definitions provided under the following:

- Consolidated Farm and Rural Development Act of 2003 (includes racial, ethnic, *--and gender)
- Food, Agriculture, Conservation and Trade Act of 1990 (includes racial, ethnic, but **not** gender).

The Subsidiary Eligibility Screen, Socially Disadvantaged Farmer or Rancher Section captures the socially disadvantaged farmer and rancher determination as it relates to the following:

- Consolidated Farm and Rural Development Act of 2003 (includes racial, ethnic, and gender)
- Food, Agriculture, Conservation and Trade Act of 1990 (includes racial, ethnic, but **not** gender).--*

* * *

36.5 Socially Disadvantaged Farmer or Rancher (Continued)

B Example of the Subsidiary Eligibility Screen, Socially Disadvantaged Farmer or Rancher Section

Following is an example of the Socially Disadvantaged Farmer or Rancher Section.

Socially Disadvantaged Farmer or Rancher
Includes Racial, Ethnic and Gender

Yes

No

Includes Racial and Ethnic but NOT Gender

Yes

No

36.5 Socially Disadvantaged Farmer or Rancher (Continued)

C Fields Applicable to Socially Disadvantaged Farmer or Rancher

This table lists the fields applicable to a socially disadvantaged farmer or rancher.

Field	Option	Explanation
Includes	Yes	Producer has certified compliance with socially disadvantaged
Racial,		farmer or rancher provisions as defined under the Consolidated
Ethnic and		Farm and Rural Development Act of 2003 (includes racial,
Gender		ethnic, and gender).
		Note: For businesses with an employer ID number, this option shall only be selected when all members have certified compliance with the socially disadvantaged farmer or rancher. Eligibility records for the members are not required to be updated unless the member has an individual interest.
	No	Producer has not certified compliance with socially
		disadvantaged farmer or rancher provisions as defined under the Consolidated Farm and Rural Development Act of 2003 (includes racial, ethnic, and gender).
Includes	Yes	Producer has certified compliance with socially disadvantaged
Racial and		farmer or rancher provisions as defined under the Food,
Ethnic but		Agriculture, Conservation, and Trade Act of 1990 (includes
NOT Gender		racial and ethnic, but not gender).
		Note: For businesses with an employer ID number, this option shall only be selected when all members have certified compliance with the socially disadvantaged farmer or rancher. Eligibility records for the members are not required to be updated unless the member has an individual interest.
	No	Producer has not certified compliance with socially
		disadvantaged farmer or rancher provisions as defined under
		the Food, Agriculture, Conservation, and Trade Act of 1990
		(includes racial and ethnic, but not gender).

__*

36.5 Socially Disadvantaged Farmer or Rancher (Continued)

D New Producer Default Value

When a new producer or a new eligibility record is created, the system will use the default value to establish the record. "No" is the default value for a socially disadvantaged farmer or rancher. As soon as the producer's certification is received, the value must be updated. After the record is created, updates can be made at anytime.

E Establishing New Section for 2008

The Subsidiary Eligibility Screen, Socially Disadvantaged Farmer or Rancher Section was added for 2008. When the Socially Disadvantaged Farmer or Rancher Section was established, all records were populated with the default value "N".

36.6 (**Reserved**)

36.7 Beginning Farmer or Rancher

A Introduction

Data in the Subsidiary Eligibility Screen, Beginning Farmer or Rancher Section is used to determine whether a producer meets the requirements to be considered a beginning farmer or rancher. Additional provisions for a beginning farmer or rancher are applicable to 2008 and future years.

Note: Producers will be required to indicate their beginning farmer or rancher status on applicable program applications/contracts.

36.7 Beginning Farmer or Rancher (Continued)

B Example of Subsidiary Eligibility Screen, Beginning Farmer or Rancher Section

Following is an example of the Beginning Farmer or Rancher Section.

*--



C Fields Applicable to Beginning Farmer or Rancher

This table lists the options applicable to a beginning farmer or rancher.

Option	Explanation
Yes	Producer has certified compliance with beginning farmer or rancher provisions.
	Note: For businesses with an employer ID number, this option shall only be selected when all members have certified compliance with the *beginning farmer or rancher. Eligibility records for the members are* not required to be updated unless the member has an individual interest.
No	Producer has not certified compliance with beginning farmer or rancher
	provisions.

*--36.7 Beginning Farmer or Rancher (Continued)

D New Producer Default Value

When a new producer or a new eligibility record is created, the system will use the default value to establish the record. "No" is the default value for a beginning farmer or rancher. As soon as the producer's certification is received, the value must be updated. After the record is created, updates can be made at anytime.

E Establishing New Section for 2008

The Subsidiary Eligibility System, Beginning Farmer or Rancher Section was added for 2008. When the Beginning Farmer or Rancher Section was established, all records were populated with the default value "N".

36.8 (Reserved)

36.9 Limited Resource Farmer or Rancher

A Introduction

Data in the Subsidiary Eligibility Screen, Limited Resource Farmer or Rancher Section is used to determine whether a producer meets the requirements to be considered a limited resource farmer or rancher. Additional provisions for a limited resource farmer or rancher are applicable to 2008 and future years.

Note: Producers will be required to indicate their limited resource farmer or rancher status on applicable program applications/contracts.--*

36.9 Limited Resource Farmer or Rancher (Continued)

B Example of Subsidiary Eligibility Screen, Limited Resource Farmer or Rancher Section

Following is an example of the Limited Resource Farmer or Rancher Section.



C Fields Applicable to Limited Resource Farmer or Rancher

This table lists the fields applicable to a limited resource farmer or rancher.

Option	Explanation
Yes	Producer has certified compliance with limited resource farmer or rancher provisions.
	Note: For businesses with an employer ID number, this option shall only be *selected when all members have certified compliance with the limited resource farmer or rancher. Eligibility records for the members are* not required to be updated unless the member has an individual interest.
No	Producer has not certified compliance with limited resource farmer or rancher
	provisions.

D New Producer Default Value

When a new producer or a new eligibility record is created, the system will use the default value to establish the record. "No" is the default value for a limited resource farmer or rancher. As soon as the producer's certification is received, the value must be updated. After the record is created, updates can be made at anytime.

E Establishing New Section for 2008

The Subsidiary Eligibility Screen, Limited Resource Farmer or Rancher Section was added for 2008. When the Limited Resource Farmer or Rancher Section was established, all records were populated with the default value "N".

A Introduction

The Subsidiary Eligibility Screen, Fraud – including FCIC Fraud Section was formerly called the "FCIC Fraud" determination. The Fraud – including FCIC Fraud Section is used to record action taken because of a producer or group of producers being disqualified or debarred from participating in FSA- and/or RMA-administered programs.

B Process

The process for updating fraud determinations is handled by PECD in the National Office. PECD receives a memorandum from ALS about participation eligibility. PECD enters the determination information into the web-based system along with:

- year of disqualification
- number of years that the producer is ineligible for benefits.

Note: The number of years a producer is determined ineligible is based on the information received from ALS and can be for 1 or more years.

Disqualification and ineligibility information is not updated by PECD until ALS notification is received. Once received from ALS, PECD notifies the applicable State Office. State Offices shall notify affected County Offices.

Note: There may be instances where PECD will notify certain State Offices referenced in documentation received from ALS about ineligible producers even though the producers may not be linked in SCIMS to a county in that State.

C Who to Contact

The following table provides contacts if a State Office believes information has not been entered for a producer.

IF the case is an	THEN the State Office shall contact
RMA case	Tim Witt by:
	• e-mail at tim.witt@usda.gov
	• telephone at 816-926-7394.
OIG case	Jack Welch, Director, ALS, by:
	e-mail at gwen.sellman@wdc.usda.gov
	• telephone at 202-690-3297.

37 Information About Fraud – Including FCIC Fraud Determination (Continued)

D Locally Obtained Debarment/Disqualification Information About FCIC Fraud

County Offices provide a vital role in obtaining information about possible debarment or disqualification information. If SED or CED has reason to believe that a producer might be convicted of a crime that would cause that producer to be debarred or disqualified, the following actions should be taken:

- contact the clerk of the court for which the County Office has reason to believe that the producer was convicted and ask for a copy of the court's decision
- if, after reading the decision, CED has reason to believe that the producer might be debarred or disqualified from FSA programs, then forward the court's decision to Jack Welch, Director, ALS, through the State Office using the process in subparagraph C.

A Introduction

Data in the FCI section of the eligibility web page is used to specify either or both of the following.

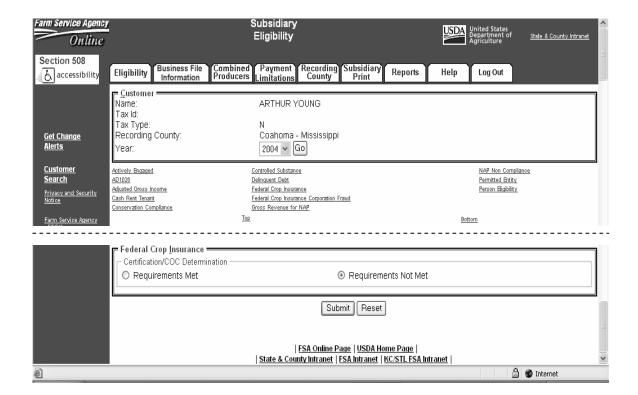
- Based on review of FCI-12's and other applicable forms, the County Office has
 determined that the producer has obtained at least catastrophic level coverage on all crops
 of economic significance in which the producer has an interest.
- Producer has signed FSA-570.

See 1-CM, paragraph 801 for additional information on linkage requirements and a list of program benefits covered by FCI provisions.

Note: With enactment of the 2002 Farm Bill, FCI eligibility provisions only apply to CRP.

B Example of FCI Section of Eligibility Web Page

Following is an example of the FCI Section of the Eligibility Web Page.



C Fields Applicable to FCI Determinations

The "Certification/COC Determination" is the only field provided to designate whether the producer is in compliance with the FCI linkage requirements. This table lists the options applicable for this field.

Option	Explanation
Requirements Met	Producer has met the minimum crop insurance eligibility requirements or has filed an FSA-570.
Requirements Not Met	Producer has not met the minimum crop insurance eligibility requirements and/or has not filed an FSA-570.

D Error Messages

Users are required to select 1 of the displayed options as the "Certification/COC Determination". However, the "Certification/COC Determination" will initially be set either through the migration process or as a default value and users cannot de-select those options without selecting another option. Therefore, since an option is always selected, there are no error messages applicable to the FCI determination information.

E Field Default Values

When new eligibility records are created, the FCI "Certification/COC Determination" field will be set to "Requirements Not Met" indicating the producer has not met the minimum crop insurance eligibility requirements and/or has not filed an FSA-570.

38 FCI Determination Information (Continued)

F Migrating Eligibility Data from the Legacy System

FCI flag values will be migrated:

- from the data residing on the KC-ADC mainframe
- from the producer's control county record only for the applicable year
- for the current year and previous 5 years
- for the "Certification/COC Determination" field only.

This table describes how the data is migrated to the FCI "Certification/COC Determination" field in the Web-based system.

IF the FCI flag in the producer's control	THEN the "Certification/COC Determination" field in the
county record is	Web-based system will be set to
"B", "I", "W", or "O"	"Requirements Met", indicating the producer has met the minimum crop insurance eligibility requirements or has filed an FSA-570.
"blank" or "N"	"Requirements Not Met", indicating the producer has not met the minimum crop insurance eligibility requirements and/or has not filed an FSA-570.

39–100 (**Reserved**)

Part 4 (Reserved)

101-150 (Reserved)

*--Part 5 Web-Based Combined Producer System

Section 1 General Information

151 Using the Web-Based Combined Producer System

A Introduction

This Part provides guidance on the following topics:

- general information about the web-based combined producer system
- creating and viewing a combined producer record
- updating and decombining a combined producer record
- combined producer reports.

B Why This Part Is Important

This Part is important because automated payment limitation processes use combined producer data in the web-based combined producer system to issue payments.

C Year-Specific File

The combined producer database is year-specific. County Offices must be sure to select the appropriate year when accessing and updating a combined producer account.

D Prior Year Combination Action

Users must control 2005 and 2006 combinations in System 36. See 2-PL, Part 5 for guidance on System 36 combination software.--*

*--152 Guidelines for Creating Combinations

A Overview

County Offices shall follow the guidelines in this paragraph when creating or updating combinations.

Note: See paragraph 163 for instructions on creating combinations.

B Rules for Dataloading Combinations

The following are general rules about dataloading combinations in the web-based combination software:

- all combinations **must** be dataloaded into the web-based combination system
- all members in the new combination **must** be dataloaded in SCIMS (see 1-CM, Part 7 for dataloading producers into SCIMS)
- 1 member of the combination **must** be legacy linked in SCIMS to the county processing the combination
- a combined record will be dataloaded 1 time in 1 county rather than by all counties that the producer has an interest.

C Valid Combinations

For a combination to be valid there must be:

- a properly completed CCC-503A on file indicating that COC has combined at least 2 producers for payment limitation purposes
- 2 separate producers
- only 2 producers involved in any parent combination.

Note: Subsequent combinations involving either producer in a parent combination will create a super combination.--*

*--152 Guidelines for Creating Combinations (Continued)

D Combination Result

Once the combination has been created, producers will have a combined account number assigned by the Kansas City mainframe computer. Kansas City will download the combined producer account to all counties that the producers in the combination are linked in SCIMS. County Offices may verify receiving the validated combination by printing a MABDIG, according to 2-PL, paragraph 130.

E Who Performs Combinations

Any county may create a combination if:

- COC has approved the combination on CCC-503A
- 1 member of the combination is legacy-linked in SCIMS to the combining county.

The County Office whose COC approved CCC-503A should process the combination in the web-based combined software. That County Office would be the combined recording county for:

- this parent combination
- all subsequent combinations affecting either producer in this parent combination.

F Recording County When Combining Members of Super Combinations

If 2 members of 2 separate super combinations are combined together and each super combination has a separate combined recording county, then the county processing the combination is designated the combined recording county for the new super combination.--*

153 Security Access to the Web-Based Combination Software

A Overview

Roles are developed in eAuthentication to provide users specific capabilities in the web-based combination software.

B Roles

The following identifies user roles for the web-based combination software.

Group	User	Access Capability	
FSA	Recording County Personnel	Update ability in counties where	
		user's eAuthentication is linked.	
	Non-recording County Personnel	View Only	
	*Specified State Office Personnel and	Update-Override for user's State	
	DD's	Only (see subparagraph C and D)*	
	Other State Office Personnel	View Only	
	Specified National Office Personnel	Update-Override	
	Other National Office Personnel	View Only	
	Kansas City Computer Personnel	View Only	
NRCS	All	View Only	
All	Anyone Not Listed Above	Denied	

*--C State Office Users

State Office users may obtain update access to web-based combination software according to the following:

- provide the State Office program specialist in charge of subsidiary all State Office employees who are to have update access, and include the following:
 - State Office name
 - employee's legal first and last name
 - employee's job title
 - employee's USDA eAuthentication user ID
- the State Office program specialist in charge of subsidiary shall do 1 of the following:
 - disapprove and return the request to the State Officer user
 - approve and send the information to SLR--*

153 Security Access to the Web-Based Combination Software (Continued)

*--C State Office Users (Continued)

- SLR shall do 1 of the following:
 - disapprove and return the request to the State Office program specialist in charge of subsidiary
 - approve and FAX information to 202-720-0051, Attn: Neeru Gulati

Note: Include on the FAX that "the request is for web-based combination software access".

• contact PECD, Common Provisions Branch at 202-720-3464 with any questions or concerns.

Note: Additional State Office employees can be added any time by requesting access according to this subparagraph.

D DD Users

DD's may obtain update access to web-based combination software according to the following:

- provide the State Office program specialist in charge of subsidiary with a request to have update access, and include the following:
 - State Office name
 - employee's legal first and last name
 - employee's job title
 - employee's USDA eAuthentication user ID
- the State Office program specialist in charge of subsidiary shall do 1 of the following:
 - disapprove and return the request to DD
 - approve and send the information to SLR--*

153 Security Access to the Web-Based Combination Software (Continued)

D DD Users (Continued)

- SLR shall do 1 of the following:
 - disapprove and return the request to the State Office program specialist in charge of subsidiary
 - approve and FAX information to 202-720-0051, Attn: Neeru Gulati

Note: Include on the FAX that "the request is for web-based combination software access".

 contact PECD, Common Provisions Branch at 202-720-3464 with any questions or concerns.

Note: Additional DD's can be added any time by requesting access according to this subparagraph.

E User Update Restriction by Level

For control purposes each level of users will be restricted in their update capability. At the:

- County Office level their authority will be to update records for all producers for whom they are the recording county
- State Office level selected personnel will have the authority to update any producer whose recording county is in their State
- select National Office level personnel will have the authority to update any producer *--record for Fraud Including FCIC Fraud and all personnel will have view-only.--*

154-160 (Reserved)

*--Section 2 Creating and Displaying Combined Producer Records

161 Web-Based Combined System

A Overview

The web-based combined system is a part of the web-based subsidiary system. Combined records will be updated by County Office employees.

In this part, the term "user" refers to County Office employees except where specifically noted.

B Accessing Web-Based Subsidiary System

The following provides steps to access the web-based subsidiary system.

Step	Action
1	Access the FSA Intranet at
	http://intranet.fsa.usda.gov/fsa/FSAIntranet_applications.html.
2	Under Common Applications, CLICK "Subsidiary".
3	On USDA eAuthentication Warning Screen, CLICK "Continue" to proceed or
	"Cancel" to end the process.
	USDA United States Department of Agriculture USDA eAuthentication login : V Passiliond Home About eAuthentication Help Contact Us Service Centers

	This is a United States Department of Agriculture computer system, which may be accessed and used only for official Government business (or as otherwise permitted by regulation) by authorized personnel. Unauthorized access or use of this computer system may subject violators to criminal, civil, and/or administrative action. All information on this computer system may be intercepted, recorded, read, copied, and disclosed by and to authorized personnel for official purposes, including criminal investigations. Access or use of this computer system by any person, whether authorized or unauthorized, constitutes consent to these terms.

	Cancel Continue

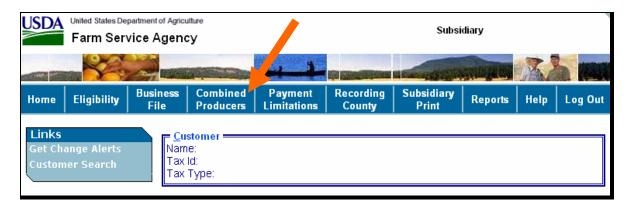
*--161 Web-Based Combined System (Continued)

B Accessing Web-Based Subsidiary System (Continued)

Step	Action
4	If user clicked "Continue", user must:
	 enter eAuthentication user ID enter eAuthentication password CLICK "Login".
	USDA United States Department of Agriculture USDA eAuthentication
	Home About eAuthentication Help Contact Us Service Centers
	Quick Links P What is an account? P Authentication Login Random images that recount recount reconstruction and recount reconstruction of the reconstru
	▶ Create an account ▶ Update your account
	Administrator Links Password: Change My Password Reset My Forgotten Password Password
	Authority Login Authority Login Retrieve My Forgotten User ID
5	The Subsidiary Screen will be displayed.
	Note: This is where all subsidiary applications begin.
	United States Department of Agriculture Farm Service Agency Subsidiary
	Home Eligibility Business Combined Payment Recording Subsidiary Reports Help Log Out
	Links Get Change Alerts Customer Search Name: Tax Id: Tax Type:

A Entering the Web-Based Combined System

To enter the web-based combined system, on the Subsidiary Screen, CLICK "Combined Producers" tab.



B Selecting the Producer

After users CLICK "Combined Producers" tab, SCIMS Selection Screen will be displayed so users can enter a producer to combine. Enter information in SCIMS on the Customer Search Page by:

- type
- name
- tax ID
- other.

Select the customer on the subsequent Search Results Screen. If producer is **not** in SCIMS, the producer **must** be added in SCIMS according to 1-CM.--*

C Users eAuthentication Status

If the user's eAuthentication ID is linked to more than 1 county, a Select State/County Screen will be displayed for the user to select which county the combination will be recorded.



If the user's eAuthentication ID is linked to only 1 county, or after a multi-county user has selected a county, the All Combinations For Customer Screen will be displayed.



*--162 Using the Web-Based Combined System (Continued)

D All Combinations for Customer Screen

The All Combinations For Customer Screen:

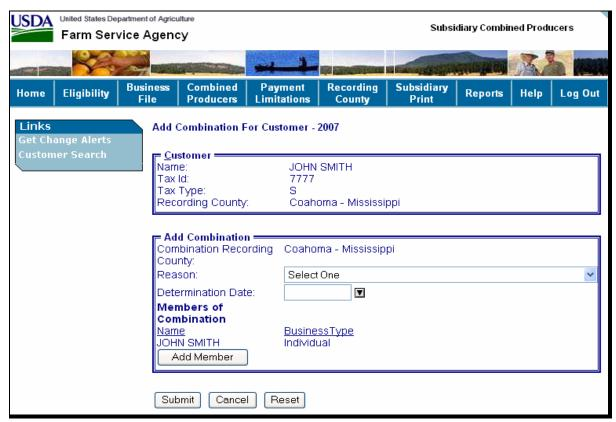
- is the beginning point for actions relative to the web-based combined system
- displays the following items.

Field/Button	Description	Action
Year	The web-based combined system is a year	
	specific file; 2007 is the 1st year that the	
	web-based combined system is available.	
	All future combinations will be processed in	
	the web-based combined system. Any	
	actions to 2005 or 2006 combinations must	
	be processed in System 36.	
Customer	Identifies the selected customer.	
New	Begins the process of combining the selected	Add Combination For
Combination	producer. Creating combinations is	Customer Screen will
	discussed in paragraph 163	be displayed.
Allocations	Begins the process of prorating combined	Allocations Screen will
	producers' payment limitation among users.	be displayed.
	Note: This option was previously used for	
	each State's combined State entity.	
	See paragraphs 177 and 178 for	
	updating allocations.	
Update	Begins the process of updating the combined	Update Recording
Recording	recording county for a customer. See	County Screen will be
County	paragraphs 179 and 180 for updating the	displayed.
	recording county of a combination.	
Direct	Lists all customers that the selected customer	
Combinations	is directly combined with in a parent	
	combination.	
Indirect	Lists all customers that the selected customer	
Combinations	is indirectly combined.	

*--163 Creating Combinations

A New Combination Option

On the All Combinations For Customer Screen, CLICK "New Combination". The Add Combination For Customer Screen will be displayed.



*--163 Creating Combinations (Continued)

A New Combination Option (Continued)

The Add Combination For Customer Screen displays the following information/options.

Field/Button	Description	Action
Customer	Identifies the selected customer.	
Add	Identifies the combination to be	
Combination	processed.	
Combination	Identifies the combination recording	
Recording	county for the combination to be	
County	processed.	
Reason	Identifies the reason that the 2 producers	
	being combined. See paragraph 164 for combination reasons.	
Determination Date	Identifies the date that COC:	
	• determined that the 2 producers were combined	
	• or designee signed CCC-503A.	
Members of	Identifies the selected producer and, after	
Combination	selection, the 2nd member of the	
	combination that is to be processed.	
Add Member	Allows user to select the 2nd member of	SCIMS Selection Screen
	the combination to be processed.	will be displayed to select
		the 2nd member of the combination. After the 2nd
		member is selected, this
		option is not available.
Action Buttons	Submit	Add Combination For
Action Duttons	Duomit	Customer Verification
		Screen will be displayed.
	Cancel	All Combinations For
		Customer Screen will be
	Reset	displayed without
		processing the combination.

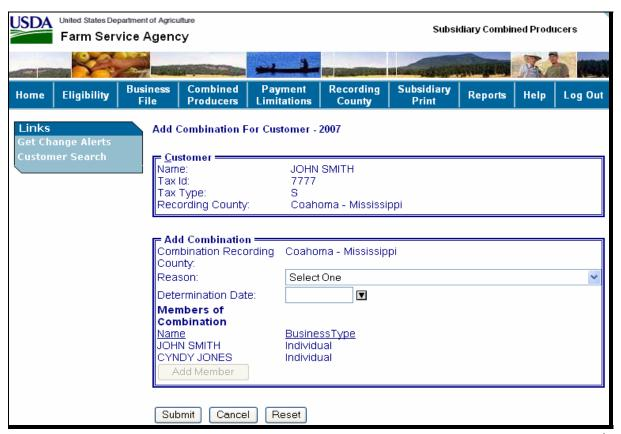
B Selecting Combined Producer

On the Add Combination For Customer Screen, CLICK "Add Member" to add the 2nd member of the combination. SCIMS Customer Search Page will be displayed. User will enter information by:

- type
- name
- tax ID
- other.

Select the customer on the subsequent Search Results Screen. If customer is **not** in SCIMS, the customer **must** be added in SCIMS according to 1-CM.

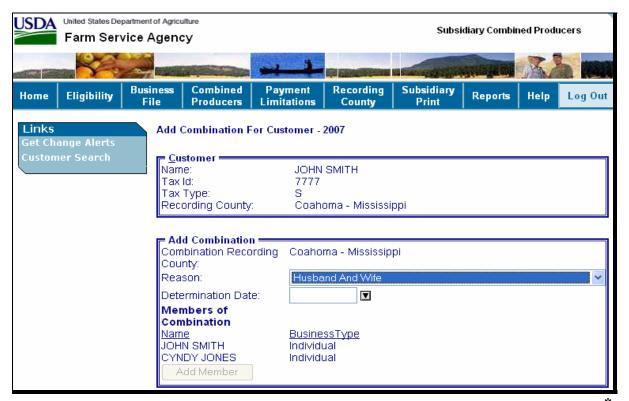
When the 2nd member has been selected, the following screen will be displayed with both members of the combination listed under "Members of Combination".



C Selecting Combination Reason

After users select a customer, CLICK "Reason" drop-down box (see paragraph 164), to select the correct combination reason.

Note: In the following example, user selected "Husband and Wife" as the combination reason.



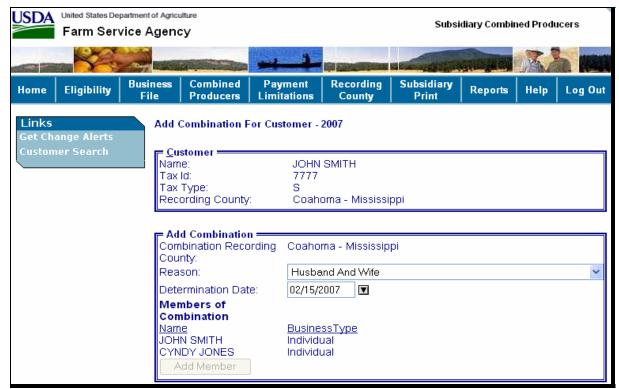
*--163 Creating Combinations (Continued)

D Selecting the Determination Date

Enter the date that COC:

- determined that the 2 producers were combined
- or designee signed the CCC-503A.

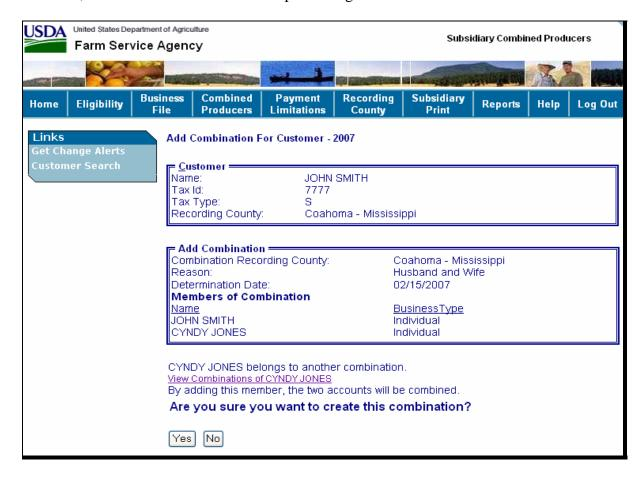
Note: For dataload, County Offices have the option of dataloading the determination date or leaving the entry blank.



E Completing the Combination

If "Submit" is selected, the Add Combination For Customer Verification Screen will be displayed with the question, "Are you sure you want to create this combination?". Users can CLICK 1 of the following:

- "View Combinations of (Customer's Name)", if applicable
- "Yes", to complete the combination
- "No", to exit the combination before processing.



Note: In this example, the combined producer, Cyndy Jones has other combinations. If users CLICK "View Combinations of Cyndy Jones" the screen will be redisplayed with Cyndy Jones's other combinations displayed at the bottom. The "View Combinations" link will **not** display if there are no other combinations for the combined producer.--*

E Completing the Combination (Continued)

If users CLICK "Yes", the All Combinations For Customer Screen will be displayed with the message, "Combination was successfully created."



F Viewing the Completed Combination

When the combination is completed, the All Combinations For Customer Completion Screen will be displayed with the following information.

Field/Button	Description
Info	Provides the status of the combination.
Customer	Identifies the selected customer.
Direct	Displays the customer (Cyndy Jones in this example) that was combined
Combinations	with the selected customer.
Indirect	Displays any combinations that the combined customer (Cyndy Jones in
Combinations	this example) has that are indirectly combined with the selected
	producer.

G Downloading to System 36

Combined records will be immediately downloaded to System 36 for all counties that are linked in SCIMS for either customer in the combination when the combination has completed.--*

*--164 Combination Reasons

A Overview

The Add Combination For Customer Screen instructs users to select a reason to combine the 2 selected customers. In the web-based combination software, reasons are producer and business type specific.

Note: See 1-PL for **all** combination policy.--*

164 Combination Reasons (Continued)

B Reason Codes

The following provides:

- Add Combination For Customer Screen "Reason" drop-down box codes
- 1-PL paragraph references that contain the reasons for combinations.

Note: The information is specific to the business type of the selected customer in the "Customer" box.

Selected Customer	Possible Combination Reason	1-PL Paragraph Reference
Individual	Husband and Wife	253
marvidual	Individual Operating as a Small Business	113
	Majority Interest in an Entity	313
	Sole Beneficiary (in a Trust)	363
	Heir and Estate	332
	Grantor and Revocable Trust	363
	Minor Child and Parent/Guardian	254
	Requested "1 Person" Joint Operation	293
	Combined Members Have Majority Interest	313
Individual Operating as a Small Business	Individual Operating as a Small Business	113
Corporations, Limited Liability	Majority Interest in an Entity	313
Company, Limited Partnership	Common Members with Majority Interest in Multiple Entities	313
	Requested "1 Person" Joint Operation	293
	Sole Beneficiary	363
	Combined Members Have Majority Interest	313
Trust Revocable	Sole Beneficiary	363
	Grantor and Revocable Trust	363
	Requested "1 Person" Joint Operation	293
	Majority Interest in an Entity	313
	Combined Members Have Majority Interest	313
Trust Irrevocable	Sole Beneficiary	363
	Requested "1 Person" Joint Operation	293
	Combined Members Have Majority Interest	313
Estate	Heir and Estate	332
	Requested "1 Person" Joint Operation	293
	Majority Interest in an entity	313
	Sole Beneficiary	363
	Combined Members Have Majority Interest	313
State and Local Government	Combined State Entity	256
	Sole Beneficiary	363
Churches, Charities, and	Organization and Parent Organization	256
Non-Profit Organizations	Sole Beneficiary	363

165-175 (Reserved)

*--Section 3 Updating and Decombining Combined Producer Records

176 Updating Combined Producer Records

A Overview

A system has been developed to update certain functions of the web-based combination software.

B Updating Functions

The web-based combination software update functions available are the combined producer:

- payment limitation allocation in paragraph 177 and 178
- recording county in paragraph 179 and 180.--*

*--177 Combined Producer Payment Limitation Allocation

A Background

In the past, dividing a specific program's payment for producers involved in a combination was only done for combined State entities. As a function of the web-based combination system, division of a specific program's payment for producers involved in a combination will now be available for any combination.

B Policy

Producers involved in a combination may choose to allocate a specific program's payment limitation to members involved in a combination. Combination allocations may be processed if all of the following apply:

- members of a combination will receive program payments
- the members of the combination agree collectively to divide the program payments.

Note: A form is being developed to document the agreement between the combined producers for division of payments. This form is **not** required for State entities.

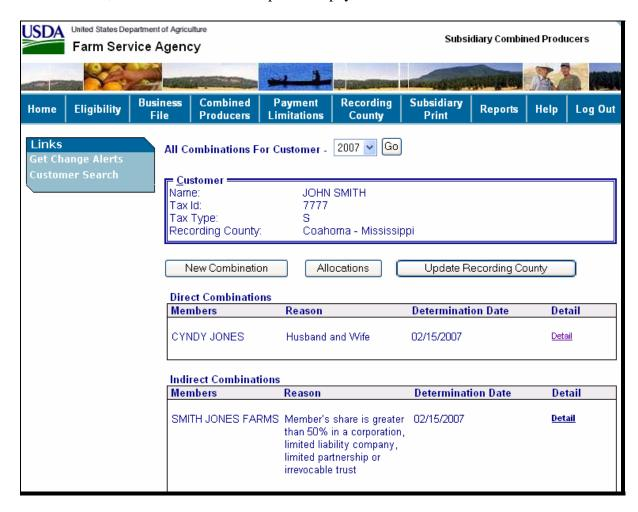
C Using Web-Based Payment Limitation Software

The web-based combination software provides the initial release of the web-based payment limitation software. Producers have the option of designating an allocation or allowing payments to be processed in the order in which the payments are issued.--*

*--178 Updating the Combined Producer Payment Limitation Allocation

A Accessing the Combined Producer Payment Limitation

On the All Combinations For Customer Screen (see paragraph 162 for access), CLICK "Allocations", to access the combined producer payment limitation allocation.

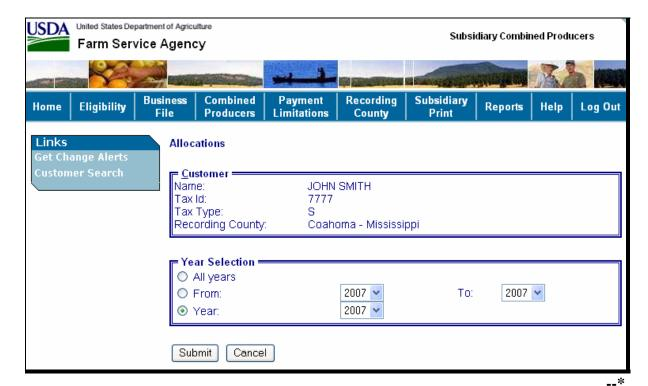


The Allocations Years Selection Screen will be displayed.--*

*--178 Updating the Combined Producer Payment Limitation Allocation (Continued)

B Allocation Change Year Selection

The following is an example of the Allocations Year Selection Screen to make an allocation change.



*--178 Updating the Combined Producer Payment Limitation Allocation (Continued)

B Allocation Change Year Selection (Continued)

The Allocations Year Selection Screen displays the following information/options.

Field/Butto	Description	Action
n		
Customer	Identifies selected customer.	
Year	Allows user to select 1 of 3 methods to	User selects 1 of the available
Selection	change payment limitation allocation.	options.
All Years	Allows user to control payment limitation	
	allocations for all available years.	
From	Allows user to select a range of years to	User selects a range of years.
	control the payment limitation allocation.	
Year	Allows user to select a specific year to	User selects a specific year.
	control the payment limitation allocation.	
Submit	Continues the allocation process.	Allocations Program Selection
		Screen will be displayed.
Cancel	Ends the allocation process.	All Combinations For
		Customer Screen will be
		displayed without processing
		the payment limitation
		allocation.

__*

*--178 Updating the Combined Producer Payment Limitation Allocation (Continued)

C Allocation Change Program Selection

After users CLICK "Submit" on the Allocations Year Selection Screen, the Allocation Program Selection Screen will be displayed.

USDA		f States Department of Agriculture Subsidiary Combined Producers					ucers		
				-1		La Racing de Nation		X	h (SI
Home	Eligibility	Business File	Combined Producers	Payment Limitations	Recording Count y	Subsidiary Print	Reports	Help	Log Out
	ange Alerts ner Search	Rec		7777 S	SMITH oma - Mississi	ippi			
			Direct Paymei Noninsured C Program Trade Adjustn	Reserve Progr	ssistance 🗌	Crop Disaster Direct and Cou Direct Paymen Price Support Tree Assistand	unter-Cyclic ts - Regular	ŭ	am -
		0	rmat ———— By Year By Program						

C Allocation Change Program Selection (Continued)

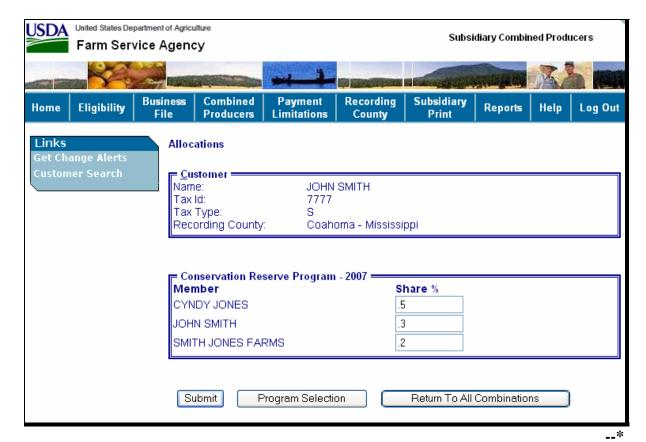
The Allocations Program Selection Screen displays the following information/options.

Field/Button	Description	Action		
Customer	Identifies the selected customer.			
Selected Year	Identifies the years selected or range of			
	years selected from the previous screen.			
Program	Identifies the programs that are available.	User selects specific		
Selection		programs or "All".		
	Note: The programs on this sample screen			
	are for example only and may not			
	reflect actual program names.			
All Programs Allows user to control payment limitation		User selects "All		
	allocation for all available programs.	Programs ". All other		
		programs are grayed out		
		and not available for		
G :C	A11	selection.		
Specific	Allows user to control payment limitation	User selects 1 or more		
Programs	allocation for a specific program.	programs.		
Format	Allows user to select how the programs will	User selects 1 of the		
D. W	be displayed.	available formats.		
By Year	Allocations Screen will be displayed with	User selects " By Year " from the list.		
Dry Duo onom	programs grouped by year. Allocations Screen will be displayed with			
By Program		User selects "By		
	programs in program order.	Program " from the list.		
	Note: Since 2007 is the only year available,			
	"By Year" and "By Program" will			
	result in the same display.			
Submit	Continues the allocation process.	The Allocations Change		
	Continues the anothern process.	Screen will be		
		displayed.		
Year Selection	Stops the allocation process.	The Allocations Year		
		Selection Screen will be		
		displayed without		
		making any change to		
		producer's allocation.		

D Making the Allocation Change

After users CLICK "Submit" on the Allocations Program Selection Screen, the Allocations Change Screen will be displayed

Example: CRP was selected.



D Making the Allocation Change (Continued)

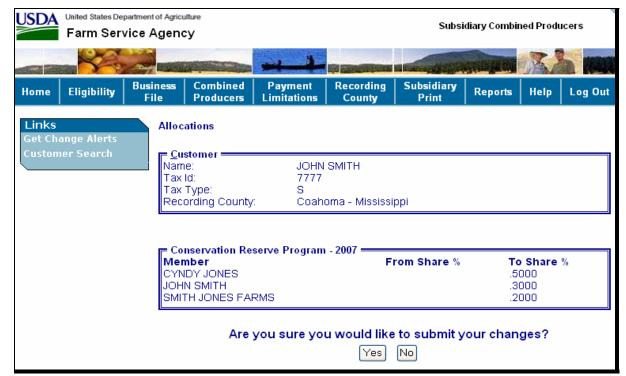
The Allocations Change Screen displays the following information/options.

Field/Button	Description	Action
Customer	Identifies the selected customer.	
Selected	Identifies selected programs and	Enter each share in "Share %" box.
Program	lists all members that are directly	
	or indirectly related. Shares must :	Example: Cyndy Jones agreed to
		.5 of the CRP limit, John
	• be entered in the x.xxx format	Smith agreed to .3 of the
	• equal 1.000 when totaled.	CRP limit, and Smith
		Jones Farms agreed to
	A producer may be designated a	.2 of the CRP limit.
	"zero" share.	
Submit	Continues the allocation process.	Completes the allocation.
Program	Stops the allocation process.	Allocations Program Selection Screen
Selection		will be displayed without making any
		change to the producer's allocation.
Return to All	Stops the allocation process.	All Combinations For Customer
Combination		Screen will be displayed without
		making any change to the producer's
		allocation.

--*

E Completing the Allocation Change

After users CLICK "Submit" on the Allocations Change Screen, the Allocations Change Verification Screen will be displayed with the question, "Are you sure you would like to submit your changes?"



E Completing the Allocation Change (Continued)

The Allocations Change Verification Screen displays the following information/options.

Field/Button	Description	Action
Customer	Identifies the selected customer.	
Selected	Identifies the selected program and lists:	
Program		
	all members that are directly or	
	indirectly related	
	• share that was updated by the user.	
Yes	Continues the allocation update.	Allocations Change Completion
		Screen will be displayed with
		records updated.
No	Stops the allocation process.	Allocations Change Screen to
		enter shares for the selected
		program will be displayed
		without making an update to the
		allocation.

--*

F Displaying the Completed Allocation Change

After users CLICK "Yes" on the Allocations Change Verification Screen, the Allocations Change Completion Screen will be displayed with the completed allocation change.

USDA	United States Department of Agriculture Farm Service Agency			Subs	sidiary Combii	ned Prod	ucers		
				-1		N. B. Married S. N. A.	AND DESCRIPTION OF THE PERSON	N	
Home	Eligibility	Business File	Combined Producers	Payment Limitations	Recording County	Subsidiary Print	Reports	Help	Log Out
	ange Alerts		cations						
Custom	ner Search	Nan Tax Tax		7777 S	I SMITH noma - Mississi	iopi			
	Conservation Reserve Program - 2007								
		Me	ember	30170 1 10 31	S	Share %			
	CYNDY JONES .5000 JOHN SMITH .3000 SMITH JONES FARMS .2000								
		[5	Submit F	Program Selection	ion	Return To All	l Combinatio	ns)

A Background

Centralization of the combined producer database allows an easier system of recording and updating combined producers. Since only 1 county establishes a combination, a need for a combined recording county was developed to control updates to the combined producer account.

B Policies/Guidelines

The combined producer recording county:

- as general rule, is the county where COC approves the CCC-503A and dataloads the combination in the combined software
- is the county that 1st processes the combined action in the web-based combination system
- is responsible for all actions relating to that combination

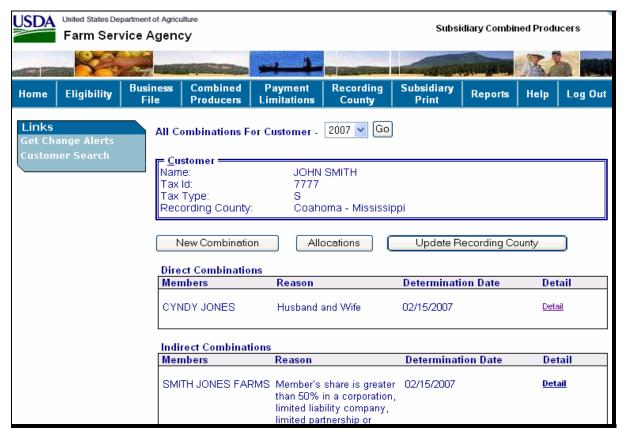
Note:Combined non-recording counties may combine members into a super combination; however, the combined recording county still retains control of the combination.

- is the **only** county that may process a decombination of members in a parent or super combination
- is the **only** county that may update the combined producer recording county
- may be updated.

Note: Occasionally 2 super combinations, with previously established recording counties, may have members combined. In these cases, the recording county for the new super combination will be the county that processed the combination that created the new super combination. As with other combinations, the combined recording county may be updated.--*

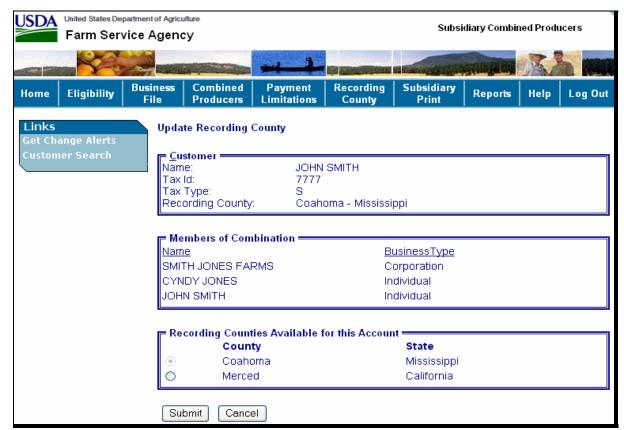
A Accessing the Update Combined Producer Recording County Screen

On the All Combinations For Customer Screen (see paragraph 162 for access), CLICK "Update Recording County".



B Combined Producer Recording County Updating

The following is an example of the Update Recording County Screen for combined producers.



B Combined Producer Recording County Updating (Continued)

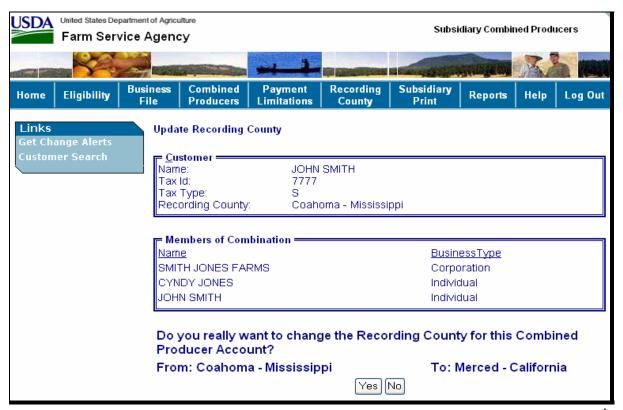
The Update Recording County Screen displays the following information/options.

Field/Button	Description	Action
Customer	Identifies the selected customer.	
Members of	Identifies any member of a combination	
Combination	that is directly or indirectly combined	
	with the selected customer.	
Recording	Identifies any county that:	
Counties		
Available for this	• is legacy linked in SCIMS to any	
Account	producer in the "Members of	
	Combination" box	
	• can be the combined producer	
	recording county.	
Submit	Begins the completion process for	Update Recording County
	updating the recording county.	Verification Screen will be
		displayed.
Cancel	Stops the update of recording county	All Combinations For
	process.	Customer Screen will be
		displayed without updating
		the combined producer
		recording county.

C Completing the Combined Producer Recording County Update

After users CLICK "**Submit**" on the Update Recording County Screen, the Update Recording County Verification Screen will be displayed with the question, "Do you really want to change the Recording County for this Combined Producer Account?"

Note: If users CLICK "Yes", all control of this combination passes to the new combined recording county.



*--180 Updating the Combined Producer Recording County (Continued)

C Completing the Combined Producer Recording County Update (Continued)

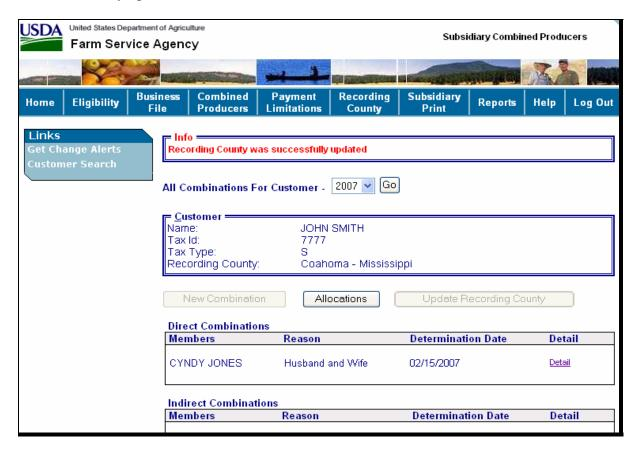
The Update Recording County Verification Screen displays the following information/options.

Field/Button	Description	Action
Customer	Identifies the selected customer.	
Members of	Identifies any member of a combination	
Combination	that is directly or indirectly combined	
	with the selected customer.	
Display	Displays the proposed change of	
	combined producer recording county.	
Yes	Continues the change of combined	All Combinations For Customer
	recording county.	Screen with the message
		"Recording County was
		successfully updated" will be
		displayed.
No	Stops the change of combined recording	Update Recording County
	county.	Screen will be displayed
		without updating the combined
		producer recording county.

--*

D Displaying the Completed Combined Producer Update of Recording County

After users CLICK "Yes" on the Update Recording County Verification Screen, the All Combinations For Customer Screen will be displayed with the message, "Recording County was successfully updated".



Note: The following will be displayed after the combined producer recording county is updated:

- recording county in the "Customer" box still notes that the subsidiary recording county is still the same
- "New Combination" is grayed out because any action to this producer **must** be processed in the combined recording county
- "Update Recording County" is grayed out because any action to this producer **must** be processed in the combined recording county.--*

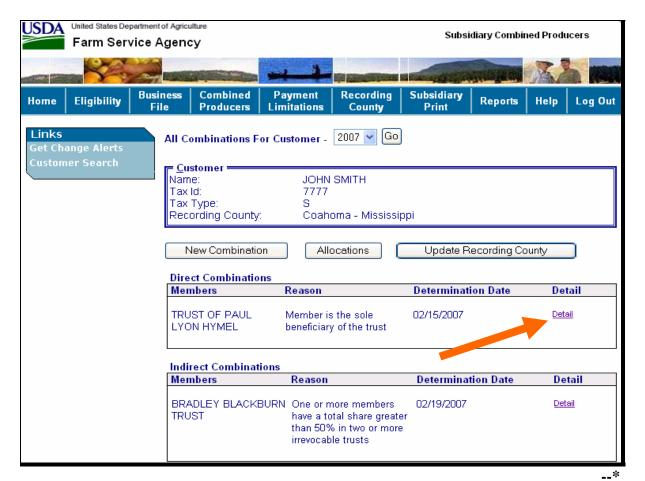
181, 182 (Reserved)

A Overview

To see direct combination details, on All Combinations For Customer Screen, users CLICK "Detail".

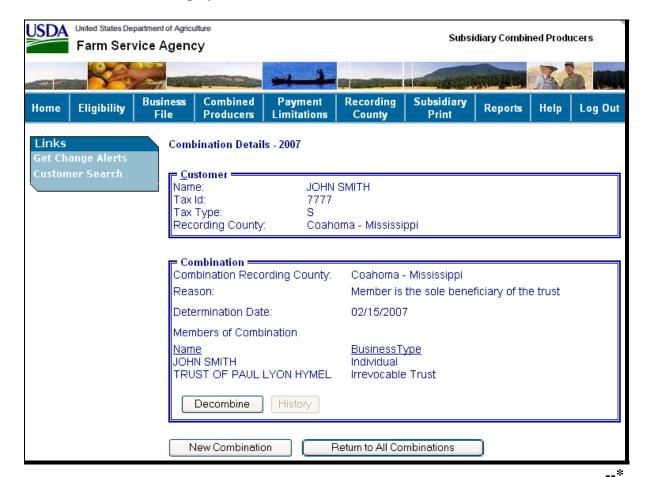
B Displaying Direct Combination Detailed Information

On the All Combinations For Customer Screen (see paragraph 162 for access), for the member of the direct combination, CLICK "Detail".



B Displaying Direct Combination Detailed Information (Continued)

After users CLICK "Detail" on the All Combinations For Customer Screen, Combination Details Screen will be displayed.



B Displaying Direct Combination Detailed Information (Continued)

The Combination Details Screen displays the following information/options.

Field/Button	Description	Action
Customer	Identifies the selected customer.	
Combination	Lists specific information about a specific	
	direct combination.	
Combination	Identifies the combination recording county	
Recording	for this combination.	
County		
Reason	Identifies the reason this producer and the selected producer were combined.	
Determination	Identifies the date that COC or designee	
Date	approved CCC-503A.	
Members of	Identifies the 2 members of this specific	
Combination	direct combination.	
Decombine	Provides access to the decombination option.	Decombine a Producer Screen is displayed (see paragraph 185).
History	A future enhancement will allow users to	
(grayed out)	view the history of this combination.	
New	Begins the process of a combination for the	Add Combination For
Combination	selected customer.	Customer Screen (see
		paragraph 163) will be
		displayed.
Return to All	Ends the "Detail" inquiry.	All Combinations For
Combinations		Customer Screen for the
		selected customer (see
		paragraph 162) will be
		displayed.

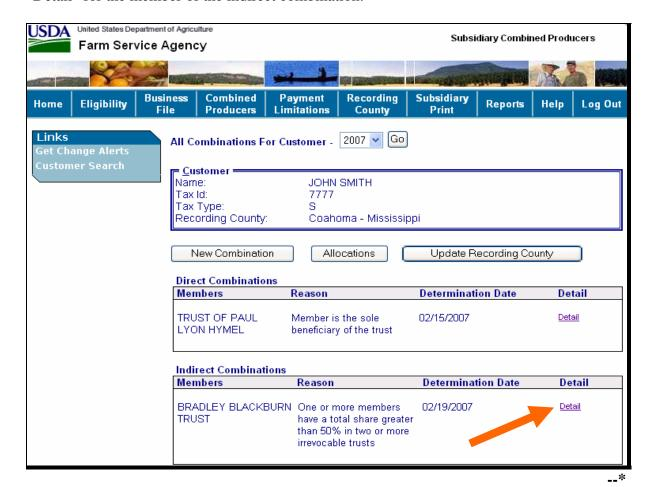
__*

A Overview

To access the details of a combination, users CLICK "Details" on the All Combinations For Customer Screen.

B Displaying Indirect Combination Detailed Information

On the All Combinations For Customer Screen (see paragraph 162 for access), CLICK "Detail" for the member of the indirect combination.



B Displaying Indirect Combination Detailed Information (Continued)

After users CLICK "Detail" on the All Combinations For Customer Screen, the Combination Details Screen will be displayed.



B Displaying Indirect Combination Detailed Information (Continued)

The Combination Details Screen displays the following information/options.

Field/Button	Description	Action
Customer	Identifies the selected customer.	
Combination	Lists specific information about this	
	direct combination.	
Combination	Identifies the combination recording	
Recording	county for this combination.	
County		
Reason	Identifies the reason this producer and	
	the selected producer were combined.	
Determination	Identifies the date that COC or designee	
Date	approved CCC-503A.	
Members of	Identifies the 2 members of this direct	
Combination	combination.	
Decombine	User cannot decombine because neither	
(grayed out)	member of the combination is the	
	identified customer.	
History	A future enhancement will allow users	
(grayed out)	to view the history of combinations.	
New	Users cannot begin a new combination	
Combination	for either producer in this indirect	
(grayed out)	combination because neither producer is	
	the selected customer.	
Return to All	Ends the "Detail" inquiry.	All Combinations For Customer
Combinations		Screen will be displayed for the
		selected customer (according to
		paragraph 162).

__%

*--185 Decombinations

A Overview

Decombinations are used to remove a member from a combined producer record.

B When Decombinations Are Performed

County Offices perform decombinations when producers are removed from an existing combination.

C Decombination Rule

To successfully decombine a producer from a combination, users **must** access the combined software from the combined recording county. **Only** users in the combined recording county may take any action on a combined producer record.--*

*--186 Decombining Producers

A Overview

When COC or designee approves a CCC-503A and a producer ceases to be a member of a combination, County Offices **must** access the web-based combination software to decombine that producer.

B Accessing the Web-Based Combination Software to Decombine a Producer

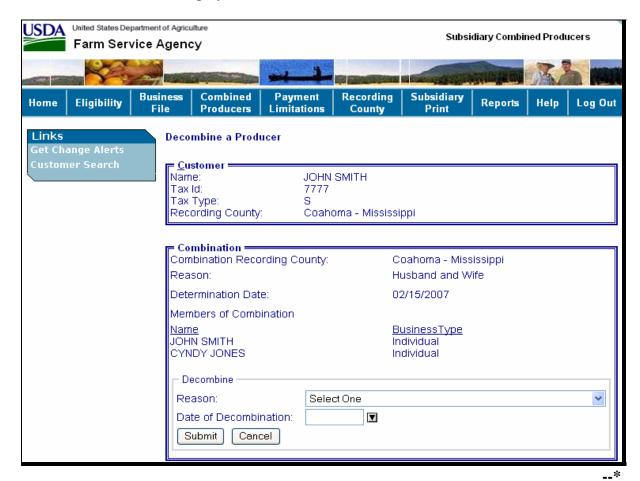
On the Combination Detail Screen (see paragraph 183 for access), CLICK "Decombine" to initiate the decombination for the producer.



*--186 Decombining Producers (Continued)

C Updating the Decombination

After users CLICK "Decombine" on the Combination Detail Screen, the Decombine a Producer Screen will be displayed.



C Updating the Decombination (Continued)

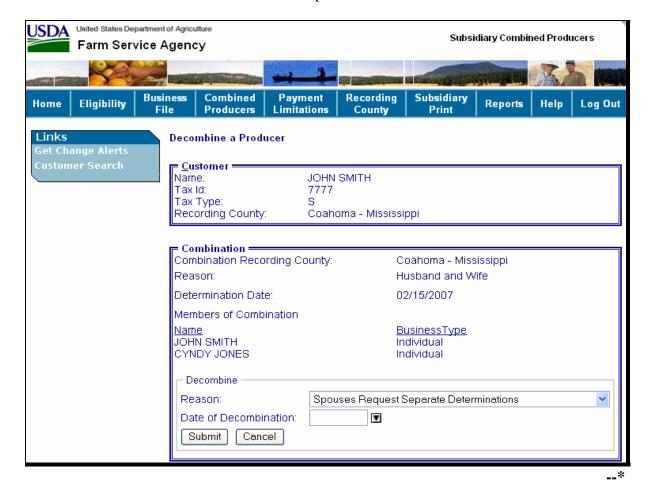
The Decombine a Producer Screen displays the following information/options.

Field/Button	Description	Action
Customer	Identifies the selected customer.	
Combination	Identifies certain aspects of the combined producer record as recorded according to paragraph 163.	
Decombine	Allows users to select the decombination reason and date of determination.	
Submit	Continues the decombination process.	Decombine a Producer Screen will be re-displayed.
Cancel	Stops the decombination process.	Combination Details Screen will be displayed without decombining the combined producer.

--*

D Selecting the Decombination Reason

Decombination reasons are listed in the drop-down box (see paragraph 187 for decombination reasons). On the Decombine a Producer Screen, users shall select the correct decombination reason from the "Reason" drop-down box.



E Date of Determination Selection

Users enter the date that COC made the determination that the 2 producers are decombined and COC or designee approved CCC-503A. Users CLICK either of the following:

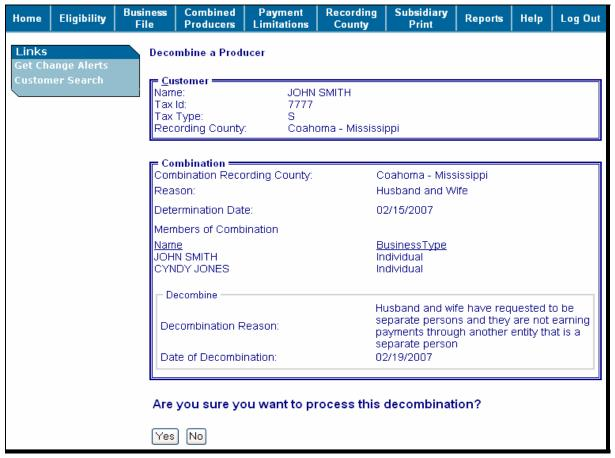
- "Submit", if all information is correct
- "Cancel", to return to the Combination Details Screen.



F Completing the Decombination

After users CLICK "**Submit**" on the Decombine a Producer Screen to complete the decombination, the Decombine a Producer Verification Screen will be displayed with the message, "Are you sure you want to process this decombination?" will be displayed. Users have the following 2 options.

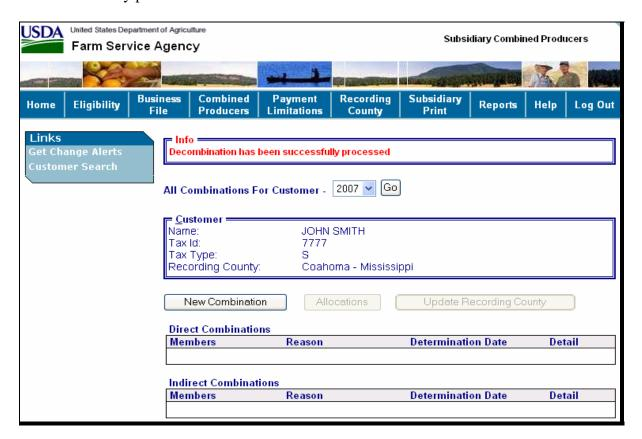
Selection	Action
Yes	Completes the decombination.
No	Decombine a Producer Screen will be displayed without processing the
	decombination.



*--186 Decombining Producers (Continued)

F Completing the Decombination (Continued)

If users CLICK "Yes" on the Decombine a Producer Verification Screen, the All Combinations For Customer Screen will be displayed with the message, "Decombination has been successfully processed".



G Viewing the Completed Combination

When the decombination is completed the All Combinations For Customer Screen will be displayed with the following information.

Field/Button	Description	
Info	Provides the status of the decombination.	
Customer	Identifies the selected customer.	
Direct	Identifies the direct combinations of the selected customer.	
Combinations		
	Note: This box is blank in this example because the selected customer	
	has no other direct combinations.	
Indirect	Identifies the indirect combinations of the selected customer.	
Combinations		
	Note: This box is blank in this example as the selected customer has no	
	other indirect combinations	

*--187 Decombination Reasons

A Overview

The Decombine a Producer Screen instructs users to select a reason to decombine the 2 selected customers. In the web-based combination software, reasons are producer and business type specific.

Note: See 1-PL for **all** combination policy.--*

B Reasons

The following table details the reason codes that will populate the "Reason" drop-down box on the Decombine a Producer Screen. Information is specific to the business type of the selected customer in the "Customer" box.

Producers	Possible Decombination Reasons
II	No Longer Married
II	Spouses Request Separate Determination
I	Interest Prior to Marriage
I	Error
	No Longer Sole Owner
a Small Business I	Deleted Producer
I	Error
Majority Interest in	No Majority Shareholders
Entity I	Deleted Producer
I	Error
Sole Beneficiary I	Deleted Producer
I	Error
Heir and Estate I	Deleted Producer
I	Heir and Estate are No Longer Combined
I	Error
Grantor and Revocable I	Deleted Producer
Trust	Error
Minor Child and	Minor is Emancipated
Parent/Guardian S	Specific Minor Combination Required
I	Error
Combined State Entity S	State Affiliation Terminated
I	Error
Common Members N	Multiple Entities No Longer Share Majority Members
with Majority Interest I	Deleted Producer
in Multiple Entities I	Error
Common Members N	Multiple Entities No Longer Share Majority Members
with Majority Interest I	Deleted Producer
in Irrevocable Trust I	Error
Common Members Multiple Entities No Longer Share Majority Members	
with Majority Interest I	Deleted Producer
in Revocable Trust I	Error
Organization and (Organization and Parent Organization No Longer Affiliated
	Error
	No Longer a "1 Person" Joint Operation
_	Deleted Producer
_	Error
*Combined Members N	No Majority Share Holders
<u> </u>	Error*

Note: See Exhibit 2 for definition of <u>deleted producer</u>.

A Background

Occasionally, a producer that producer has CCC-503A approved by COC or designee that has been combined with another producer, will no longer have farming interest.

B Automatic Decombination

The web-based combination system will automatically decombine a producer, if that producer's legacy link in SCIMS is removed for all counties.

IF all of a producer's legacy links in	
SCIMS are removed and the other	
producer in the combination has	THEN the combination is automatically
no other direct or indirect combinations	decombined.
other direct or indirect combinations	decombined
	• if necessary, the combined recording county is re-assigned to the county with the lowest State and county code.

--*

189-200 (Reserved)

Part 6 (Reserved)

201-300 (Reserved)

Part 7 Reports

301 Eligibility Report

A Overview

*--The web-based system, because it has more capacity and capability, is much more flexible in regards to reports. This flexibility allows users to build their own reports. Users can select, from a list of items, the information to be displayed on the report. A query process is used to search and build the report.

B Plan for Report Development

The Subsidiary Print is the first report to be developed for the subsidiary system. See paragraph 303.

Additional information, such as combined producer data and joint operation and entity member information will be added to the Subsidiary Print once these processes are implemented in the web-based system.

Ad-hoc report options will be added that allow users to "query" subsidiary data that is not included on the Subsidiary Print.--*

* * *

302 (Withdrawn--Amend. 3)

*--303 Subsidiary Print Report

A Introduction

Subsidiary print:

- shows the eligibility certifications, determinations, and farm and tract information for a producer
- allows users to view and/or print information about a selected producer.

B Accessing Subsidiary Print Selection Screen

Access the Subsidiary Print Selection Screen according to the following table.

Step	Action
1	Access the subsidiary web-based application by either of the following methods:
	 typing the URL https://indianocean.sc.egov.usda.gov/Subsidiary clicking on "Subsidiary" from the FSA Applications Web Page on the FSA
	Intranet.
2	Click on "Customer Search" to access the SCIMS search page.
3	Select a SCIMS customer by entering either of the following and clicking "Search":
	tax ID number and ID type
	• customer name.
4	Click the "Subsidiary Print" tab at the top of the subsidiary web page.

__*

303 Subsidiary Print Report (Continued)

C Subsidiary Print Selection Process

The Subsidiary Print selection process allows the user to decide the information that will be displayed/printed on the report. The user can select different options based on the following criteria:

- "Number of years to print"
- "Fields to print".

The user makes selections by clicking on the checkbox next to the desired selection. Once an option is selected, a check mark will be displayed in the checkbox.

Following is an example of the Subsidiary Print Selection Screen.

United States Department of Agriculture USDA **Subsidiary Print** Farm Service Agency Combined Payment Recording Subsidiary Business Eligibility Help Log Out Home Reports Producers Limitations County Print File Links <u>C</u>ustomer: ustomer Search Name: JOHN SMITH Tax Id: 7777 S Tax Type: Recording County: Coahoma - Mississippi Number of years to print, maximum 3 years = **1999** 2000 2001 2002 2004 2003 2005 2006 2007 Eields to print ✓ SCIMS ☑ Eligibility □ Combined ☐ Farm/Tract O all bad tracts tracts with exceptions Submit

D Number of Years to Print Option

The "Number of years to print" option allows the user to select to print 1999 through current year data. At least 1 year, but no more than 3 years, must be selected. The selected years do not have to be consecutive.

--Note: Combined producer information before 2007 is not available in the web-based subsidiary system. See 2-PL for combined information before 2007.--

E Fields to Print Option

The "Fields to print" option allows the user to select the data that will be printed. Users can select from the following:

- "SCIMS"
- "Eligibility"
- •*--"Combined"--*
- "Farm/Tract".

Type of			
Information	What Will Be Displayed/Printed	Default Information	
SCIMS	• Producer's business type for each year selected	SCIMS is the default.	
	under "Number of years to print" option.		
		Note: To remove the	
	Citizenship Country/Originating County.	selection, the	
		user must	
	Resident Alien flag.	CLICK on the	
		checkbox to	
	SCIMS legacy links.	remove the	
		check mark.	
Eligibility	• Recording county name, address, and telephone number.	Eligibility is the default.	
	Eligibility certifications and determinations for	Note: To remove the	
	each year selected under "Number of years to	selection, the	
	print" option.	user must	
		CLICK on the	
	Note: See Part 3 for additional information on	checkbox to	
	eligibility certifications and	remove the	
	determinations.	check mark.	

E Fields to Print Option (Continued)

Type of		Default
Information	What Will Be Displayed/Printed	Information
Combined	 Combined recording county name, address, and telephone number. 	"Combined" is not a default selection.
	 All direct combinations associated with the selected producer. If there are no direct combinations, then "None" will be displayed. Direct combination information displayed includes: producer 	Users must CLICK "Combined" radio button to have the combined information
	• last 4 digits of tax ID and tax ID type	displayed.
	• combination reason	
	 determination date (entry will be blank if record was loaded during dataload of combined producers). 	
	All indirect combinations associated with the *selected producer. If there are no indirect combinations, then "None" will be displayed. Indirect combination information displayed* includes:	
	• producer	
	• last 4 digits of tax ID and tax ID type	
	combination reason	
	 determination date (entry will be blank if record was loaded during data load of combined producers). 	
	Note: If a year is selected before 2007, then the Direct and Indirect Combination box will be displayed with the message "Not Available" as all records before 2007 are maintained in System 36. See 2-PL for this information.	

E Fields to Print Option (Continued)

Type of			D	efault
Information	What Will Be Displayed/Printed			rmation
Farm/Tract	IF	THEN	"Bad tracts" is	
	"all" is	all nationwide farm and tract	the default.	
	selected	information applicable to the selected		
		producer for each year selected under	Note:	То
		"Number of years to print" option will		change
		be displayed/printed.		the
	"bad tracts"	only farm and tract information for		selection,
	is selected	farms and/or tracts * * * with a		the user
		producer exception of "appeal rights' or		must
		"appeal rights exhausted" in the Farm		CLICK
		Records Management System for each		"all"
		year selected under "Number of years		radio
		to print" option will be		button.
		displayed/printed.		
	"tracts with	only farm and tract information for		
	exceptions"	farms and/or tracts with any producer		
		exception in the Farm Records		
		Management System for each year		
		selected under "Number of years to		
		print" option will be displayed/printed.		

Note: Until Farm Records Management Systems has resolved a problem that causes some producer tract level and farm level exceptions to be different, a line will print on the Subsidiary Print for each tract associated with each producer selected that shows farm level exceptions.

F Printing the Subsidiary Print

After selections are complete, CLICK "Submit" to display the report.

Note: The speed and time to display a report will vary based on the options that were selected. The more complex the request, the more time required for the report to be displayed.

Print the report using either of the following methods:

- CLICK "Print" at the bottom of the report
- CLICK "File" on the tool bar and then CLICK "Print".

303 Subsidiary Print Report (Continued)

G Future Additions

Currently, payment limitation and business file data is only available on System 36 and, therefore, will not be printed on the Subsidiary Print. Until this data is added to the web, both the Subsidiary Print and the MABDIG must be printed to obtain all subsidiary data. The MABDIG can be printed according to 2-PL, paragraph 351.

Date: 10-1-2008

Tax ID Number: 9876S

303 Subsidiary Print Report (Continued)

*--H Producer Subsidiary Print Report Example

Following is an example of the Producer Subsidiary Print Report.

United States Department Of Agriculture Farm Service Agency Producer Subsidiary Print

JOHN SMITH 123 MAIN STREET SPRINGFIELD, MA 12345

Phone Number: (413) 329-3269

SCIMS Information

Business Type Information

2009IndividualCitizenship Country - UNITED STATES2008IndividualResident Alien Flag - N/A

2007 Individual SCIMS Links

Hampden - Massachusetts

Summary Eligibility Information

Recording County: Hampden - Massachusetts Office Phone: (413)585-1000 x2 195 RUSSELL ST HADLEY, MA 01035-9521

	2009	2008	2007
AD-1026	Certified	Certified	Certified
Actively Engaged-Determination	Actively Engaged		
Actively Engaged - 2002 Farm Bill	Actively Engaged	Actively Engaged	Actively Engaged
Suspended Producer	Not Suspended	Not Suspended	Not Suspended
AGI - 2002 Farm Bill	Compliant - CCC-526 C	Compliant - CCC-526	Compliant - CCC-526
AGI - Commodity Program	Compliant - Producer		(8)
AGI - Direct Payment	Compliant - Producer	19	
AGI - Conservation Program	Compliant - Producer		
Beginning Farmer or Rancher	No	No	
Cash Rent Tenant-Determination	Eligible	Eligible	Eligible
Cropland Factor	1.0000	1.0000	1:0000
Conservation Compliance-Farm/Tract	In Compliance	In Compliance	In Compliance
Highly Erodible Land Conservation	Compliant	Compliant	Compliant
Planted Converted Wetland	Compliant	Compliant	Compliant
Converted Wetland	Compliant	Compliant	Compliant
Controlled Substance	No Violation	No Violation	No Violation
Delinquent Debt	No	No	No
Federal Crop Insurance	Requirements Met	Requirements Met	Requirements Met
Foreign Person	Not Applicable	Not Applicable	Not Applicable
Fraud - including FCIC Fraud	Compliant	Compliant	Compliant
Gross Revenue for Disaster			
Gross Revenue for NAP	6.5	Not Filed	Not Filed
Limited Resource Farmer or Rancher	No	No	
NAP Non Compliance	Compliant	Compliant	Compliant
Permitted Entity - 2002 Farm Bill	Yes	Yes	Yes
Person Eligibility - 2002 Farm Bill	COC Determination Completed	COC Determination Completed	COC Determination Completed
SDA - Racial, Ethnic and Gender	No	No	
SDA - Ethnic and Racial but NOT Gender	No	No	
Last Updated	October 1, 2008	August 31, 2008	September 15, 2007

303 Subsidiary Print Report (Continued)

*--H Producer Subsidiary Print Report Example (Continued)

Date: 10-1-2008 United States Department Of Agriculture Farm Service Agency **Producer Subsidiary Print** JOHN SMITH Tax ID Number: 9876S 123 MAIN STREET Phone Number: (413) 329-3269 SPRINGFIELD, MA 12345 **Combined Producer Information** 2009 Combined Recording County: Hampden - Massachusetts 195 RUSSELL ST Office Phone: (413)585-1000 x2 HADLEY, MA 01035-9521 **Direct Combinations** Producer Tax ID Combination Reason Determination and Type Date SMITH FARMS INC 1485 E 09/15/1998 Majority Interest in Entity Indirect Combinations Tax ID Combination Reason Determination Producer and Type Date None 2008 195 RUSSELL ST Combined Recording County: Hampden - Massachusetts Office Phone: (413)585-1000 x2 HADLEY, MA 01035-9521 **Direct Combinations** Producer Tax ID Combination Reason Determination Date and Type SMITH FARMS INC 1485 E Majority Interest in Entity 09/15/1998 **Indirect Combinations** Producer Tax ID Combination Reason Determination Date and Type None 2007 Combined Recording County: Hampden - Massachusetts 195 RUSSELL ST Office Phone: (413)585-1000 x2 HADLEY, MA 01035-9521 **Direct Combinations** Producer Tax ID Combination Reason Determination and Type Date SMITH FARMS INC 1485 E Majority Interest in Entity 09/15/1998 **Indirect Combinations** Producer Tax ID Combination Reason Determination and Type Date None Page 2 of 3

303 Subsidiary Print Report (Continued)

*--H Producer Subsidiary Print Report Example (Continued)

Date: 10-1-2008 United States Department Of Agriculture Farm Service Agency **Producer Subsidiary Print** JOHN SMITH Tax ID Number: 9876S 123 MAIN STREET Phone Number: (413) 329-3269 SPRINGFIELD, MA 12345 Farm/Tract Information for All Tracts 2009 Hampden, MA Converted Wetland Planted Converted Wetland **Highly Erodible Land** Relationship Farm Tract Producer Producer Producer to Farm Tract Determination Violation Violation Exception Exception Exception HEL: Conservation 1131 1293 system is being actively applied Owner None None None None None HEL: Conservation 1496 1847 Owner system is being actively applied None None None None None 2008 Hampden, MA Highly Erodible Land Converted Wetland Planted Converted Wetland Relationship Farm Tract Producer Producer Producer to Farm Tract Determination Violation Violation Exception Exception Exception HEL: Conservation system is being actively applied 1131 1293 Owner None None None None None HEL: Conservation 1496 1847 system is being None None None None actively applied 2007 Hampden, MA Converted Wetland Planted Converted Wetland **Highly Erodible Land** Relationship Farm Tract Producer Producer Producer to Farm Tract Determination Violation Violation Exception Exception Exception HEL: Conservation 1131 1293 Owner system is being actively applied None None None None HEL: Conservation 1496 1847 Owner None None None None None system is being actively applied

Page 3 of 3

304 State Committee Eligibility Change Report

A Introduction

Because of need to develop a system of tracking changes in the web-based subsidiary system, * * * the State Committee Eligibility Change Report:

- has been developed
- will be used by STC or their designee and/or County Office staffs to track changes to the web-based subsidiary system and process spot-checks of those records.

B Accessing the State Committee Eligibility Change Report

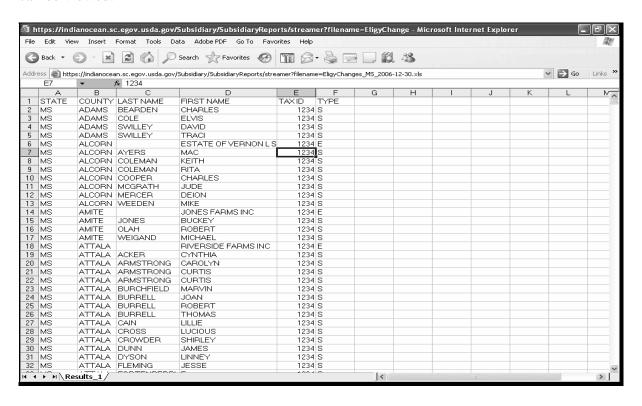
Access the State Committee Eligibility Change Report according to the following.

Step	Action
1	Access the web-based subsidiary system by either of the following methods:
	• type URL https://indianocean.sc.egov.usda.gov/Subsidiary
	• CLICK "Subsidiary" from FSA's Applications Web Page on FSA's Intranet.
2	At the top of the Subsidiary Screen, CLICK "Reports".
3	On the Subsidiary Reports Screen, CLICK "State Committee Eligibility Change
	Report".
4	CLICK desired State.
5	*Monthly reports are available that will list producers whose eligibility has
	changed during that specific monthly period. Producers are listed in order of:*
	• State
	• county
	• last name or business name, if a business
	• last 4 digits of the tax ID number.
	Note: Businesses and producers will be listed separately by county.

* * *

C Example of the State Committee Eligibility Change Report

Following is an example of a selected State Committee Eligibility Change Report. Reports are in Microsoft Excel format. This report's format has been adjusted so that each heading can be viewed.



A Introduction

The web-based combined producer application went online March 19, 2007. County Offices began data-loading combined producer for 2007. The Combined Producer Report has been developed to allow County Offices to print a "county specific" combined producer report that will print all producers that are combined in a specific county.

B Accessing the Combined Producer Report

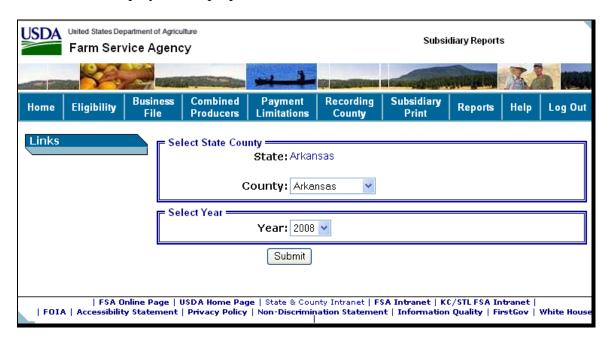
Access the Combined Producer Report according to the following.

Step	Action	
1	Access the web-based Subsidiary System by either of the following methods:	
	• ENTER "https://indianocean.sc.egov.usda.gov/Subsidiary"	
	• on FSA's Intranet, FSA's Applications Web Page CLICK "Subsidiary".	
2	At the top of the Subsidiary Screen, CLICK "Reports".	
3	On the Subsidiary Reports Screen, CLICK "Combined Producer Report".	
4	Select the desired State, County Office, and year.	
5	A report will be generated that displays (and prints if requested) every producer	
	with a combination record in the selected State and county.	

C Combined Producer Report Selection Screen

The following is an example of the Combined Producer Report Selection Screen that either:

• a State Office employee with proper eAuthentication credentials will view



• a County Office employee will see if that employee's eAuthentication user ID is only associated with 1 county.



D Example of the Combined Producer Report

The following is an example of the Combined Producer Report.

Beadle South Dakota		Fari	Department Of Agriculture in Service Agency bined Producer Report	Prepared: Sep 07, 2007 Time: 09:29 AM Page 1 of 1	
Combined Recording County	Name	ID Number and Type	Name	ID Number and Type	Combination Reason
Beadle, SD	Cummins, Thomas	1234 S	Haerter, Jane	4321 S	Husband and Wife
Jackson, IA	Fowler Farms	2345 E	Fowler, Vanessa	9876 S	Requested One Person
Jackson, IA	Fowler, Vanessa	9876 S	Fowler Farms	2345 E	Requested One Person
Rapides, LA	Gerald Mott Trust	1212 E	Moody, Cheryl	6667 S	Combined Members Have Majority
Beadle, SD	Haerter, Jane	4321 S	Cummins, Thomas	1234 S	Husband and Wife
Rapides, LA	Moody, Cheryl	6667 S	Vanderlaan, Clarence	9898 S	Husband and Wife
Rapides, LA	Moody, Cheryl	6667 S	Gerald Mott Trust	1212 E	Combined Members Have Majority
Rapides, LA	Newson Trust	0001 E	Vanderlaan, Clarence	9898 S	Requested One Person
Rapides, LA	Newson Trust	0001 E	Thompson, Mary	6767 S	Requested One Person
Rapides, LA	Thompson, Mary	6767 S	W & C Trausch Farm LLC	1010 E	Combined Members Have Majority
Rapides, LA	Thompson, Mary	6767 S	Newson Trust	0001 E	Requested One Person
Rapides, LA	Vanderlaan, Clarence	9898 S	Moody, Cheryl	6667 S	Husband and Wife
Rapides, LA	Vanderlaan, Clarence	9898 S	Newson Trust	0001 E	Requested One Person
Rapides, LA	W & C Trausch Farm LLC	1010 E	Thompson, Mary	6767 S	Combined Members Have Majority

Note: The Combined Producer Report has been adjusted so that it will print entirely on 1 page. Reports printed in Adobe will be in landscape format so that proper formatting of large names can be printed.

E Details of the Combined Producer Report

The following provides information about the Combined Producer Report.

Section	Details
Heading	Displays the county printing the report and the date and time the report was printed.
1 st Name Heading	Displays every producer involved in a combination alphabetically by last name for individuals or name for businesses in the requesting county.
ID Number and Type	Displays the last 4-digits of the tax identification number and the ID type for the listed producers.
2 nd Name Heading	Displays the producer that is combined with the producer listed in the 1 st name heading.
Combination Reason	Displays the reason the 2 producers are combined.

306 *--County Eligibility Reports--*

A Introduction

- *--County Eligibility Reports have been developed to assist users in tracking eligibility changes. County Eligibility Reports provide a means for State and County Offices to generate a list--* of producers that have had determinations/certifications updated in 1 or more of the following categories:
 - "Foreign Person" Determination
 - "Person Eligibility" Determination
 - "Actively Engaged" Determination
 - "Cash Rent Tenant" Determination
 - "Permitted Entity" Determination
 - "AD-1026" Certification
 - "Conservation Compliance" Determination
 - "Adjusted Gross Income" Certification

--306 County Eligibility Reports (Continued)--

A Introduction (Continued)

- "Controlled Substance" Determination
- "Gross Revenue for NAP" Certification
- "NAP Non-Compliance" Determination
- "Delinquent Debt" Determination
- "Socially Disadvantaged Farmer or Rancher" Certification
 - "Includes Racial, Ethnic and Gender"
 - "Includes Racial and Ethnic but not Gender"
- "Limited Resource Farmer or Rancher" Certification
- "Beginning Farmer or Rancher" Certification
- "Fraud Including FCIC Fraud" Determination
- "Federal Crop Insurance" Determination.

These reports are:

- county specific
- generated using the reporting database.

B Accessing the Subsidiary Reports Screen, County Eligibility Reports

Access the County Eligibility Reports according to the following.

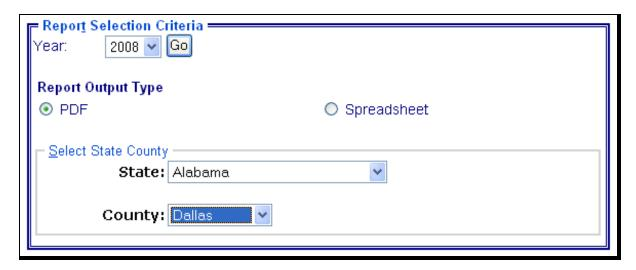
Step	Action	
1	Access the web-based Subsidiary System by either of the following methods:	
	 ENTER "https://indianocean.sc.egov.usda.gov/Subsidiary" on FSA Intranet, FSA Applications web page, CLICK "Subsidiary". 	
2	At the top of the Subsidiary Screen, CLICK "Reports".	
3	On the Subsidiary Reports Screen, CLICK "County Eligibility Reports".	

C County Eligibility Reports Screen, Report Selection Criteria Section

The Report Selection Criteria:

- section will be at the top of the County Eligibility Reports Screen--*
- allows the user to select the year and format of the County Eligibility Report.

The following is an example of the Report Selection Criteria Section.



The following provides information about the Report Selection Criteria Section.

Field/Button	Description
Year	*Allows the user to select the year of the County Eligibility
	Report to be run.
Report Output Type	Allows the user to select the format of the County Eligibility Report to be run*
	If "PDF" is selected, the report will be generated in Adobe Acrobat format.
	• If "Spreadsheet" is selected, the report will be generated in Excel format.
Select State County	Users with more than 1 county attached to their eAuthentication user ID (combined County Office users or State Office users) will *be required to select a county in which the County Eligibility* Report will be run. Users with only 1 county attached to their eAuthentication user ID will not be required to make a selection.

Note: Certain fields will give the user an option of adding a date or year. If the user does not input the year or date, the returned report will identify **all** producers. To receive a valid report, the user **must** input a date or year.

D County Eligibility Reports Screen, Foreign Person Section--*

Reports may be generated that will provide the user information on who has a "foreign person" determination recorded in the web-based Eligibility System. The following is an example of the Foreign Person Section.

F	oreign Person	
	COC Determination —	
H	las the producer met the foreign person լ	provision?
]	☐ Yes	□ No
] [☐ Pending	

The following provides information about the Foreign Person Section.

Field/Button	Description
Yes	Checking this box will generate a report that will list every person in the
	web-based Eligibility System, Foreign Person Section that has "Yes"
	checked.
No	Checking this box will generate a report that will list every person in the
	web-based Eligibility System, Foreign Person Section that has "No"
	checked.
Pending	Checking this box will generate a report that will list every person in the
	web-based Eligibility System, Foreign Person Section that has "Pending"
	checked.

--E County Eligibility Reports Screen, Person Eligibility Section--

Reports may be generated that will provide the user information on who has "person eligibility" determinations recorded in the web-based Eligibility System. The following is an example of the Person Eligibility Section.

Person Eligibility COC Determination COC Determination Completed Awaiting Determination	☐ Not Filed ☐ Awaiting Revision
☐ Date Documentation Filed by Producer☐ COC Determination Date	T

E County Eligibility Reports Screen, Person Eligibility Section (Continued)--*

The following provides information about the Person Eligibility Section.

Field/Button	Description
COC	Checking this box will generate a report that will list every person in the
Determination	web-based Eligibility System, Person Eligibility Section that has "COC
Completed	Determination Completed" checked.
Not Filed	Checking this box will generate a report that will list every person in the
	web-based Eligibility System, Person Eligibility Section that has "Not
	Filed" checked.
Awaiting	Checking this box will generate a report that will list every person in the
Determination	web-based Eligibility System, Person Eligibility Section that has
	"Awaiting Determination" checked.
Awaiting	Checking this box will generate a report that will list every person in the
Revision	web-based Eligibility System, Person Eligibility Section that has
	"Awaiting Revision" checked.
Date	Checking this box and entering a date will generate a report that will list
Documentation	every person in the web-based Eligibility System, Person Eligibility
Filed by	Section that has "Date Documentation Filed by Producer" for that date. If a
Producer	date is not entered, the report will identify all producers.
COC	Checking this box and entering a date will generate a report that will list
Determination	every person in the web-based Eligibility System, Person Eligibility
Date	Section that has a "COC Determination Date" for that date. If a date is not
	entered, the report will identify all producers.

--F County Eligibility Reports Screen, Actively Engaged Section--

Reports may be generated that will provide the user information on who has an "actively engaged" determination recorded in the web-based Eligibility System. The following is an example of the Actively Engaged Section.

COC Determination	
☐ Actively Engaged	☐ Not Filed
Awaiting Determination	☐ Awaiting Revision
□ Not Actively Engaged	
☐ Date Documentation Filed by Producer☐ COC Determination Date	▼ ▼
Suspended Producer Not Suspended	☐ Suspended

F County Eligibility Reports Screen, Actively Engaged Section (Continued)--*

The following provides information about the Actively Engaged Section.

Field/Button	Description
Actively Engaged	Checking this box will generate a report that will list every
	person in the web-based Eligibility System, Actively Engaged
	Section that has "Actively Engaged" checked.
Not Filed	Checking this box will generate a report that will list every
	person in the web-based Eligibility System, Actively Engaged
	Section that has "Not Filed" checked.
Awaiting Determination	Checking this box will generate a report that will list every
	person in the web-based Eligibility System, Actively Engaged
	Section that has "Awaiting Determination".
Awaiting Revision	Checking this box will generate a report that will list every
	person in the web-based Eligibility System, Actively Engaged
77	Section that has "Awaiting Revision" checked.
Not Actively Engaged	Checking this box will generate a report that will list every
	person in the web-based Eligibility System, Actively Engaged
	Section that has "Not Actively Engaged" checked.
Date Documentation Filed	Checking this box and entering a date will generate a report
by Producer	that will list every person in the web-based Eligibility System,
	Actively Engaged Section that has "Date Documentation Filed by Producer" for that date. If a date is not entered, the
	report will identify all producers.
COC Determination Date	Checking this box and entering a date will generate a report
COC Determination Date	that will list every person in the web-based Eligibility System,
	Actively Engaged Section that has a "COC Determination
	Date" for that date. If a date is not entered, the report will
	identify all producers.
Not Suspended	Checking this box will generate a report that will list every
r	person in the web-based Eligibility System, Actively Engaged
	Section that has "Not Suspended" checked.
Suspended	Checking this box will generate a report that will list every
_	person in the web-based Eligibility System, Actively Engaged
	Section that has "Suspended" checked.

G County Eligibility Reports Screen, Cash Rent Tenant Section--*

Reports may be generated that will provide the user information on who has a "cash rent tenant" determination recorded in the web-based Eligibility System. The following is an example of the Cash Rent Tenant Section.

	Cash Rent Tenant		
	COC Determination		
۱	Does the producer meet the cash	rent tenant provisions?	
	☐ Eligible	☐ Partially Eligible	
	☐ Ineligible	☐ Not Applicable	
	☐ Awaiting Determination		
	☐ Cropland	d Factor	
ı			

The following provides information about the Cash Rent Tenant Section.

Field/Button	Description
Eligible	Checking this box will generate a report that will list every
	person in the web-based Eligibility System, Cash Rent Tenant
	Section that has "Eligible" checked.
Partially Eligible	Checking this box will generate a report that will list every
	person in the web-based Eligibility System, Cash Rent Tenant
	Section that has "Partially Eligible" checked.
Ineligible	Checking this box will generate a report that will list every
	person in the web-based Eligibility System, Cash Rent Tenant
	Section that has "Ineligible" checked.
Not Applicable	Checking this box will generate a report that will list every
	person in the web-based Eligibility System, Cash Rent Tenant
	Section that has "Not Applicable" checked.
Awaiting Determination	Checking this box will generate a report that will list every
	person in the web-based Eligibility System, Cash Rent Tenant
	Section that has "Awaiting Determination" checked.
Cropland Factor	Checking this box and inserting a factor will generate a report
	that will list every person in the web-based Eligibility
	System, Cash Rent Tenant Section that has a "Cropland
	Factor" with that factor. If a factor is not entered, then the
	report will not be accurate.

H County Eligibility Reports Screen, Permitted Entity Section--*

Reports may be generated that will provide the user information on who has a "permitted entity" determination recorded in the web-based Eligibility System. The following is an example of the Permitted Entity Section.



The following provides information about the Permitted Entity Section.

Field/Button	Description
Yes	Checking this box will generate a report that will list every person in the web-based Eligibility System, Permitted Entity Section that has "Yes" checked.
No	Checking this box will generate a report that will list every person in the web-based Eligibility System, Permitted Entity Section that has "No" checked.

*--I County Eligibility Reports Screen, AD-1026 Section

Reports may be generated that will provide the user information on who has an "AD-1026" certification recorded in the web-based Eligibility System. The following is an example of the AD-1026 Section.

AD-1026	
Certification	_
☐ Certified	☐ Not Filed
Good Faith Determination	☐ COC Exemption
Awaiting Affiliate Certification	☐ Affiliate Violation
Referred to NRCS	□ No
☐ Date Referred to NRCS	_
☐ Date Continuou Certification/Authorization Signed B Producer	y 🔽

I County Eligibility Reports Screen, AD-1026 Section (Continued)--*

The following provides information about the AD-1026 Section.

Field/Button	Description
Certified	Checking this box will generate a report that will list every
	person in the web-based Eligibility System, AD-1026
	Section that has "Certified" checked.
Not Filed	Checking this box will generate a report that will list every
	person in the web-based Eligibility System, AD-1026
	Section that has "Not Filed" checked.
Good Faith Determination	Checking this box will generate a report that will list every
	person in the web-based Eligibility System, AD-1026
	Section that has "Good Faith Determination" checked.
COC Exemption	Checking this box will generate a report that will list every
	person in the web-based Eligibility System, AD-1026
	Section that has "COC Exemption" checked.
Awaiting Affiliate	Checking this box will generate a report that will list every
Certification	person in the web-based Eligibility System, AD-1026
	Section that has "Awaiting Affiliate Certification" checked.
Affiliate Violation	Checking this box will generate a report that will list every
	person in the web-based Eligibility System, AD-1026
	Section that has "Affiliate Violation" checked.
Referred to NRCS – Yes	Checking this box will generate a report that will list every
	person in the web-based Eligibility System, AD-1026
	Section that has "Referred to NRCS - Yes" checked.
Referred to NRCS – No	Checking this box will generate a report that will list every
	person in the web-based Eligibility System, AD-1026
	Section that has "Referred to NRCS - No" checked.
Date Referred to NRCS	Checking this box and entering a date will generate a report
	that will list every person in the web-based Eligibility
	System, AD-1026 Section that has a "Date Referred to
	NRCS" for that date. If a date is not entered, the report will
	identify all producers.
Date Continuous	Checking this box and entering a date will generate a report
Certification/Authorization	that will list every person in the web-based Eligibility
Signed by Producer	System, AD-1026 Section that has a "Date Continuous
	Certification/Authorization Signed by Producer" for that
	date. If a date is not entered, the report will identify all
	producers.

J County Eligibility Reports Screen, Conservation Compliance Section--*

Reports may be generated that will provide the user information on how "conservation compliance" determinations are recorded in the web-based Eligibility System. The following is an example of the Conservation Compliance Section.

Conservation Compliance	
Highly Erodible Land Conservation No HEL	☐ Compliant
□ Not Compliant	☐ Pending Determination
☐ Landlord/Tenant Exemption	Good Faith
Appeal Rights Exhausted	□ No Association
Planted Converted Wetland	
☐ Compliant	☐ Not Compliant
☐ Good Faith	☐ No Association
Converted Wetland	
☐ Compliant	□ Not Compliant
☐ Good Faith	Restored Wetland
☐ Appeal Rights Exhausted	☐ No Association
Farm/Tract Eligibility	
☐ In Compliance	☐ Partial Compliance
☐ In Violation	☐ No Association
☐ Past Violation	☐ Reinstated
☐ Year of Violation	
State and County Where Violation Occurred	ו

J County Eligibility Reports Screen, Conservation Compliance Section (Continued)--*

The following provides information about the Conservation Compliance Section.

Field/Button	Description
Highly Erodible Land	Checking this box will generate a report that will list every
Conservation – No HEL	person in the web-based Eligibility System, Conservation
	Compliance Section that has "Highly Erodible Land
	Conservation – No HEL" checked.
Highly Erodible Land	Checking this box will generate a report that will list every
Conservation – Compliant	person in the web-based Eligibility System, Conservation
	Compliance Section that has "Highly Erodible Land
	Conservation – Compliant" checked.
Highly Erodible Land	Checking this box will generate a report that will list every
Conservation – Not	person in the web-based Eligibility System, Conservation
Compliant	Compliance Section that has "Highly Erodible Land
	Conservation – Not Compliant" checked.
Highly Erodible Land	Checking this box will generate a report that will list every
Conservation – Pending	person in the web-based Eligibility System, Conservation
Determination	Compliance Section that has "Highly Erodible Land
	Conservation – Pending Determination" checked.
Highly Erodible Land	Checking this box will generate a report that will list every
Conservation –	person in the web-based Eligibility System, Conservation
Landlord/Tenant Exemption	Compliance Section that has "Highly Erodible Land
77:11 5 111 7	Conservation – Landlord/Tenant Exemption" checked.
Highly Erodible Land	Checking this box will generate a report that will list every
Conservation – Good Faith	person in the web-based Eligibility System, Conservation
	Compliance Section that has "Highly Erodible Land
Highly Englished and	Conservation – Good Faith" checked.
Highly Erodible Land	Checking this box will generate a report that will list every
Conservation – Appeal Rights Exhausted	person in the web-based Eligibility System, Conservation Compliance Section that has "Highly Erodible Land
Rights Exhausted	
Highly Erodible Land	Conservation – Appeal Rights Exhausted" checked. Checking this box will generate a report that will list every
Conservation – No	person in the web-based Eligibility System, Conservation
Association	Compliance Section that has "Highly Erodible Land
Association	Conservation – No Association" checked.
Planted Converted Wetland –	Checking this box will generate a report that will list every
Compliant	person in the web-based Eligibility System, Conservation
Compilant	Compliance Section that has "Planted Converted Wetland
	- Compliant" checked.
Planted Converted Wetland –	•
	<u>=</u>
Planted Converted Wetland – Not Compliant	Checking this box will generate a report that will list every person in the web-based Eligibility System, Conservation Compliance Section that has "Planted Converted Wetland – Not Compliant" checked.

J County Eligibility Reports Screen, Conservation Compliance Section (Continued)--*

Field/Button	Description
Planted Converted Wetland – Good Faith	Checking this box will generate a report that will list every person in the web-based Eligibility System, Conservation Compliance Section that has "Planted Converted Wetland – Good Faith" checked.
Planted Converted Wetland – No Association	Checking this box will generate a report that will list every person in the web-based Eligibility System, Conservation Compliance Section that has "Planted Converted Wetland – No Association" checked.
Converted Wetland – Compliant	Checking this box will generate a report that will list every person in the web-based Eligibility System, Conservation Compliance Section that has "Converted Wetland – Compliant" checked.
Converted Wetland – Not Compliant	Checking this box will generate a report that will list every person in the web-based Eligibility System, Conservation Compliance Section that has "Converted Wetland – Not Compliant" checked.
Converted Wetland – Good Faith	Checking this box will generate a report that will list every person in the web-based Eligibility System, Conservation Compliance Section that has "Converted Wetland – Good Faith" checked.
Converted Wetland – Restored Wetland	Checking this box will generate a report that will list every person in the web-based Eligibility System, Conservation Compliance Section that has "Converted Wetland – Restored Wetland" checked.
Converted Wetland – Appeal Rights Exhausted	Checking this box will generate a report that will list every person in the web-based Eligibility System, Conservation Compliance Section that has "Converted Wetland – Appeals Rights Exhausted" checked.
Converted Wetland – No Association	Checking this box will generate a report that will list every person in the web-based Eligibility System, Conservation Compliance Section that has "Converted Wetland – No Association" checked.
Farm/Tract Eligibility – In Compliance	Checking this box will generate a report that will list every person in the web-based Eligibility System, Conservation Compliance Section that has "Farm/Tract Eligibility – In Compliance" checked.
Farm/Tract Eligibility – Partial Compliance	Checking this box will generate a report that will list every person in the web-based Eligibility System, Conservation Compliance Section that has "Farm/Tract Eligibility – Partial Compliance" checked.

J County Eligibility Reports Screen, Conservation Compliance Section (Continued)--*

Field/Button	Description
Farm/Tract Eligibility –	Checking this box will generate a report that will list every
In Violation	person in the web-based Eligibility System, Conservation
	Compliance Section that has "Farm/Tract Eligibility – In
D (D) 1111	Violation" checked.
Farm/Tract Eligibility –	Checking this box will generate a report that will list every
No Association	person in the web-based Eligibility System, Conservation
	Compliance Section that has "Farm/Tract Eligibility – No
D /D . D!: 11 11:	Association" checked.
Farm/Tract Eligibility –	Checking this box will generate a report that will list every
Past Violation	person in the web-based Eligibility System, Conservation
	Compliance Section that has "Farm/Tract Eligibility – Past
	Violation" checked.
Farm/Tract Eligibility –	Checking this box will generate a report that will list every
Reinstated	person in the web-based Eligibility System, Conservation
	Compliance Section that has "Farm/Tract Eligibility –
	Reinstated" checked.
Year of Violation	Checking this box and entering a year will generate a report that will list every person in the web-based Eligibility System,
	Conservation Compliance Section that has a "Year of
	Violation" for that year. If a year is not entered, then the
	report will not be accurate.
State and County Where	Checking this box and entering a State and county code will
Violation Occurred	generate a report that will list every person in the web-based
	Eligibility System, Conservation Compliance Section that has
	an entry in the "State and County Where Violation Occurred"
	for that State and county. If a State and county code is not
	entered, then the report will not be accurate.

K County Eligibility Reports Screen, Adjusted Gross Income Section--*

Reports may be generated that will provide the user information on who has an "adjusted gross income" certification recorded in the web-based eligibility files. The following is an example of the Adjusted Gross Income Section.

Adjusted Gross Income Certification/COC Determination	
Compliant - CCC-526	☐ Compliant - Agent
☐ Exempt	☐ Not Filed
☐ Not Met - COC	■ Not Met - Producer
☐ Effective Program Year ☐ Date Documentation Filed by Producer ☐ COC Disapproval Date	

The following provides information about the Adjusted Gross Income Section.

Field/Button	Description
Compliant – CCC-526	Checking this box will generate a report that will list every
	person in the web-based Eligibility System, Adjusted Gross
	Income Section that has "Compliant – CCC-526" checked.
Compliant – Agent	Checking this box will generate a report that will list every
	person in the web-based Eligibility System, Adjusted Gross
	Income Section that has "Compliant – Agent" checked.
Exempt	Checking this box will generate a report that will list every
	person in the web-based Eligibility System, Adjusted Gross
	Income Section that has "Exempt" checked.
Not Filed	Checking this box will generate a report that will list every
	person in the web-based Eligibility System, Adjusted Gross
	Income Section that has "Not Filed" checked.
Not Met – COC	Checking this box will generate a report that will list every
	person in the web-based Eligibility System, Adjusted Gross
	Income Section that has "Not Met – COC" checked.

K County Eligibility Reports Screen, Adjusted Gross Income Section (Continued)--*

Field/Button	Description
Not Met – Producer	Checking this box will generate a report that will list every
	person in the web-based Eligibility System, Adjusted Gross
	Income Section that has "Not Met – Producer" checked.
Effective Program Year	Checking this box and entering a year will generate a report
	that will list every person in the web-based Eligibility System,
	Adjusted Gross Income Section that has an "Effective Program
	Year" for that year.
Date Documentation	Checking this box and entering a date will generate a report
Filed by Producer	that will list every person in the web-based Eligibility System,
	Adjusted Gross Income Section that has a "Date
	Documentation Filed by Producer" for that. If a date is not
	entered, the report will identify all producers.
COC Disapproval Date	Checking this box and entering a date will generate a report
	that will list every person in the web-based Eligibility System,
	Adjusted Gross Income Section that has a "COC Disapproval
	Date" for that date. If a date is not entered, the report will
	identify all producers.

L County Eligibility Reports Screen, Controlled Substance Section--*

Reports may be generated that will provide the user information on who has a "controlled substance" determination recorded in the web-based Eligibility System. The following is an example of the Controlled Substance Section.

 Controlled Substance Notification of Determination			
☐ No Violation			
Growing	Number of Years of Ineligibility		
☐ Trafficking	Number of Years of Ineligibility		
Possession	Number of Years of Ineligibility		
☐ Year of Conviction			

The following provides information about the Controlled Substance Section.

Field/Button	Description
No Violation	Checking this box will generate a report that will list every person
	in the web-based Eligibility System, Controlled Substance Section
	that has "No Violation" checked.
Growing	Checking this box along with inputting a specific number of years
	will generate a report that will list every person in the web-based
	Eligibility System, Controlled Substance Section that has
	"Growing" checked.
Trafficking	Checking this box along with inputting a specific number of years
	will generate a report that will list every person in the web-based
	Eligibility System, Controlled Substance Section that has
	"Trafficking" checked.
Possession	Checking this box along with inputting a specific number of years
	will generate a report that will list every person in the web-based
	Eligibility System, Controlled Substance Section that has
	"Possession" checked.
Year of Conviction	Checking this box and entering a year will generate a report that
	will list every person in the web-based Eligibility System,
	Controlled Substance Section that has that year of conviction
	entered. If a year is not entered, then the report will not be accurate.

*--306 County Eligibility Reports (Continued)

M County Eligibility Reports Screen, Gross Revenue for NAP Section--*

Reports may be generated that will provide the user information on who has a "gross revenue for NAP" certification recorded in the web-based eligibility files. The following is an example of the Gross Revenue for NAP Section.

Gross Revenue for NAP Certification/COC Determination Certified Not Compliant - COC	□ Not Filed □ Not Compliant - Producer
☐ Date Documentation Filed by Producer	▼

The following provides information about the Gross Revenue for NAP Section.

Field/Button	Description
Certified	Checking this box will generate a report that will list every
	person in the web-based Eligibility System, Gross Revenue for
	NAP Section that has "Certified" checked.
Not Filed	Checking this box will generate a report that will list every
	person in the web-based Eligibility System, Gross Revenue for
	NAP Section that has "Not Filed" checked.
Not Compliant – COC	Checking this box will generate a report that will list every
	person in the web-based Eligibility System, Gross Revenue for
	NAP Section that has "Not Compliant – COC" checked.
Not Compliant –	Checking this box will generate a report that will list every
Producer	person in the web-based Eligibility System, Gross Revenue for
	NAP Section that has "Not Compliant – Producer" checked.
Date Documentation	Checking this box and entering a date will generate a report that
Filed by Producer	will list every person in the web-based Eligibility System, Gross
	Revenue for NAP Section that has a "Date Documentation Filed
	by Producer" for that date. If a date is not entered, the report
	will identify all producers.

N County Eligibility Reports Screen, NAP Non Compliance Section--*

Reports may be generated that will provide the user information on who has a "NAP noncompliance" determination recorded in the web-based eligibility files. The following is an example of the NAP Non Compliance Section.

= <u>NAP Non Compliance</u> = COC Determination — ☐ Compliant		□ Not Compliant - COC
	Year of Violation	

The following provides information about the NAP Non Compliance Section.

Field/Button	Description	
Compliant	Checking this box will generate a report that will list every	
	person in the web-based Eligibility System, NAP Non	
	Compliance Section that has "Compliant" checked.	
Not Compliant – COC	Checking this box will generate a report that will list every	
	person in the web-based Eligibility System, NAP Non	
	Compliance Section that has "Not Compliant – COC" checked.	
Year of Violation	Checking this box and entering a year will generate a report that	
	will list every person in the web-based Eligibility System, NAP	
	Non Compliance Section that has a "Year of Violation" for that	
	year. If a year is not entered, then the report will not be accurate.	

O County Eligibility Reports Screen, Delinquent Debt Section--*

Reports may be generated that will provide the user information on who has a "delinquent debt" determination recorded in the web-based eligibility files. The following is an example of the Delinquent Debt Section.

COC Determination/Certification Does the producer have an outstanding delinquent Federal non-tax debt?		
□ No	☐ Yes	
Source of Delinquent Debt Det	ermination —	
☐ Producer Certified	☐ FSA Debt	
☐ Credit Report	☐ CAIVRS	
☐ TOPS	☐ Other	
☐ Not applicable		
☐ Additional		
Illiomation		

O County Eligibility Reports Screen, Delinquent Debt Section (Continued)--*

The following provides information about the Delinquent Debt Section.

Field/Button	Description
No	Checking this box will generate a report that will list every person in the web-based Eligibility System, Delinquent Debt Section that has "No" checked.
Yes	Checking this box will generate a report that will list every person in the web-based Eligibility System, Delinquent Debt Section that has "Yes" checked.
Source of Delinquent Debt Determination – Producer Certified	Checking this box will generate a report that will list every person in the web-based Eligibility System, Delinquent Debt Section that has "Source of Delinquent Debt Determination – Producer Certified" checked.
Source of Delinquent Debt Determination – FSA Debt	Checking this box will generate a report that will list every person in the web-based Eligibility System, Delinquent Debt Section that has "Source of Delinquent Debt Determination – FSA Debt" checked.
Source of Delinquent Debt Determination – Credit Report	Checking this box will generate a report that will list every person in the web-based Eligibility System, Delinquent Debt Section that has "Source of Delinquent Debt Determination – Credit Report" checked.
Source of Delinquent Debt Determination – CAIVERS	Checking this box will generate a report that will list every person in the web-based Eligibility System, Delinquent Debt Section that has "Source of Delinquent Debt Determination – CAIVERS" checked.
Source of Delinquent Debt Determination – TOPS	Checking this box will generate a report that will list every person in the web-based Eligibility System, Delinquent Debt Section that has "Source of Delinquent Debt Determination – TOPS" checked.
Source of Delinquent Debt Determination – Other	Checking this box will generate a report that will list every person in the web-based Eligibility System, Delinquent Debt Section that has "Source of Delinquent Debt Determination – Other" checked.
Source of Delinquent Debt Determination – Not Applicable	Checking this box will generate a report that will list every person in the web-based Eligibility System, Delinquent Debt Section that has "Source of Delinquent Debt Determination – Not Applicable" checked.
Additional Information	Checking this box will generate a report that will list every person in the web-based Eligibility System, Delinquent Debt Section that has "Additional Information" checked and information entered.
	Note: If a user has typed a "space" in the "Additional Information" field, then the producer will be listed on the report; however, the field will appear empty.

P County Eligibility Reports Screen, Socially Disadvantaged Farmer or Rancher Section-

Reports may be generated that will provide the user information on who has a "Socially Disadvantaged Farmer or Rancher" certification recorded in the web-based eligibility files. The following is an example of the Socially Disadvantaged Farmer or Rancher Section.



The following provides information about the Socially Disadvantaged Farmer or Rancher Section.

Certification	Field/Button	Description
Includes	Yes	Checking this box will generate a report that will list
Racial,		every person in the web-based Eligibility System,
Ethnic and		Socially Disadvantaged Farmer or Rancher Section that
Gender		has the "Yes" radio button checked for "Includes Racial,
		Ethnic and Gender".
	No	Checking this box will generate a report that will list
		every person in the web-based Eligibility System,
		Socially Disadvantaged Farmer or Rancher Section that
		has the "N" radio button checked for "Includes Racial,
		Ethnic and Gender".
Includes	Yes	Checking this box will generate a report that will list
Racial and		every person in the web-based Eligibility System,
Ethnic but		Socially Disadvantaged Farmer or Rancher Section that
NOT Gender		has the "Y" radio button checked for "Includes Racial and
		Ethnic but NOT Gender".
	No	Checking this box will generate a report that will list
		every person in the web-based Eligibility System,
		Socially Disadvantaged Farmer or Rancher Section that
		has the "No" radio button checked for "Includes Racial
		and Ethnic but NOT Gender".

Q County Eligibility Reports Screen, Limited Resource Farmer or Rancher" Section--*

Reports may be generated that will provide the user information on who has a "Limited Resource Farmer or Rancher" certification recorded in the web-based eligibility files. The following is an example of the Limited Resource Farmer or Rancher Section.



The following provides information about the Limited Resource Farmer or Rancher Section.

Field/Button	Description		
Yes	Checking this box will generate a report that will list every person in the		
	web-based Eligibility System, Limited Resource Farmer or Rancher Section		
	that has "Yes" checked.		
No	Checking this box will generate a report that will list every person in the		
	web-based Eligibility System, Limited Resource Farmer or Rancher Section		
	that has "No" checked.		

R County Eligibility Reports Screen, Beginning Farmer or Rancher Section--*

Reports may be generated that will provide the user information on who has a "Beginning Farmer or Rancher" certification recorded in the web-based eligibility files. The following is an example of the Beginning Farmer or Rancher Section.



The following provides information about the Beginning Farmer or Rancher Section.

Field/Button	Description	
Yes	Checking this box will generate a report that will list every person in the	
	web-based Eligibility System, Beginning Farmer or Rancher Section that has	
	"Yes" checked.	
No	Checking this box will generate a report that will list every person in the	
	web-based Eligibility System, Beginning Farmer or Rancher Section that has	
	"No" checked.	

S County Eligibility Reports Screen, Fraud – Including FCIC Fraud Section--*

Reports may be generated that will provide the user information on who has a Fraud - Including FCIC Fraud determination recorded in the web-based eligibility files. The following is an example of the Fraud – Including FCIC Fraud Section.

Fraud - including FCIC Fraud ————————————————————————————————————	
□ Compliant	☐ Not Compliant
☐ Year of Violation☐ Years of No Program Benefits	

The following provides information about the Fraud – Including FCIC Fraud Section.

Field/Button	Description		
Compliant	Checking this box will generate a report that will list every person in		
	the web-based Eligibility System, Fraud – Including FCIC Fraud		
	Section that has "Compliant" checked.		
Not Compliant	Checking this box will generate a report that will list every person in		
	the web-based Eligibility System, Fraud – Including FCIC Fraud		
	Section that has "Not Compliant" checked.		
Year of Violation	Checking this box and entering a year will generate a report that will		
	list every person in the web-based Eligibility System, Fraud –		
	Including FCIC Fraud Section that has a "Year of Violation" for that		
	year. If a year is not entered, then the report will not be accurate.		
Years of No	Checking this box and entering a number of years will generate a		
Program Benefits	report that will list every person in the web-based Eligibility System,		
	Fraud – Including FCIC Fraud Section that has a "Years of No		
	Program Benefits" for a certain number of years entered. If years are		
	not entered, then the report will not be accurate.		

T County Eligibility Reports Screen, Federal Crop Insurance Section--*

Reports may be generated that will provide the user information on who has a "Federal Crop Insurance" certification or determination recorded in the web-based eligibility files. The following is an example of the Federal Crop Insurance Section.

Federal Crop Insurance ————————————————————————————————————		
Requirements Met	Requirements Not Met	

The following provides information about the Federal Crop Insurance Section.

Field/Button	Description	
Requirements Met	Checking this box will generate a report that will list every person	
	in the web-based Eligibility System, Federal Crop Insurance	
	Section that has "Requirements Met" checked.	
Requirements Not	Checking this box will generate a report that will list every person	
Met	in the web-based Eligibility System, Federal Crop Insurance	
	Section that has "Requirements Not Met" checked.	

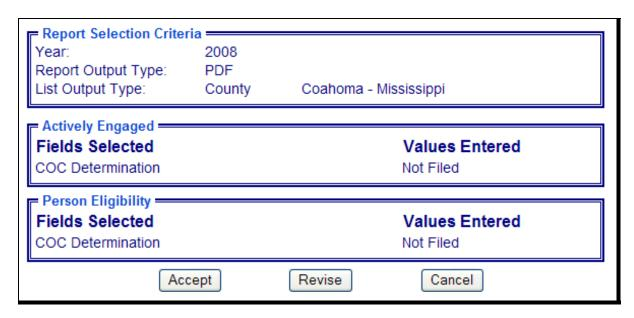
U Options

The following provides information about the options available on the County Eligibility Reports Screen.

Option	Results	
Submit	A validation screen for the County Eligibility Report Selection	
	Criteria Screen will be displayed.	
Reset	All selected items will be removed.	
Return to Reports	The Subsidiary Reports Screen will be displayed.	

V Validation Screen

--On the County Eligibility Report Selection Criteria Screen, after users CLICK "Submit",-- a Validation Screen will be displayed. The following is an example of the Validation Screen.



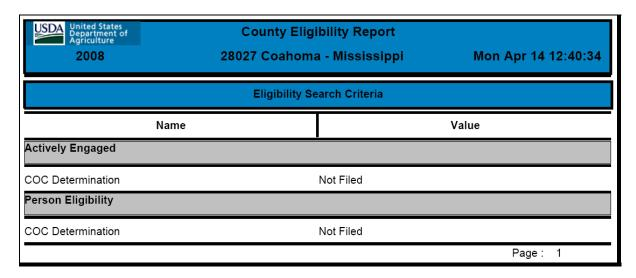
This tables provides descriptions of the fields/buttons on the Validation Screen.

Field/Button	Description	
Year	Will display the year of the eligibility report to be generated.	
Report Output Type	Will display the format of the eligibility report to be generated.	
	If "PDF" was selected, the report will be generated in an Adobe Acrobat format.	
	• If "Spreadsheet" was selected, the report will be generated in a Microsoft Excel format.	
List Output Type	Will display the county and State for which the eligibility report will be generated.	
Individual Sections for	Will display categories, fields, and values selected on the	
Categories	Eligibility Reports Screen.	
Accept	Will generated the report with the criteria listed.	
Revise	Eligibility Reports Screen will be displayed without generating	
	the report to allow the user to modify selected criteria.	
Cancel	Eligibility Reports Screen will be displayed without generating the report. All fields previously selected will be removed.	

W PDF Report Format

The following is an example of the County Eligibility Report in PDF format. The first page of the report will identify the fields requested in the eligibility search criteria. The second and succeeding pages will list the producers meeting all of the selected fields.

The following is an example of Page 1.



The following is an example of Page 2.

Tax ld/Type	Name			
1111/E	3-WAY FARMS			
1111/E	A & J FARMS			
1111/E	A & V COMPANY			
1111/E	A & W FARMS			
1111/E	A & W FARMS / A PARTNERSHIP			
1111/E	A D CARTWRIGHT JR FAMILY LIMITED PARTNERSHIP			
1111/E	A D CARTWRIGHT JR IRREVOCABLE FLP TRUST			
1111/E	A D CARTWRIGHT JR REVOCABLE TRUST			
1111/E	A F S I INC			
1111/E	A L FRANKLIN FARMS INC			
None	AARON COLVIN ESTATE			
1111/E	ABRAHAM, CHET			
1111/E	ADAMS, DEBRA			

X Spreadsheet Report Format

The following is an example of the County Eligibility Report in the "Spreadsheet" format. This format may be saved as an Excel document.

2008		Y ELIGIBILITY REPORT Co: Mon Apr 28 12:17:34 CDT 2008	
2000	20021	2011/1011 Apr 20 12:17:34 CD1 2000	
	Eligibility	y Search Criteria	
	Lingitoliit	, 500,000	20.000
Actively I	Engaged	re fine postului di la la contabalit dell'este Mest	
	COC De	termination	
		Not Filed	
Person E	ligibility		
	COC De	termination	
84/97		Not Filed	
TAX ID	TYPE	LAST NAME OR BUSINESS NAME	FIRST NAME
1111	E	3-WAY FARMS	
1111	E	A & J FARMS	
1111	E	A & V COMPANY	
1111	Ε	A & W FARMS	
1111	E	A & W FARMS / A PARTNERSHI	P
1111	E	A D CARTWRIGHT JR FAMILY LIF	MITED PARTNERSHIP
1111	E	A D CARTWRIGHT JR IRREVOCA	ABLE FLP TRUST
1111 -	E	A D CARTWRIGHT JR REVOCAB	LE TRUST
1111	E	AFSIINC	
1111	E	A L FRANKLIN FARMS INC	
None		AARON COLVIN ESTATE	
1111	S	ABRAHAM	CHET
1111	S	ADAMS	DEBRA
None		ADAMS	KATIE
1111	S	ADAMS	MYLTREE
1111	S	ADAMS	RANDY
1111	S	ADERHOLDT	HELEN
1111	S	ADERHOLDT	MARION
None		AGNEW	J
None	The Mark	AGNEW	MERLE
1111	S	AGNEW	

307-350 (Reserved)

Part 8 (Withdrawn—Amend. 18)

351 (Withdrawn-Amend. 18)

Reports, Forms, Abbreviations, and Redelegations of Authority

Reports

None.

Forms

This table lists all forms referenced in this handbook.

		Display	
Number	Title	Reference	Reference
AD-1026	Appendix to Form for AD-1026 Highly Erodible		3, 22, 23, 29,
	Land Conservation (HELC) and Wetland		351, Ex. 6
	Conservation (WC) Certification		
CCC-441	Noninsured Crop Disaster Assistance Program		33
Income	Certification of Income Eligibility		
CCC-501B	Designation of "Permitted Entities"		26
CCC-502B	Farm Operating Plan for Payment Eligibility		26, 29
	Review for a Joint Venture or General Partnership		
CCC-503A	County Committee Worksheet for "Actively		Part 5, Ex. 2
	Engaged in Farming" and "Person"		
	Determinations		
CCC-503B	County Committee Worksheet for "Actively		26
	Engaged in Farming" and "Person"		
	Determinations		
CCC-526	Payment Eligibility Average Adjusted Gross		3, Ex. 6
	Income Certification		
CCC-565	Disaster Assistance Gross Revenue Certification		34
	Statement		
CCC-770	Eligibility Checklist	3	
ELIG 2002			
CRP-817U	Certification of Compliance for CRP		29
FCI-12	Crop Insurance Application		38
FSA-570	Waiver of Eligibility for Emergency Assistance		38

Reports, Forms, Abbreviations, and Redelegations of Authority (Continued)

Abbreviations Not Listed in 1-CM

The following abbreviations are not listed in 1-CM.

Approved	7 0	D. C.
Abbreviation	Term	Reference
AGI	adjusted gross income	25, 31
AISCRG	Audits, Investigations, and State and County Review	37
	Group	
ALS	Appeals and Litigation Staff	37
CNVRT	Converted	30
CW	converted wetlands	30
FCI	federal crop insurance	2, 22, 23, Ex. 6
FRS	farm records management system	30
PCW	prior converted wetlands	30
SCIMS	Service Center Information Management System	Text
SLR	Security Liaison Representative	153
URL	Uniform Resource Locator	23

Redelegations of Authority

None

*--Combination

A <u>combination</u> is created when COC combines 2 producers for payment limitation purposes in the combined producer file. In the web-based environment, only 2 producers are allowed in any combination.

Combined Producer

<u>Combined producers</u> are individuals or entities that are determined by COC to be combined as 1 "person" for payment limitation purposes.

Combined Recording County

The <u>combined recording county</u> is, as a general rule, the county where COC approves the CCC-503A and loads the combination in the web-based combination software. The web-based combination software will set the combined recording county as the 1st county that processes a combined action for a producer. Once established, the combined recording county is responsible for all actions relating to that combination. The combined recording county may be changed according to paragraphs 179 and 180.--*

Cropland Factor

A <u>cropland factor</u> is used to determine the percentage of the farming operation on which the producer is ineligible for payment. A percentage less than 100 percent is determined when a producer:

- does **not** provide a significant contribution of active personal labor or active personal management to the entire farming operation
- is "actively engaged in farming" and eligible for payment on a portion of the land in the farming operation because of the landowner provision
- is a cash-rent tenant and is ineligible for payment for the cash-rented land.

Definitions of Terms Used in This Handbook (Continued)

*--Deleted Producer

A <u>deleted producer</u> is a producer that has been removed or deleted from System 36 entity file; therefore, is not a member of any entity.

Direct Combination

When COC combines 2 producers and a combination is created, the relationship of 1 of these producers to the other is called a <u>direct combination</u>.--*

Foreign Entity

A <u>foreign entity</u> is a corporation, trust, estate, or other similar organization, that has more than 10 percent of its beneficial interest held by individuals who are not:

- citizens of the U.S.
- lawful aliens possessing a valid Alien Registration Receipt Card.

*--Indirect Combination

An <u>indirect combination</u> is the relationship of producers A and C when COC combines producer A and producer B and then combines producer B with producer C.--*

Legacy System

The <u>legacy system</u> is a reference to the AS/400 used to administer FSA programs in County Offices.

*--Parent Combination

A parent combination is defined as 2 producers who are in a direct combination.--*

Producer

Subsidiary applications define a <u>producer</u> as any entity, joint operation, or individual that is loaded in SCIMS.

Recording County

The <u>recording county</u> is the County Office assigned the specific responsibilities for updating the subsidiary system for a FSA customer. The recording county cannot be a CMA or LSA county and the producer must be linked to the county in SCIMS.

*--Super Combination

A <u>super combination</u> is a group of producers who have been combined together and are either in a direct or indirect relationship.--*

Subsidiary Year

The subsidiary system operates on a FY basis from October 1 to September 30. The <u>subsidiary year</u> begins when the subsidiary files are created during the rollover process for the next fiscal, program, and/or crop year. Subsidiary rollover usually occurs in October in conjunction with the start of FY.

Menu and Screen Index

The following table lists the menus and screens displayed in this handbook.

Menu or Screen	Title	Reference
	Eligibility Report Validation Screen	306
	Eligibility Reports, Actively Engaged Section	306
	Eligibility Reports, AD-1026 Section	306
	Eligibility Reports, Adjusted Gross Income Section for 2008 and Prior Years	306
	Eligibility Reports, Adjusted Gross Income Section for 2009 and Future Years	306
	Eligibility Reports, Beginning Farmer or Rancher Section for 2008 and Future Years	306
	Eligibility Reports, Cash Rent Tenant Section	306
	Eligibility Reports, Conservation Compliance Section	306
	Eligibility Reports, Controlled Substance Section	306
	Eligibility Reports, Delinquent Debt Section	306
	Eligibility Reports, Federal Crop Insurance Section	306
	Eligibility Reports, Fraud - including FCIC Fraud Section	306
	Eligibility Reports, Gross Revenue for NAP Section for 2008 and Prior Years	306
	Eligibility Reports, Limited Resource Farmer or Rancher Section for 2008 and Prior Years	306
	Eligibility Reports, NAP Non Compliance Section	306
	Eligibility Reports, Permitted Entity Section for 2008 and Prior Years	306
	Eligibility Reports, Person Eligibility Section for 2008 and Prior Years	306
	Eligibility Reports, Report Selection Criteria Section	306
	Eligibility Reports, Socially Disadvantaged Farmer or Rancher for 2008 and Future Years	306
	Subsidiary	161, 162
	Subsidiary Combined Producers	162
	Subsidiary Combined Producers - Add Combination for Customer	162, 163
	Subsidiary Combined Producers - Add Combination for Customer Verification	163 Part 5
	Subsidiary Combined Producers - All Combinations for Customer	
	Subsidiary Combined Producers - Allocations - Change	178
	Subsidiary Combined Producers - Allocations - Change Completion	178
	Subsidiary Combined Producers - Allocations - Change Verification	178

Menu or		
Screen	Title	Reference
	Subsidiary Combined Producers - Allocations - Program Selection	178
	Subsidiary Combined Producers - Allocations - Year Selection	
	Subsidiary Combined Producers - Combination Details	183, 184, 186
	Subsidiary Eligibility, Actively Engaged Section for 2008 and Prior Years	26
	Subsidiary Eligibility, Actively Engaged Section for 2009 and Future Years	26
	Subsidiary Eligibility, AD-1026 Section	29
	Subsidiary Eligibility, Adjusted Gross Income Section for 2008 and Prior Years	31
	Subsidiary Eligibility, Adjusted Gross Income Section for 2009 and Future Years	31.5
	Subsidiary Eligibility, Beginning Farmer or Rancher Section	36.7
	Subsidiary Eligibility, Cash Rent Determination Section	27
	Subsidiary Eligibility, Conservation Compliance Section	30
	Subsidiary Eligibility, Delinquent Debt Section	36
	Subsidiary Eligibility, Federal Crop Insurance Section	38
	Subsidiary Eligibility, Foreign Person Section	24
	Subsidiary Eligibility, Limited Resource Farmer or Rancher Section	39.6
	Subsidiary Eligibility, Permitted Entity Section for 2008 and Prior Years	28
	Subsidiary Eligibility, Person Eligibility Section for 2008 and Prior Years	25
	Subsidiary Eligibility, Socially Disadvantaged Farmer or Rancher	36.5
	Subsidiary Combined Producers - Decombine a Producer	186
	Subsidiary Combined Producers - Decombine a Producer Verification	186
	Subsidiary Combined Producers - Select State/County	162
	Subsidiary Combined Producers - Update Recording County	180
	Subsidiary Combined Producers - Update Recording County Verification	180
	Subsidiary Print	303
	Subsidiary Print Selection	303
	Subsidiary Reports	305
	Subsidiary Web Page	23
	USDA eAuthentication Login	161
	USDA eAuthentication Warning	161

Downloading Subsidiary Eligibility Data to System 36

A Introduction

Once the web-based subsidiary application is deployed, all updates to eligibility data will be performed in the web-based environment. Data from the centralized database is downloaded to System 36 and users have the ability to view data on System 36; however, that data cannot be updated on System 36.

B Reason Data is Downloaded from the Central Database to System 36

Data must be downloaded to System 36 for use by applications that have not been reengineered to the web-based environment. This ensures that current payment processes for DCP, price support, CRP, etc. are not interrupted until those applications are reengineered to the new platform.

When applications are deployed in the web-based environment, they will be programmed to read eligibility data from the centralized database.

C What Data is Downloaded to System 36

Only the data that corresponds to the data currently on System 36 will be downloaded. New information captured in the web-based environment, such as dates producer filed applicable documentation, will not be downloaded to System 36.

Note: See subparagraphs D through P for additional information on how data is downloaded to System 36.

D Actively Engaged Download Information

Determinations for actively engaged, cash rent tenant, foreign person, and permitted entity will be consolidated into 1 determination **before** the data is downloaded to System 36. This table describes how the following Subsidiary Eligibility Screen section options are downloaded to System 36.

*--

IF the "Foreign Person" is 1 of the following	AND the "Permitted Entity" is	AND "Actively Engaged" is 1 of the following	AND the "Suspended Producer" is 1 of the following	AND the "Cash Rent Tenant" is 1 of the following	THEN the "Actively Engaged" flag will download as
• "Yes"	"Yes"	"Actively	"Not Suspended"	"Fully Meets"	"Y".
		Engaged"		"Not	"Y".
• "Not				Applicable"	
Applicable"				"Partially	"B".
				Meets"	
				"Does Not	"N".
				Meet"	
				"Awaiting	"N".
				Determination"	
		"Not Filed"		any option	"blank".
		"Awaiting		any option	"blank".
		Determination"			
		"Awaiting		any option	"blank".
		Revision"			
		"Not Actively		any option	"N".
		Engaged"			
		any option	"Suspended"	any option	"S".
	"No"	any option	"Not Suspended"	any option	"M".
		any option	"Suspended"	any option	"S".
"No"	either option	any option	"Not Suspended"	any option	"N".
			"Suspended"	any option	"S".
"Pending"	either option	any option	"Not Suspended"	any option	blank".
			"Suspended"	any option	"S".

E AGI Download Information

This table describes how Subsidiary Eligibility Screen, Adjusted Gross Income Section options are downloaded to System 36.

*--

IF the AGI "Certification/COC Determination" is	THEN the "Adjusted Gross Income" flag will download as
"Compliant – CCC-526"	"Y".
"Compliant -Agent"	
"Exempt"	
"Not Filed"	"N".
"Not Met – COC"	
"Not Met - Producer"	

-->

__*

F AD-1026 Download Information

This table describes how the Subsidiary Eligibility Screen, AD-1026 Section options are downloaded to System 36.

IF the AD-1026 "Certification" is	THEN the "AD-1026" flag will download as
"Certified"	"Y".
"Awaiting Certification"	"F".
"Not Filed"	"N".
"Good Faith Determination"	"Y".
"COC Exemption"	
"Awaiting Affiliate Certification"	"A".
"Affiliate Violation"	

G Conservation Compliance Download Information

This table describes how Subsidiary Eligibility Screen, Conservation Compliance Section options are downloaded to System 36.

IF the conservation compliance "Farm/Tract Eligibility" is	THEN the "6-CP" flag will download as
"In Compliance"	"Y".
"Partial Compliance"	"B".
"In Violation"	"N".
"No Association"	"Y".
"Past Violation"	"N".
"Reinstated"	"Y".

H Controlled Substance Download Information

This table describes how the Subsidiary Eligibility Screen, Controlled Substance Section options are downloaded to System 36.

IF the controlled substance "Notification of Determination" is	THEN the "Con Sub FSA" flag will download as
"No Violation"	"Y".
"Growing"	"N".
"Trafficking"	
"Possession"	

I Delinquent Debt Download Information

This table describes how the Subsidiary Eligibility Screen, Delinquent Debt Section options are downloaded to System 36.

	THEN the "Delinquent Debt"
IF the person "COC Determination/Certification" is	flag will download as
"No", indicating the producer does not have a delinquent	"Y".
non-tax Federal debt	
"Yes", indicating the producer has a delinquent non-tax	"N".
Federal debt	

J FCI Download Information

This table describes how the Subsidiary Eligibility Screen, Federal Crop Insurance Section options are downloaded to System 36.

IF the FCI "Certification/COC Determination" is	THEN the "FCI" flag will download as
"Requirements Met"	"I".
"Requirements Not Met"	"N".

*--K Fraud - Including FCIC Fraud Download Information

This table describes how the Subsidiary Eligibility Screen, Fraud – including FCIC Fraud Section options are downloaded to System 36.

IF the FCI "Certification/COC Determination" is	THEN the "Fraud-Including FCIC Fraud" flag will download as
"Compliant"	"Y".
"Not Compliant"	"N".

L Gross Revenue for Disaster Download Information (2004 and Prior Years)--*

This table describes how the Subsidiary Eligibility Screen, Gross Revenue for Disaster Section options are downloaded to System 36.

IF the gross revenue for disaster "Certification/COC	THEN the "Disaster Gross
Determination" is	Income" flag will download as
"Certified"	"Y".
"Not Filed"	"N".
"Not Compliant – COC"	
"Not Compliant - Producer"	

M Gross Revenue for NAP Download Information * * *

This table describes how the Subsidiary Eligibility Screen, Gross Revenue for NAP Section options are downloaded to System 36.

IF the gross revenue for NAP "Certification/COC Determination" is	THEN the "NAP Gross Income" flag will download as
"Certified"	"Y".
"Not Filed"	"N".
"Not Compliant – COC"	
"Not Compliant - Producer"	

N NAP Non-Compliance Download Information

This table describes how the Subsidiary Eligibility Screen, NAP Non Compliance Section options are downloaded to System 36.

IF the NAP non-compliance "COC	THEN the "NAP Non-Compliance"
Determination" is	flag will download as
"Compliant"	"Y".
"Not Compliant - COC"	"N".

O Person Download Information * * *

This table describes how the Subsidiary Eligibility Screen, Person Section options are downloaded to System 36.

IF the person "COC Determination" is	THEN the "Person" flag will download as
"COC Determination Completed"	"Y".
"Not Filed"	"blank".
"Awaiting Determination"	"P".
"Awaiting Revision"	

P PCW

This table describes how of the Subsidiary Eligibility Screen, Planted Converted Wetland Section options are downloaded to System 36.

IF the "Planted Converted Wetland" is	THEN the "PCW" flag will be downloaded as
"Complaint"	"Y".
"Planted Wetland"	"N".
"Good Faith"	"G".
"No Association"	"blank".

Q Socially Disadvantaged Farmer or Rancher * * *

This table describes how the Subsidiary Eligibility Screen, Socially Disadvantaged Farmer or Rancher Section options are downloaded to System 36.

IF "Socially Disadvantaged Farmer or Rancher	THEN the "SDA - 2003 Act - Includes
- Includes Racial, Ethnic and Gender" is	Gender" flag will be downloaded as
"Yes"	"Y".
"No"	"N".

IF "Socially Disadvantaged Farmer or	
Rancher - Includes Racial and Ethnic but	THEN the "SDA - 1990 Act - No Gender
NOT Gender" is	Included" flag will be downloaded as
"Yes"	"Y".
"No"	"N".

R Beginning Farmer or Rancher * * *

This table describes how the Subsidiary Eligibility Screen, Beginning Farmer or Rancher Section options are downloaded to System 36.

IF the "Beginning Farmer or Rancher" is	THEN the "Beginning Farmer/Rancher" flag will be downloaded as
"Yes"	"Y".
"No"	"N".

S Limited Resource Farmer or Rancher * * *

This table describes how the Subsidiary Eligibility Screen, Limited Resource Farmer or Rancher Section options are downloaded to System 36.

IF the "Limited Resource Farmer or Rancher" is	THEN the "Limited Resource Farmer/Rancher" flag will be downloaded as
"Yes"	"Y".
"No"	"N".